State of Missouri Department of Public Safety Office of the Director Criminal Justice/Law Enforcement Unit



Edward Byrne Memorial Justice Assistance Grant (JAG) and Recovery-JAG Programs

FY12 State Annual Report

FOREWORD

On behalf of the State of Missouri and the Missouri Department of Public Safety, Office of the Director, it is my pleasure to present the FY12 Edward Byrne Memorial Justice Assistance Grant (JAG) and Recovery-JAG Program Annual Report. Since 1987, the Byrne/JAG Program has been an essential resource in our continuing effort to meet the public safety needs of our state criminal justice community. The Missouri Department of Public Safety remains committed to assisting criminal justice agencies in making Missouri a safer place. The JAG and Recovery-JAG Programs make it possible for Missouri to aggressively address the many public safety issues associated with illicit drugs and violent crime.

The FY12 JAG and Recovery-JAG Program Annual Report is a comprehensive evaluation of state- and local-level projects that have received financial assistance through the JAG and/or Recovery-JAG Program. During this reporting period of July 1, 2011 through June 30, 2012, the Missouri Department of Public Safety - Criminal Justice/Law Enforcement Program provided grant awards to the following: 35 projects under the 2011 JAG Solicitation, 104 projects under the 2012 LLEBG Solicitation, 27 projects under the 2011 Recovery-JAG Solicitation, and 14 projects under the Recovery-MJCCG/JAG Solicitation.

Financial assistance was provided to projects supporting Law Enforcement, Prosecution and Court, Prevention and Education, Drug Treatment and Planning, Evaluation, and Technology Improvement. By supporting the award of the JAG and Recovery-JAG Program money for projects within these purpose areas, we best serve the citizens of Missouri.

The Missouri Department of Public Safety remains committed to our vision, "By embracing the challenges of the future, the Department of Public Safety and the law enforcement community working together will provide the protection and service to create a quality of life in which all people feel safe and secure." The JAG and Recovery-JAG Programs help us realize this vision.

Jerry Lee, Director Missouri Department of Public Safety

Missouri Department of Public Safety

Criminal Justice/Law Enforcement Program

FY12 State Annual Report July 1, 2011 – June 30, 2012

Foreword		2
Acknowledgements		4
Executive Summary		5
Section I - Introduction		
Program Overview		6
FY12 Summary		6
FY12 Coordinating Program		9
FY13 Summary		10
Section II - FY13 Summary of Programs, Performanc Evaluation Methods and Evaluation Results	e Measures,	
Purpose Area: Law Enforcement		12
Purpose Area: Prosecution and Court		19
Purpose Area: Prevention and Education		22
Purpose Area: Planning, Evaluation, and Techno	ology	25
Section III - FY12 Evaluation and Activities		
Law Enforcement Programs		31
Prosecution and Court Programs	••••••	42
Prevention and Education Programs		43
Corrections and Community Corrections Progra	m	44
Drug Treatment Programs		45
Planning, Evaluation, and Technology Improver		46
Crime Victim and Witness Programs		48
Crime Laboratory Projects		49
Section IV - Supplemental Information and Documen	tation	
Attachment A: Multi-Jurisdictional Drug Task l	Forces	
FY12 Summary Report		53
Attachment B: Crime Laboratories - MCLUP Pr FY12 Summary Report		168
Attachment C: Multi-Jurisdictional Cyber Crim		100
FY12 Summary Report		190

Acknowledgements

Governor Jeremiah W. (Jay) Nixon

Director Jerry Lee Missouri Department of Public Safety, Office of the Director

Deputy Director Andrea Spillars Missouri Department of Public Safety, Office of the Director

Eric E. Shepherd, Program Manager Missouri Department of Public Safety, Office of the Director, Criminal Justice/Law Enforcement

> Criminal Justice/Law Enforcement Program Staff Lisa Geiser, Program Specialist-DoD Heather Haslag, Program Specialist Sarah Verhoff, Program Representative Nancy Capps, Program Representative Joan Dudenhoeffer, Part-Time Clerical Support Jason Miller, Part-Time Aid-DoD Debbie Sparks, Part-Time Clerk - DoD

Missouri State Highway Patrol, Statistical Analysis Center Staff Ron Beck Chelse Dowell

The Missouri Department of Public Safety wishes to extend its appreciation to the Criminal Justice Agencies that provided the information included in this report.

Grant #2010-DJ-BX-0066 awarded by the Bureau of Justice Assistance, Office of Justice Programs, United States Department of Justice provided funding for this report.

> Researched and prepared by: The Criminal Justice/Law Enforcement Program staff and members of the Statistical Analysis Center - Missouri State Highway Patrol

> > November 2012

Executive Summary

In 1987, the Missouri Department of Public Safety initiated an administrative section within the Office of the Director, whose primary responsibility was to oversee and coordinate the dissemination of federal funding awards made to Missouri. This administrative section was implemented and titled as the Narcotics Assistance Control Program (NCAP) in response to the establishment of the federal Edward Byrne Memorial Formula Grant (Byrne) and Local Law Enforcement Assistance Grant (LLEBG) Programs authorized by Title I of the Omnibus Crime Control and Safe Streets Act of 1968, 42 U.S.C. 3711 et seq. Additionally, the furtherance of the overall mission of the Missouri Department of Public Safety, as defined in Chapter 650 of the Missouri Revised Statutes, became and continues to be the directive for the Criminal Justice/Law Enforcement Program. That mission is to provide a safe and secure environment for all individuals, through efficient and effective law enforcement.

Since the initial implementation, the NCAP has been renamed the Criminal Justice/Law Enforcement (CJ/LE) Program and the Byrne and LLEBG Programs have been consolidated into one program titled the Edward Byrne Memorial Justice Assistance Grant (JAG) Program.

Throughout the years, the Missouri Department of Public Safety (DPS), through the CJ/LE Program, has been involved in an on-going effort to identify the criminal justice needs of state and local units of government. As a result of this process, the CJ/LE Program has provided the financial and technical assistance required to initiate state and local level responses to crime and drug related issues. This response, which parallels the established objectives of the JAG Program as outlined by the U.S. Department of Justice, Office of Justice Programs, Bureau of Justice Assistance, is the foundation for project initiatives within Missouri. It remains the priority of the CJ/LE Program to identify state and local initiatives which assist the state of Missouri in the enforcement of drug control or controlled substance laws, initiatives which emphasize the prevention and control of violent crime and serious offenders, and initiatives which improve the effectiveness of the state and local criminal justice system.

In compliance with section 522(a) of the Omnibus Crime Control and Safe Streets Act, the FY12 State Annual Report (SAR), will outline the impact of JAG and Recovery-JAG Program funding on the criminal justice system within the jurisdictions of state and local government. During the reporting period covered in this annual report, July 1, 2011 through June 30, 2012, the Criminal Justice/Law Enforcement Program provided funding assistance in five (5) authorized purpose areas. The total monetary award for this reporting period was \$18,065,582.20 for which the CJ/LE Program was able to provide financial assistance to 186 state and local level projects.

For FY13, the level of JAG and Recovery-JAG funding awarded, as of the date of this report, by the CJ/LE Program is providing financial assistance in the amount of \$6,608,586.35 to 74 state and local level projects.

The DPS - CJ/LE Program continues to be an essential component of the statewide effort to address violent crime and drugs. Through the JAG and Recovery-JAG Programs, Missouri has the financial capability to maintain essential projects that provide needed services for the criminal justice community. In addition to the initiatives previously described, the CJ/LE Program places an equally high priority on the development and continuation of projects and partnerships that enhance a state or local unit of government's ability to implement aggressive responses to the public safety needs of their respective service areas. The CJ/LE Program strives to implement progressive demand reduction, community, multi-jurisdictional, judicial, correctional, analytical and informational-based response strategies to the public safety threats of crime and drugs.

I. INTRODUCTION

PROGRAM OVERVIEW

The Missouri Department of Public Safety, Office of the Director, Criminal Justice/Law Enforcement Program manages the distribution of federal funds provided to the State by the U.S. Department of Justice (DOJ), Office of Justice Programs (OJP), Bureau of Justice Assistance (BJA), Edward Byrne Memorial Justice Assistance Grant (JAG) Program. The unit responsible for the management of these funds is the Criminal Justice/Law Enforcement (CJ/LE) Program. Since 1987, the JAG Program (formerly known as the Edward Byrne Memorial Formula Grant and Local Law Enforcement Block Grant Programs) provided criminal justice agencies with financial resources to confront drugs and violence. The Missouri Department of Public Safety, Office of the Director is committed to assisting state and local efforts to make Missouri a safer place. Dealing with illicit drugs and violent crime head-on is critical to this effort and Federal grant monies make this possible.

The Missouri Department of Public Safety has undertaken a comprehensive approach to utilizing the JAG and Recovery-JAG dollars. Enforcement/interdiction, prevention/education, treatment, criminal litigation, improving criminal history records, and improving statewide illicit drug and violent crime data are the focus areas for the 2012/2013 funding year. By addressing these issues, we believe we can receive the most benefit for the citizens of Missouri.

Since the beginning of Byrne/JAG funding in 1987, the Missouri Department of Public Safety (DPS), CJ/LE Program, has developed a comprehensive strategic approach to the drug and violent crime problems facing Missouri. The current strategy has been designed as a strategic "road map" for the years of 2011 through 2012. The strategy developed by the DPS – CJ/LE Program, in conjunction with the Statistical Analysis Center (SAC) of the Missouri State Highway Patrol, will provide the State of Missouri with a directional foundation for the next century.

The State of Missouri has, and will continue to build on past years' successes by supporting effective projects, which are committed to the overall objective of a safer Missouri. DPS will continue to evaluate the effectiveness of each state and local project receiving federal money, to ensure that the goals and objectives of each project are addressing the needs of Missouri citizens.

FY12 SUMMARY

Implementation of the 2011 / 2012 JAG funding year began with the review of project applications on March 23-24, 2011 by a grant review committee consisting of the DPS - CJ/LE Program staff and individuals from the criminal justice and private sector. Sixty-one (61) requests for funding were reviewed within the approved project categories as described below. The grant evaluation process was competitive in nature, and only those grant applications determined to coordinate with the goals and objectives of the statewide strategy were considered for funding. Thirty-five (35) grant awards were made to state and local recipients in the amount of \$6,141,304.75.

Thirty (30) requests for funding were received through the Recovery-JAG Program. Thirty (30) grant awards were made to local recipients in the amount of \$1,340,225.05.

Three (3) requests for funding were received through the State Recovery-JAG program. The three (3) grant awards were made to state recipients in the amount of \$8,310,752.39.

In addition, the DPS – CJ/LE Program continued funding through a program titled the Multi-Jurisdictional Cyber Crime Grant (MJCCG) created as a result of the availability of Recovery-JAG funds. A total of 16 requests for funding were received and a review committee consisting of DPS – CJ/LE Program staff and individuals from the criminal justice and private sector met on June 7, 2011. Fourteen (14) grant awards were made to state and local recipients in the amount of \$1,514,054.88.

Finally, 183 requests for funding were received through the Local Law Enforcement Block Grant (LLEBG) Program, which is money set aside from the less than \$10,000 portion of the JAG Program. A review committee consisting of DPS – CJ/LE Program staff and individuals from the criminal justice sector met on October 20-21, 2011 and awarded 104 projects for state and local recipients in the amount of \$759,245.13.

The FY12 program planning approach of the DPS – CJ/LE Program used statistical information obtained from various reporting entities throughout the State. This information not only aided in the identification of drug and crime related trends,

but also assisted in the evaluation of projects supported by the DPS – CJ/LE Program. Quarterly reports required of Multi-Jurisdictional Drug Task Forces collected valuable information on their activities and workload as well as information on drug prevalence, enforcement, and distribution of drug industries in the state. Programs funded under other purpose areas provided information in semi-annual and annual progress reports that described their activities and successes. Detailed reports of success are provided in Section III of this report.

Following is a brief summary on each category funded through the DPS - CJ/LE Program during the 2011/2012 funding cycle.

Law Enforcement Programs

Funding for Law Enforcement projects was the largest funding category for the DPS – CJ/LE Program during funding year 2011/2012.

Under the 2011 JAG funding opportunity, the CJ/LE Program awarded \$5,517,789.80 to twenty-seven (27) multi-jurisdictional drug task forces \$18,750 to one (1) equipment project, and \$247,910.13 to one (1) multi-agency law enforcement group, for a total of \$5,784,449.93. Of the 114 counties in the state of Missouri, 99 counties were active participants/members of these multi-jurisdictional enforcement efforts.

Under the 2011 Recovery-JAG funding opportunity, the CJ/LE Program awarded \$1,315,709.27 to twenty-seven (27) multijurisdictional drug task forces as a supplement to their JAG award and \$24,515.78 to three (3) equipment projects, for a total of \$1,340,225.05.

Under the 2011 State Recovery-JAG funding opportunity, the CJ/LE Program awarded \$2,297,861.59 to one (1) equipment project and \$1,845,862.12 to one (1) law enforcement group, for a total of \$4,143,723.71.

Federal funding was awarded for the above-mentioned projects as multi-jurisdictional, multi-agency counter-drug enforcement efforts. During 2011/2012, the illicit drug methamphetamine continued to be a priority for an aggressive law enforcement strategy, designed to slow or halt the spread of this drug. As the scope of the methamphetamine problem extends beyond the capabilities of a single entity, many partnerships have been forged in response to this threat to public safety, public health and the sovereignty of our State's environment. The DPS – CJ/LE Program has placed great emphasis on the establishment of a comprehensive Memorandum of Understanding/Agreement between all partners of the multi-jurisdictional enforcement group so that a more comprehensive understanding of responsibilities and expectations exist. Through local, state and federal collaborations and a continued aggressive response, we anticipate the rise in methamphetamine related activity to peak and eventually decline.

During the past three fiscal years, the following statistics were collected for the Multi-Jurisdictional Drug Task Forces funded by the DPS – CJ/LE Program in the State of Missouri. The following statistics are an example of the data collected through the Quarterly Progress Reports. More detailed information can be reviewed in Section III and IV of this report.

	<u>FY 2010</u>	FY 2011	FY 2012
Arrested with one or more drug charges	5,556	7,141	7,792
Arrested with no drug charges	1,248	1,936	1,827
Total drug arrests	6,804	9,077	9,619
Search warrants served	1,208	1,134	1,188
Consent searches performed	3,776	2,903	3,480
Methamphetamine labs seized/destroyed:	1,449	1,593	1,709
New drug distribution Organizations identified:	112	-	-
Number of drug trafficking disputed/dismantle:	-	32	55
OUNCES OF DRUGS SEIZED	FY 2010	FY 2011	FY 2012
Marijuana	177,414	232,006	190,604
Methamphetamine	1,895	2,089	37,294
Cocaine	3,235	4,318	4,566
Crack	192	121	54
Heroin	67	467	255
LSD	63	0.85	27
PCP	569	3	494
Ecstasy	3	7	18
Pseudoephedrine	519	1,955	49
Anhydrous Ammonia (gallons)	13,904	0	5,648
Other Drugs	501	779	6,614

Total value of all drugs seized:	\$38,039,219	\$41,450,744	\$54,643,359	
<u>Doses of Drugs Seized</u> Ecstasy: Pseudoephedrine / Ephedrine:	14,305 14,322	1,670 4,744	2,461 4,474	
<u>Gallons of Drug Precursors Seized</u> Anhydrous Ammonia:	293	298	15	
<u>Top Five Drug Arrest Charge Codes</u> :	FY10 Poss/Marijuana Poss/Methamphetamine Sale/Methamphetamine Sale/Marijuana Poss/Other	Sale/Methampho Poss/Ma Poss/Methampho Sale/Ma Poss/Paraph	arijuana F etamine Poss/Met arijuana Poss	<u>FY12</u> hamphetamine Poss/Marijuana hamphetamine s/Paraphernalia /Marijuana

*The above statistical data is obtained from the Quarterly Reports submitted by the multi-jurisdictional enforcement groups receiving JAG (and Recovery-JAG) Program funding between July 1, 2011 and June 30, 2012.

Under the 2011 MJCCG funding opportunity, the CJ/LE Program awarded \$1,514,054.88 to 14 multi-jurisdictional cyber task forces. The MJCCG Program continues funding to a previously funded state program. In December 2006, the State of Missouri appropriated state monies for the purpose of establishing the Internet Cyber Crime Grant (ICCG) program, which allowed for the funding of salaries of detectives and forensic personnel and training for those individuals whom worked directly with internet crimes relating to child pornography, enticement, solicitation, and other sex-related offenses. State funding was re-appropriated in FY09 but was not re-appropriated for FY10, FY11 or FY12. Therefore, in FY12, the State of Missouri, Department of Public Safety, allocated monies from the Recovery-JAG Program in order to retain the previously funded positions and to continue the enforcement and public training provided by the cyber crime units within the state. Of the 114 counties in the state of Missouri, 102 counties were active participants/members of these multi-jurisdictional enforcement efforts during the 2011 funding opportunity.

Under the 2012 LLEBG funding opportunity, the CJ/LE Program awarded \$759,245.13 to 104 law enforcement agencies. The LLEBG Program is a vital funding mechanism for law enforcement. Short-term contracts are awarded from the less than \$10,000 portion of the JAG Program for purchase of basic law enforcement and officer safety equipment that will enable Missouri law enforcement to meet their local needs. Such items include, but are not limited to light bars, sirens, mobile and portable radios, flashlights, handcuffs, protective clothing, ballistic vests, car cages, in-car cameras, locks, and trauma kits.

Prosecution and Court Programs

Under the 2011 JAG funding opportunity, the CJ/LE Program awarded one (1) project for an award of \$33,168.21. These programs are designed to improve the criminal justice system's response to domestic and family violence, including spouse abuse and child abuse.

Prevention and Education Programs

Under the 2011 JAG funding opportunity, the CJ/LE Program awarded two (2) projects for an award of \$205,705.16. This program is designed to provide DARE instruction and SRO presence in schools as well as to provide the proper supplies and reference materials to law enforcement officers and emergency personnel to help safely respond to clandestine methamphetamine lab incidents and not harm the environment.

Corrections and Community Corrections Programs

No funding assistance was provided to this purpose area during the 2011/2012 funding cycle. Corrections Programs aim to supervise offenders and prepare them for return to their communities. Correctional agencies give inmates opportunities to develop life and work skills that will help their return be successful and are using treatment, work, education, and mental health programs to build these skills. Community-based-corrections are a criminal corrections option that provides an offender with sanctions, supervision, and treatment in a community setting instead of in prison.

Drug Treatment Programs

Under the 2011 JAG funding opportunity, the CJ/LE program awarded one (1) project for na award of 26,331.35. Drug-treatment-programs identify and meet the treatment needs of adult and juvenile drug dependent and alcohol-dependent

offenders. Such programs can include behavioral therapy (such as counseling, cognitive therapy, or psychotherapy), medications, or a combination of both and are intended to provide intensive assistance to those individuals that are battling a substance abuse addiction.

Planning, Evaluation, and Technology Improvement Programs

Under the 2011 JAG funding opportunity, the CJ/LE Program awarded two (2) projects for an award of \$\$91,650.10. This program enhances the State's ability to collect accurate criminal history record information, in a timely manner, and provide the appropriate storage mechanism within the Missouri Criminal Records Repository. The project will continue to enhance the State's ability to collect accurate criminal history record information, in a timely manner. This goal remains a top priority for the State of Missouri and this approved purpose area provides the financial mechanism that enables the State to collect the required criminal records data from all criminal justice entities and provide the appropriate storage mechanism within the Missouri Criminal justice agencies are assisted with automated criminal justice reporting to the state central repository to ensure reports are timely, accurate and complete.

Under the 2011 State Recovery-JAG funding opportunity, the CJ/LE Program awarded one (1) project for an award of \$4,167,028.68. This approved purpose area will provide financial assistance to one (1) project. This project will assist in improving institutional security by ensuring compliance with FCC narrowband regulations, eliminating dead spots within correctional facilities, and promoting radio interoperability with outside law enforcement agencies.

Crime Victim and Witness Programs

No funding assistance was provided to this purpose area during the 2011/2012 funding cycle. Crime victim and victimwitness-programs are designed to provide victims, witnesses to crimes, and jurors with services while involved in the criminal justice system. As a victim, such programs are geared to help deal with feelings of confusion, frustration, fear, and anger and explain your rights as a victim or witness. Other activities include advocacy for victims who encounter difficulty accessing services or who believe their statutory or constitutional rights have been denied and notification and assistance to victims whose offender has the potential for parole.

FY12 COORDINATING PROGRAM SUMMARY

Department of Defense (DOD) 1033 Excess Property Program

During July 1, 2011 and June 30, 2012, there continued to be an increase in the number of agencies that have registered to participate in the DOD 1033 Excess Property Program (Program). The Missouri Department of Public Safety (DPS) continues to see an increase in the number of agencies that are processing requests compared to FY10. With the ever-increasing budget restraints and manpower shortages, the number of agencies utilizing the electronic screening process over the internet-based website for the Defense Logistics Agency's (DLA) Disposition Services Agency (DSA) is increasing as well. The cost of shipping equipment directly to their agency is by far cheaper than the agency traveling to the Disposition Services Location (DSL) to pick the item(s) up. This in turn increases the total dollar amount of property the agencies are receiving each fiscal year.

As an approved Transitional Distribution Center (Center), DPS staff continued to screen and tag mostly IT equipment, such as desktop and laptop computers. Staff can bring these items back to the Center and refurbish them prior to issuing them out to the requesting local agencies. This IT equipment is assisting law enforcement agencies in capturing crime statistics data and managing records as well as inter-agency networking via the Internet.

Types of property these local agencies are tagging include, but are not limited to: watercraft, for the agencies located along one of the many rivers or lakes in the State of Missouri; generators, to assist during power losses due to storms; off-road 4x4 vehicles, to assist with drug eradication; and specialty gear that tactical teams are using for high risk entry, such as night vision goggles, spotting scopes, red dot rifle scopes, and load-bearing tactical vests. DPS staff has seen a significant increase in the number of agencies requesting weapons for high-risk search warrant entry and active shooter incident response along with an increase in requests for the off road HMMWV (Hummer) during FY12.

FY13 SUMMARY

Implementation of the 2012/2013 funding year began with the review of JAG grant applications on May 7, 2012 by a review committee consisting of the DPS - CJ/LE Program staff and individuals from the criminal justice and private sector. Forty-seven (47) requests for funding were reviewed within the approved project categories as described below. The grant evaluation process was competitive in nature, and only those grant applications determined to coordinate with the goals and objectives of the statewide strategy were considered for funding. Thirty-two (32) grant awards were made to state and local recipients in the amount of \$4,383,294.04.

Twenty-nine (29) requests for funding were received through the Recovery-JAG Program and twenty-seven (27) grant awards were made to local recipients in the amount of \$1,225,479.14.

In addition, the DPS – CJ/LE Program continued funding through a program titled the Multi-Jurisdictional Cyber Crime Grant (MJCCG) created as a result of the availability of Recovery-JAG funds. A total of fifteen (15) requests for funding were received and a review committee consisting of DPS – CJ/LE Program staff and individuals from the criminal justice and private sector met on May 9, 2012. Fifteen (15) grant awards were made to state and local recipients in the amount of \$999,813.17.

Finally, 208 requests for funding were received through the Local Law Enforcement Block Grant (LLEBG) Program, which is money set aside from the less than \$10,000 portion of the JAG Program. A review committee consisting of DPS – CJ/LE Program staff and individuals from the criminal justice sector will met on October 24-25, 2012. Grant awards met were made to 106 local recipients in the amount of \$653,238.12.

Following is a brief summary on each category funded through the DPS – CJ/LE Program during the 2012/2013 funding cycle. Evaluation plans for these programs are provided in Section III of this report.

Law Enforcement Programs

Funding for Law Enforcement projects was once again the largest funding category for the DPS – CJ/LE Program during funding year 2012/2013.

Under the 2012 JAG funding opportunity, the CJ/LE Program awarded \$3,943,503.06 to twenty-seven (27) multi-jurisdictional drug task forces, \$161,694.35 to one (1) multi-agency law enforcement group, for a total of \$4,105,197.41. Of the 114 counties in the state of Missouri, 98 counties were active participants/members of these multi-jurisdictional enforcement efforts.

Under the 2012 Recovery-JAG funding opportunity, the CJ/LE Program awarded \$1,225,479.14 to twenty-seven (27) multijurisdictional drug task forces as a supplement to their JAG award.

Under the 2012 MJCCG funding opportunity, the CJ/LE Program awarded \$999,813.17 to 15 multi-jurisdictional cyber task forces. The MJCCG Program continues funding to a previously funded state program. In December 2006, the State of Missouri appropriated state monies for the purpose of establishing the Internet Cyber Crime Grant (ICCG) program, which allowed for the funding of salaries of detectives and forensic personnel and training for those individuals whom worked directly with internet crimes relating to child pornography, enticement, solicitation, and other sex-related offenses. State funding was re-appropriated in FY09 but was not re-appropriated for FY10, FY11, FY12 or FY13. Therefore, in FY13, the State of Missouri, Department of Public Safety, once again allocated monies from the Recovery-JAG Program in order to retain the previously funded positions and to continue the enforcement and public training provided by the cyber crime units within the state. Of the 114 counties in the state of Missouri, 102 counties were active participants/members of these multi-jurisdictional enforcement efforts during the 2012 funding opportunity.

Under the 2012 LLEBG funding opportunity, the CJ/LE Program has tentatively awarded \$653,238.12 to 106 local law enforcement agencies. The LLEBG Program is a vital funding mechanism for law enforcement. Short-term contracts are awarded from the less than \$10,000 portion of the JAG Program for purchase of basic law enforcement and officer safety equipment that will enable Missouri law enforcement to meet their local needs. Such items include, but are not limited to light bars, sirens, mobile and portable radios, flashlights, handcuffs, protective clothing, ballistic vests, car cages, in-car cameras, locks, and trauma kits.

Prosecution and Court Programs

Under the 2012 JAG funding opportunity, the CJ/LE Program awarded \$29,850.92. This approved purpose area will provide financial assistance to one (1) project to implement and enhance the response of criminal justice agencies to criminal activity. Training of law enforcement, prosecution, judicial, and medical staff may also be provided on proper handling/processing of these cases as well as establishment of communication lines between involved criminal justice agencies leads to effective resolution of this problem.

Prevention and Education Programs

Under the 2012 JAG funding opportunity, the CJ/LE Program awarded \$155,902.68. This approved purpose area will provide financial assistance to one (1) project. The project will continue to provide the proper supplies and reference material to Missouri law enforcement, fire service and other emergency response officials to help them safely respond to methamphetamine laboratory incidents and perform their jobs with reduced risk of injury to themselves, the public, and the environment.

Corrections and Community Corrections Programs

No funding assistance provided to this approved purpose area during the 2012/2013 funding cycle.

Drug Treatment Programs

Under the 2012 JAG funding opportunity, the CJ/LE Program awarded \$23,698.14. This approved purpose area will provide financial assistance to one (1) project. Drug-treatment-programs identify and meet the treatment needs of adult and juvenile drug dependent and alcohol-dependent offenders. Such programs can include behavioral therapy (such as counseling, cognitive therapy, or psychotherapy), medications, or a combination of both and are intended to provide intensive assistance to those individuals that are battling a substance abuse addiction.

Panning, Evaluation, and Technology Improvement Programs

Under the 2012 JAG funding opportunity, the CJ/LE Program awarded \$68,644.89. This approved purpose area will provide financial assistance to one (1) project. The project will continue to enhance the State's ability to collect accurate criminal history record information, in a timely manner. This goal remains a top priority for the State of Missouri and this approved purpose area provides the financial mechanism that enables the State to collect the required criminal records data from all criminal justice entities and provide the appropriate storage mechanism within the Missouri Criminal Records Repository. In addition, local criminal justice agencies are assisted with automated criminal justice reporting to the state central repository to ensure reports are timely, accurate and complete.

II. FY12 SUMMARY OF PROGRAMS, PERFORMANCE MEASURES, EVALUATION METHODS, AND EVALUATION RESULTS

State Fiscal	Awarded to	Expended by	Admin Expended
Year	Sub-Recipients	Sub-Recipients	by SAA
2011-2012	\$18,065,582.20	\$16,068,865.88	\$564,625.25

PURPOSE AREA: LAW ENFORCEMENT Number of Sub-grants: 183 Federal Funds Awarded: \$12,027,643.82 Federal Funds Expended: \$11,942,739.28

PROBLEM STATEMENT

Illicit drugs cause major problems for law enforcement agencies in the State of Missouri. The use, sale, distribution, and transportation of illegal narcotics must be addressed.

A significant amount of crime both in the State of Missouri, and nation as a whole can largely be attributed to drug violations. Drug violations can act as a springboard to other crimes such as homicides, robberies, assaults, larcenies, burglaries, vandalism, and violence in public housing, and help to create a fear of crime in neighborhoods.

Because of the sparse population in the rural areas of the State, drug traffickers for clandestine laboratories, where amphetamine/methamphetamine is manufactured, often use these areas. Many of the rural areas are protected by local law enforcement agencies that have limited resources and are unable to provide 24 hour staffing to protect its citizens, much less operate specialized drug units without financial assistance. The hazardous material generated by the manufacture of methamphetamine and left behind by clandestine laboratory operators compounds this problem.

In addition, use of the Internet has become widespread in the United States and is accepted by many juveniles as a way to communicate with their peers by posting personal websites or joining social networks. Unfortunately the anonymity of the Internet can lead to misuse by sex offenders and sexual predators and cyber bullies. In a Youth Internet Safety Survey conducted by the Crimes Against Children Research Center in 1999, one in five U.S. teenagers who regularly log on to the Internet say they have received an unwanted sexual solicitation such as sexual talk or release of personal sexual information, and 1 in 25 youth were solicited to make offline contact. Of those solicited for offline contact, four percent of youth in the CCRC survey were solicited to meet via telephone, mail, or in person. Of the surveyed children, 77% of the targets for online predators were age 14 or older and another 22% were aged 10 to 13.

Another common misuse of the Internet is consumer fraud or other white collar crimes. According to the Bureau of Justice Assistance, in 2011 the Internet Crime Complaint Center (IC3) received 314,246 complaint submissions. This is a 3.4% increase when compared to 2010. These complaints represent a loss of \$485.3 million to Internet fraud, or median dollar loss of \$636.00 per complaint. The IC3 received 71 complaints from Missouri in 2011.

PROGRAM DESCRIPTION

The overall drug and crime problem reveals an increasingly adverse effect upon our community and society in general. The Multi-Jurisdictional Task Force Program is a significant tool in combating the plague of drug and cyber crime activity that is present in our society. Agencies join together and combine resources in a team approach to provide enforcement in their target areas. As a result of the Multi-Jurisdictional Task Force programs, communications are improved between law enforcement agencies. These lines of communication are essential in sharing information and thereby coordinating a combined effort to combat the drug and crime problem, as well as addressing the hazards associated with the residual effects of methamphetamine manufacturing.

Through in service training, cyber crime task force personnel will keep current on evolving trends in Internet solicitations and learn new techniques and best practices utilized in sting operations aimed at identifying and apprehending online sexual predators. Awareness of cyber crimes will be increased through computer crime prevention programs and presentations given to local businesses, schools, law enforcement agencies, as well as to the general public. The quality and quantity of collected evidence for prosecution of Internet sexual predators will be enhanced by increasing the number forensic laboratory and cell phone examinations conducted by cyber crime task forces.

GOALS, OBJECTIVES, ACTIVITIES & PERFORMANCE MEASURES (PM)

Goal 1: To organize a Multi-Jurisdictional Task Force.

Objective 1: Agencies participating in a Multi-Jurisdictional Task Force Program funded under the JAG (or Recovery-JAG) Program must be involved early in planning for the implementation of this program. Program needs, as well as problems that may be encountered should be discussed.

PM: 1 - Cooperation of participating agencies is critical for an effective Multi-Jurisdictional Program. An agreement must be developed and signed by the department heads of the participating agencies pledging cooperative support.

Objective 2: Identify and arrest for successful prosecution individuals or groups involved in illicit drug trafficking.

- PM: 1 Gather intelligence / information
 - 2 Cultivate informants
 - 3 Identify previously unknown drug organizations and develop investigations on those groups
 - 4 Gather evidence for arrest and prosecution
 - 5 Seize illegal assets derived from drug related investigations

Objective 3: Develop a cost-effective system for the safe disposal of hazardous materials generated as by-products of clandestine drug laboratories.

PM: 1 - Develop a cross-discipline communication and cooperation model (task force, fire, EMS, environmental agencies, etc.)
 2 - Train task force members in the proper collection and disposal methods associated with clandestine laboratories

Goal 2: Improve the response of Missouri law enforcement to Internet cyber crimes involving sexual solicitation of children.

Objective 1:	Develop comprehensive law enforcement service training programs to expand knowledge of Internet crimes and best practices and techniques to enforce cyber crime laws.
PM:	 Representatives from cyber crime task forces will develop training plans and share techniques and practices with other task forces. Training plans and curriculums of developed training programs. Number of sites where training and assistance is provided.
Objective 2:	Provide training to law enforcement personnel in recognizing child victimizations of Internet crime and procedures for effective reporting and processing these crimes.
PM:	1 - Attendance of law enforcement personnel at training.
Objective 3:	Increase and improve use of law enforcement tools for effectively respond to cyber crimes involving children and enhance prosecution of offenders of these crimes.
PM:	 Number of forensic and cell phone examinations requested and conducted for child cyber crime cases. Number of warrants requested, authorized, served, arrests, and warrant seizures by law enforcement cyber crime task forces.

3 - Number of received tips and knock & talks resulting in cyber crime investigations.

Goal 3: Improve public awareness of Internet cyber crimes involving sexual solicitation of children.

- **Objective 1:** Develop comprehensive public awareness programs and presentations to expand knowledge of Internet crimes and best practices and techniques to enforce cyber crime laws.
 - PM: 1 Representatives from cyber crime task forces will develop awareness programs and presentations and share techniques and practices with other task forces.
 2 Provide comprehensive program plans and presentations to community businesses, schools, and other public audiences.
 3 Number of sites where programs and presentations are provided.
 - 4 Attendance to public awareness programs and presentations.

PROGRAM ACTIVITIES/COMPONENTS

All projects funded through this program must:

- Submit a copy of the Multi-Jurisdictional Task Force formal agreement
- Follow policies and guidelines for management of confidential expenditures (drug task forces)
- Report quarterly arrest, types and amounts of drugs purchased, and seizure statistics and anecdotal data by which to analyze the effectiveness of the task force (drug task forces)
- Report quarterly arrest, case activity, types and number of investigations, and training statistics and anecdotal data by which to analyze the effectiveness of the task force (cyber crime task forces)
- All projects funded from this program will receive at least one (1) monitoring contact
- Submit monthly reports of expenditures
- Submit quarterly progress reports

EVALUATION METHODS

Quarterly reports and the automated information system will be utilized for evaluation reporting.

EVALUATION RESULTS (ER)

The following is the list of Multi-Jurisdictional Drug Task Forces funded by the JAG and Recovery-JAG Program:

- Adair County North Missouri (NOMO) Drug Task Force
- Audrain County East Central Drug Task Force (ECDTF)
- Barry County Southwest Missouri Drug Task Force
- Bridgeton City Municipal Enforcement Group Against Drug Abuse (MEGADA)
- Buchanan County Drug Strike Force
- Camden County Lake Area Narcotics Enforcement Group (LANEG)
- Clay County Clay County Drug Task Force
- Cole County Mid-Missouri Unified Strike Team And Narcotics Unit (MUSTANG)
- Farmington City Mineral Area Drug Task Force (MADTF)
- Franklin County Narcotics Enforcement Unit
- Greene County Combined Ozarks Multi-Jurisdictional Enforcement Team (COMET)
- Grundy County Northwest Missouri Interagency Team Response Operation (NITRO)
- Jackson County Multi-Jurisdictional Task Force
- Jasper County Drug Task Force
- Jefferson County Municipal Enforcement Group
- Kansas City Multi-Jurisdictional Task Force
- Lafayette County Narcotics Unit Task Force
- Monroe City Northeast Missouri (NEMO) Narcotics Task Force
- Morgan County Mid-Missouri Multi-Jurisdictional Drug Task Force
- Pemiscot County Bootheel Drug Task Force

- Platte County Multi-Jurisdictional Enforcement Group (PCMEG)
- Poplar Bluff City Southeast Missouri (SEMO) Drug Task Force
- St. Charles County Regional Drug Task Force (SCCRDTF)
- St. Louis City Metro Multi-Jurisdictional Undercover Drug Program
- St. Louis County Multi-Jurisdictional Drug Task Force
- Vernon County Community Narcotics Enforcement Team (CNET)
- West Plains City South Central Drug Task Force

A full statistical summary of Multi-Jurisdictional Drug Task Force accomplishments from FY12 is provided in Attachment A of this report. The following evaluation results are a summary of the data collected from the quarterly reports submitted by all the Multi-Jurisdictional Drug Task Forces. During this reporting period there were 27 Multi-Jurisdictional Drug Task Forces funded under this purpose area.

Organization of Multi-Jurisdiction Drug Task Forces

- 1. Organization and planning of each Multi-Jurisdictional Task Force is the responsibility of the primary governing body as outlined in the Memorandum of Understanding (MOU)
- 2. 302 law enforcement agencies were involved with Multi-jurisdictional Drug Task Forces
- 3. 243 full time and 38 part time law enforcement officers were involved with Multi-jurisdictional Drug Task Forces

Arrest and prosecution of individuals / groups in drug trafficking

- 1. Total arrests during fiscal year 2012 were 7,792
- 2. The five most frequent drug charges were: 1) sale methamphetamine; 2) possession marijuana; 3) possession methamphetamine; 4) possession of paraphernalia; and 5) sale marijuana
- 3. 1,940 arrest charges for sale of methamphetamine
- 4. 1,633 arrest charges for possession of marijuana
- 5. 1,496 arrest charges for possession of methamphetamine
- 6. 1,033 arrest charges for possession of paraphernalia
- 7. 981 arrest charges for sale of marijuana
- 8. During the four quarters reported for fiscal year 2012, 1,188 search warrants were served and 1,098 search warrants resulted in arrests.
- 9. The 27 Multi-Jurisdictional Drug Task Forces of Missouri located and destroyed 1,709 methamphetamine clandestine laboratories.
- 10. The statewide street value of all drugs seized totaled \$54,643,359. This amount includes the seizures of 190,601.74 ounces of marijuana, 4,566.17 ounces of cocaine, 37,294.8 ounces of methamphetamine, 49.17 ounces of pseudoephedrine, 54.84 ounces of crack cocaine, 255.38 ounces of heroin, and 18.25 ounces of ecstasy.
- 11. Multi-jurisdictional Drug Task Forces seized a total of 4,474 doses of pseudoephedrine, 2,461 doses of ecstasy, and 15 gallons of anhydrous ammonia.
- 12. Multi-Jurisdictional Drug Task Forces reported a total of \$95,050 of informant expenditures utilized for 625 active informants.
- 13. During this reporting period, a total of 9,718 new cases were filed, with 12,010 cases still active from the previous year. A total of 21,728 active court cases awaited trial in 2012 and 8,756 were disposed.

The following is the list of Multi-Jurisdictional Cyber Crime Task Forces funded by the MJCCG Program:

- Boone County Sheriff's Department Cyber Crimes Task Force
- Clayton City Regional Computer Crimes Education and Enforcement Group (RCCEEG)
- Dent County South Central Missouri Computer Crimes Task Force
- Independence Northeastern Jackson County Cyber Crimes Working Group Against Internet Crimes
- Joplin City Southwestern Missouri Cyber Crime Task Force
- Kirksville City Regional Computer Crimes Unit
- Missouri Department of Social Services STAT Operation Cyber-Safe
- Missouri State Highway Patrol Digital Forensic Investigative Unit
- Platte County Western Missouri Cyber Crime Task Force
- Poplar Bluff City Southeast Missouri (SEMO) Cyber Crimes Task Force
- Springfield City Internet Cyber Crime Initiative
- St. Charles County Internet Crimes Against Children
- St. Louis County Special Investigations Unit

• Stone County Tri-Lake Regional Internet Crimes Task Force

A full statistical summary of Multi-Jurisdictional Cyber Crime Task Force accomplishments from FY12 is provided in Attachment C of this report. The following evaluation results are a summary of the data collected from the quarterly reports submitted by all the Cyber Crime Task Forces. During this reporting period there were 14 Cyber Crime Task Forces funded under this purpose area.

Organization Cyber Crime Task Forces

- 1. 58 law enforcement agencies were involved with Cyber Crime Task Forces full time.
- 2. 45 law enforcement agencies were involved with Cyber Crime Task Forces part time.

Arrest and prosecution of individuals / groups in Cyber Crime

- 1. During this period there were 316 arrest offenses with 422 arrest made.
- 2. The five most frequent offenses were: 1) Possession of Child Porn, 2) Other, 3) Distribution/Receipt Child Porn, 4) Child Solicitation, and 5) Failure to Register Sex Offender.
- 3. There are 5,645 carry in cases, 3,454 new cases, 9,094 active cases, 3,250 disposed cases, and 5,844 carry out cases.
- 4. There is a total 107 participating agencies at the end of FY12.
- 5. During the reporting period there were 2,467 warrants.
- 6. There were a total of 294 computer crime prevention program & presentations attended in FY12.
- 7. In the reporting period there were a total of 1,280 subpoenas.
- 8. In addition there were 3,515 cases that involved forensic lab and 1,576 cases that involved cell phone exams.

The following is the list of other law enforcement projects funded by the JAG, Recovery-JAG, and State Recovery-JAG Program:

<u>Carroll County Replacement of Police Radios</u>: This project supports replacement of Carroll County Sheriff's office's police mobile radios. The goal of this program is to help Carroll County communicate more effectively and to allow officers to better serve Carroll County citizens. This goal will be achieved by two objectives: 1) Improve the efficiency of the Carroll County 911 communication center by purchasing three new mobile radios; 2) Maintain reliable and effective communication between police officers and the 911 communication center.

Report of Success: Radios were installed. The 911 Emergency Dispatch saw great improvement with having these radios. Having this improved communications has resulted in fewer miscommunications and less time spent on the radio and cell phones.

Dallas County Patrol Vehicle Program: This project supports Dallas County Sheriff's Office purchase of reliable used patrol to replace two older patrol vehicles currently in service. Maintenance cost for the replacement vehicles will be reduced compared to the older vehicles, reducing the Dallas County Sheriff's Office vehicle service budget. This goal will be achieved by completing the following objectives: 1) Improve the reliability of Dallas County Sheriff's Office patrol vehicles; and 2) Improve Dallas County Sheriff's Office visibility to citizens by increasing amount of time expended on patrol.

Report of Success: The Dallas County Sheriff's office purchased a total of four used patrol vehicles. These vehicles further allow the officers to serve the Dallas County area.

Iron County Records Management: This project supports Iron County Sheriff's Office purchase of record management system (RMS) software. This software will provide a standardized system that allows officers to complete all required reports and will maintain required UCR and racial profiling information. The goal of this program is to have a RMS installed to assist Iron County Sheriff's Office with its reporting needs. This goal will be achieved by completing two objectives: 1) Identify and purchase an RMS and implement / integrate this system with existing agency functions; 2) Train all agency personnel on RMS software to enter and maintain reports.

Report of Success: The Iron County Sheriff's office has acquired the software to install the records management system. Phase two of the process was also complete with the order of eight individual laptops for the officers to have access to the software.

Jackson County Drug Abatement Response Team (DART): This project continued support to the DART, a multijurisdictional initiative to identify and shut down drug houses and street level narcotics operations in thirteen municipal jurisdictions in Jackson County. The goal of this program was to eliminate illegal drug activity in the Jackson County community by coordinating and utilizing several sources. Through these efforts, the quality of life in the target area was restored and protected. Suspected drug activity could be anonymously reported to DART team members who then communicated the information to law enforcement for investigation. DART also coordinated street level investigations, buy / bust and reverse sting operations, property fire and housing code inspections of suspected drug houses, and notification of drug activity and its consequences to property owners. Property owner seminars, community presentations, and citizen training given on recognition of drug activities were provided by DART team members.

Report of Success: DART was instrumental in 132 criminal cases filed against individuals for possessing precursor chemicals, solvents, or solutions with intent to manufacture methamphetamine. DART closed down 60 methamphetamine labs. Owners were sent 269 notice letters that their property was being used for methamphetamine production and 29 evictions were completed. Another 33 evictions were pending. Following 107 fires and housing inspections made in the DART posted properties, 4 properties were vacated. In the DART area, 16 potential nuisance cases were filed. Over 1115 residents had contact with the DART Coordinator, Methamphetamine Prosecutor, and Community Prosecutors. DART with other law enforcement agencies successfully served 187 search warrants and 175 arrests were made. In addition, law enforcement made 27 buy/busts that resulted in 38 arrests.

The DART team members recognized the importance of the service being provided to the community and how teamwork fostered their efforts to efficiently rid their neighborhoods of drug activity. When patrol officers shared information with the DART team, there was a broader view of the drug problems in the city. DART's database collected from police reports and their contacts is extremely helpful and attorneys used this database to assist in tracking witnesses and victims for various trials. Moreover, these data were used by community groups to show what houses were posted by DART and what impact DART has had in their community.

The DART Coordinator required several property owners to schedule a meeting with the DART Coordinator after their numerous weekly inspections. When the DART team arrived at a property for an inspection, the DART investigator and the DART coordinator were then prepared to discuss the issues with those present at the property at the time of the inspection. The DART Coordinator and Investigator attended numerous neighborhood social activities, meetings, and speaking engagements. This visibility to these neighborhoods where crime has been confirmed with drug activity was critical. The continued success of DART is greatly attributed to the wide range of resources that make up the DART team.

The continued success of DART is greatly attributed to community residents who are increasingly growing intolerant of drug activity in their neighborhood. Increased phone calls from community members regarding trespassing issues in posted DART properties are strong evidence of their growing intolerance to this illegal activity.

Maries County - K9 Patrol Cruiser: This project supports Maries County Sheriff's Office purchase of a reliable cruiser for its new K-9 program. Drug interdiction and officer safety in Maries County will greatly improve with the implementation of a K9 patrol. The goal of this program is provide the K-9 officer and dog with a reliable and adequately equipped vehicle to safely perform their duties. This goal will be achieved by one objective: 1) Purchase and equip a reliable patrol cruiser suitable for K-9 drug interdiction and other duties.

Report of Success: The K-9 vehicle was purchase by the Missouri State Highway Patrol.

<u>Missouri State Highway Patrol - Rural Crimes Investigative Unit:</u> This project supports Missouri State Highway Patrol with the employment of ten criminal investigators and two civilian criminal intelligence analysts. The goal of this program is to maximize statewide coverage by dispersing criminal investigators in six regional geographic areas and centrally locating unit's crime analysts in Jefferson City. This project is to investigate rural crime incidents and to provide assistance to other law enforcement agencies with their investigations of these crimes. This goal will be achieved by completing two objectives 1) Increase personnel assigned to the rural crimes investigation unit by five percent; and 2) Increase the number investigations in fiscal year.

Report of Success: The MSHP RCIU has recovered \$421,160 in stolen property, investigated 65 incidents, and arrested 10 individuals. Since the RCIU was formed in 2009 it has recovered \$5,716,849.57 in stolen property and investigated 1212 incidents.

<u>Missouri State Highway Patrol - State Helicopter Project:</u> This project supports Missouri State Highway Patrol's purchase of a new helicopter and helicopter flight simulator to train pilots for normal and emergency situations. This helicopter will be deployed to situations throughout the state and the flight simulator will provide training services to the MSHP and other law enforcement agencies. The goal of this program is to increase the Missouri State Highway Patrol's capability to provide dedicated airborne assets to public safety incidents that threaten life, welfare, and property in Missouri. This goal will be achieved by completing three objectives 1) Provide search and rescue missions upon request within three months of acquisition of helicopter; 2) Enhance citizens and officers safety by providing helicopter pilots' use of live video downlinks and moving maps; 3) Provide helicopter training to law enforcement agencies to ensure pilot safety.

Report of Success: The MSHP Aircraft Division purchased a Bell 407 helicopter with the guidance through the Office of Administration. Three pilots were trained to use the aircraft. There were two goals MSHP wanted to achieve with the purchase of the helicopter. Goal one within three months of a helicopter acquisition, successfully provide search and rescue missions upon request. This goal was met by training three pilots to use the helicopter safely along with the correct equipment being installed to carry out their missions. Goal two enhance the capability of pilots in the state, with minimal risk to operational equipment, through helicopter simulation training in normal and emergency procedures in helicopter operation. This goal was met by the purchase of the helicopter simulator. MSHP pilots have trained for 25 hours with the helicopter simulator.

The following is a summary of equipment funded by the LLEG program:

- Vehicles = 14
- Light Bars = 191
- Sirens/Siren Boxes/Speakers = 56
- Flashlights = 141
- Ballistic Vests = 82
- Protective Clothing (Gloves, Safety Vests, Jackets, Raincoats) = 192
- In-Car Cameras = 27
- Radio/Repeaters = 155
- Cages/Partions = 12
- Trauma Kits = 51
- Other (e.g. Handcuffs, Leg irons, Surveillance Systems, Gun Racks etc.) = 274

PURPOSE AREA: PROSECUTION AND COURT Number of Sub-grants: 1 Federal Funds Awarded: \$33,168.21 Federal Funds Expended: \$33,006.34

PROBLEM STATEMENT

The U.S. Department of Human Services reported 1,009,904 children were victimized in 2006. Of these victimized children, 66.3 percent experienced neglect (including medical neglect), 16.0 percent were physically abused, 8.8 percent were sexually abused, 6.6 percent were emotionally or psychologically maltreated, and 16.3 percent were victimized by another means or unknown. A recent survey conducted by the Crimes Against Children Research Center (CCRC) indicates a much greater proportion of children are physically assaulted. According to CCRC researchers just more than half of youth (53%) experienced a physical assault. The highest rate of physical assault victimization occurred during between ages six and 12. In addition, the CCRC survey indicated 8.2% of experienced sexual victimization, including sexual assault (3.2%) and attempted or completed rape (2.2%).

In 2008, 50,565 reports of child abuse or neglect were received by the Missouri Department of Social Services, Children's Division. Homicide was listed as the death certificate manner of death for 59 Missouri children in 2007 by Department of Social Services.

Citing *Crime in Missouri*, in 2011, a total of 40,613 domestic violence incidents were reported by Missouri law enforcement agencies. Of these incidents, the majority involved spouses (19.3%), persons not married but residing together (25.5%), or blood relatives (17.9%). In 2011, a total of 71 homicides were reported in Missouri that were related to domestic violence. Of these homicides, 42.2% involved a female family member including wives, mothers, daughters, ex-wives, common-law wives or girl friends. Another 15.5% involved husbands, boyfriends, and sons. Husband/wife relationships accounted for 18.3% of all 2011 domestic violence related homicides.

The consequences of domestic violence are far-reaching not only for families but for society as a whole. The U.S. Department of Justice has estimated that during their lifetime, one out of every six American women will experience violence by an intimate partner. Adults in abusive homes have a greater chance of developing alcohol, drugs, gambling, or relational problems. It has been suggested that children growing up in abusive households may develop problems with alcohol and drugs. These children also may become violators to their children when they become parents. The 2006 National Violence Against Women Survey found that more than 300,000 woman are estimated to be victims of sexual abuse every year in the United States.

PROGRAM DESCRIPTION

Programs were sought that addressed the response of the Missouri criminal justice system to domestic / family violence in the State. These programs included law enforcement, intervention, and prosecution for domestic violence issues as they interfaced with the criminal justice system, regardless of where in or external to the system the program is based. Emphasis was placed on programs for victims of child sexual abuse and crimes against the elderly. Prosecution and court programs will be sought that demonstrate new and different approaches to the enforcement, prosecution, and adjudication of violent crime offenses. By encouraging applicants to develop new strategies and methodologies for dealing with violent crime, domestic violence and child abuse crime problems, it is hoped that gaps and/or redundancy in coverage areas will be minimized or eliminated and the effectiveness of available resources will be maximized. The program will also encourage applicants to develop a strategic view that encompasses more than one aspect of the war on violence and addresses elements such as supervision, employment, community service, mental and medical treatment, and restitution.

GOALS, OBJECTIVES, ACTIVITIES & PERFORMANCE MEASURES (PM)

Goal 1: Improve effectiveness of criminal justice agencies response to violent crime through targeted enforcement, investigation, prevention, prosecution, and adjudication of specific criminal offenders.

Objective 1: Law enforcement agencies and prosecution offices collaboratively focus on high crime rate geographic areas.

PM: 1 - Identify high crime rate areas at local government level.
2 - Initiate, plan, and deploy criminal justice teams to enforce, prosecute, and share information regarding problem properties and offenders in identified high crime rate areas.
3 - Develop community involvement programs to inform and educate residents of high crime rate areas on crime prevention.
4 - Implement advocacy groups to encourage support for crime prevention, offender treatment, and witness programs.

Goal 2: Improving the criminal and juvenile justice system's response to domestic and family violence, including spouse abuse, child abuse, and abuse of the elderly

Objective 1:	Increase the awareness and skill levels of professionals involved in the identification, investigation, and prosecution of domestic/family violence
PM:	 Number of training sessions / seminars held. Number of persons attending training.
Objective 2:	Provide for additional trained, specialized investigators and prosecutors.
PM:	 1 – An increase in the number of trained domestic/family violence investigators. 2 – An increase in the number of prosecutors dedicated to domestic/family violence cases. 3 – An increase in the number of specialized units dealing with domestic/family violence
Objective 3:	Enhance the investigative abilities of domestic/family violence investigators.
PM:	 1 – An increase in availability of evidence gathering equipment. 2 – Increased availability of tools to assist in interviewing domestic/family violence victims 3 – Availability of equipment for the presentation of evidence to prosecutors and courts.
Objective 4:	Develop judicially accepted alternative domestic/family violence victim interview techniques.
PM:	 1 – Victim's exposure to repeated questioning by different investigators is minimized. 2 – Investigators from different jurisdictions coordinate efforts. 3 – Stronger court cases are realized. 4 –Number of offenders that completed domestic/family violence education and/or treatment programs.

Goal 3: To develop and implement programs that enhance the response to crimes involving child abuse and neglect, including child sexual abuse.

.

Objective 1:	Increase the awareness and skill levels of professionals involved in the identification, investigation, and prosecution of child abuse and neglect cases.
PM:	 1 – Number of training sessions/seminars held 2 – Number of persons attending training.
Objective 2:	Provide for additional trained, specialized investigators and prosecutors.
PM:	 1 - An increase in the number of trained child abuse/neglect investigators. 2 - An increase in the number of prosecutors dedicated to child abuse and neglect cases. 3 - An increase in the number of specialized units dealing with child abuse and neglect.
Objective 3:	Enhance the investigative abilities of child abuse/neglect investigators.
PM:	 1 – An increase in availability of evidence gathering equipment. 2 – Increased availability of tools to assist in interviewing child victims 3 – Availability of equipment for the presentation of evidence to prosecutors and courts.

Objective 4: Develop judicially accepted alternative child victim interview techniques.

- PM: 1 Victim's exposure to repeated questioning by different investigators is minimized.
 - 2 Investigators from different jurisdictions coordinate efforts.
 - 3 Stronger court cases are realized.

PROGRAM ACTIVITIES/COMPONENTS

All projects funded through this program must:

- Maintain a time and activity sheet for personnel paid under the contract
- Submit monthly expenditure reports
- Submit quarterly progress reports
- Be required to submit evaluation data for measuring performance
- Submit a copy of the formal agreements for inter-disciplinary investigation teams.
- All projects funded from this program will receive at least one (1) monitoring contact

EVALUATION METHODS

Evaluations are based on quarterly reports submitted by grant recipients.

EVALUATION RESULTS (ER)

The following evaluation results were obtained from quarterly reports submitted by the program funded under this program area:

St. Louis City Circuit Attorney's Office Domestic Violence Investigator: This project continued support of a misdemeanor domestic violence investigator to work with the St. Louis Attorney's Office domestic violence attorney. The goal of this project was to increase community safety and reduce domestic violence in the City of St. Louis. This goal was to be achieved by two objectives: 1) Focus on misdemeanor domestic violence incidents through cooperative efforts of the Misdemeanor Domestic Violence (DV) Investigator and the Circuit Attorney Office Violent Unit; and 2) Focus efforts on enhancing misdemeanor domestic violence collection, and trial preparation for prosecution.

Report of Success: The Misdemeanor Domestic Violence Investigator worked 250 cases and the Misdemeanor DV unit issued 50 new cases. The investigator acting as a liaison between the St. Louis Metropolitan Police Department and the Circuit Attorney's Office interviewed police officers in preparation for trial on misdemeanor domestic violence cases. In addition, the investigator requested follow-up police, lab tests, investigations included photographs in 12 cases, crime scene reviews, witness interviews, medical releases were obtained, and additional evidence was collected.

Potential witnesses were located, served subpoenas, and interviewed for 200 pending misdemeanor domestic violence cases. The investigator served subpoenas for witnesses and victims in approximately four to five bench trials and ten to fifteen jury trials per week. The Misdemeanor DV Attorney currently has 120 cases pending trial dates. The Misdemeanor DV Investigator personally served subpoenas to 200 victims. An agreement is in place with the judges of the misdemeanor divisions that cases will be nolle prossed by the Circuit Attorney's Office rather than be dismissed. The Misdemeanor DV Attorney prepared 250 cases during the grant period. Trial preparation assistance was provided for 250 cases. Of the prepared cases: 71 pleas, 9 bench trials, 4 jury trial, and 19 dismissed for failure to prosecute.

PURPOSE AREA: PREVENTION AND EDUCATION Number of Sub-grants: 2 Federal Funds Awarded: \$205,705.16 Federal Funds Expended: \$166,080.03

PROBLEM STATEMENT

Clandestine production of methamphetamine is very dangerous because of the volatile, hazardous and toxic chemicals and processes involved. It not only poses risks to those involved in this illegal drug industry but also to law enforcement, fire service, and other emergency response officials who discover, collect evidence, and dispose of clandestine laboratory sites. In addition, environment and public exposed to these are negatively affected. The instability of chemicals used in methamphetamine can cause fires and explosions during its production as well during cleanup of dumpsites. Outdoor clandestine laboratories are typically located in rivers, fields, and forests causing extensive damage to the environment. Because of methamphetamine production doesn't require elaborate equipment; indoor clandestine laboratories are commonly found in private residences, hotels/motels, garages, and abandoned buildings. This can expose family members as well as unassociated public to toxic chemicals.

Evolving chemical processes to produce methamphetamine has possibly increased the hazards to all coming in contact with them. According to the National Drug and Intelligence Center (NDIC), five common production methods are used to make methamphetamine. Four of these involve chemical reduction ephedrine/pseudoephedrine but use different precursor chemicals. Common precursor chemicals include, but not limited to, hydriodic acid, red phosphorous, hypo-phosphorous acid, anhydrous ammonia, and mercuric acid. All of these are toxic and afford many health risks to those in contact.

In FY 2012, multi-jurisdictional drug task forces destroyed 1,709 clandestine methamphetamine laboratories. Although the number of seized clandestine laboratories suggests this illicit drug industry has decreased in recent years, it continues to be very problematic in Missouri.

PROGRAM DESCRIPTION

Programs were sought that addressed the response of public safety and emergency service officials to clandestine methamphetamine laboratories. Applications were encouraged that addressed crime scene processing, site cleanup, and disposal of chemicals and equipment associated with these labs. Provision of supplies, training, and reference materials was available to Missouri law enforcement, fire service, and other emergency response officials to effectively equip them to safety process methamphetamine laboratories and construct collection stations for chemical disposal.

GOALS, OBJECTIVES, ACTIVITIES, AND PERFORMANCE MEASURES (PM)

Goal 1: Improve effectiveness of public safety and emergency service officials' response to processing of clandestine methamphetamine laboratories.

Objective 1:	Law enforcement, fire service, state agencies collaboratively and appropriately respond to removal of methamphetamine laboratories.
PM:	 Develop communication plans and jurisdictional procedures to address methods for responding to service calls involving methamphetamine laboratories. Acquire proper supplies and equipment to effectively and safety clean methamphetamine laboratories. Establish and maintain hazardous material collection/control sites within a reasonable distance of
	each task force's area of operations
Objective 2:	Ensure first responders are adequately trained to initially process, collect criminal evidence, and quarantine discovered methamphetamine laboratories.
PM:	 Develop and provide training materials to law enforcement, fire service, and other emergency service personnel. Identify providers in service area

3 - Attendance of personnel in training

PROGRAM ACTIVITIES/COMPONENTS

All projects funded through this program must:

- Maintain a time and activity sheet for personnel paid under the contract
- Submit monthly expenditure reports
- Submit quarterly progress reports
- Be monitored at least one (1) time to ensure compliance with guidelines
- Be required to submit evaluation data for measuring performance

EVALUATION METHODS

Evaluation reports were based on quarterly reports submitted by the sub-recipient.

EVALUATION RESULTS (ER)

The following evaluation results were obtained from quarterly reports submitted by all programs funded under this program area:

Greenville School Resource Officer/DARE Instructor: This project supports the Greenville Police Department's efforts to increase school safety and drug awareness. The goal of this project is to increase safety and inform school children of the dangers of drugs and alcohol. This goal will be achieved by completing three objectives: 1) Provide an on-site law enforcement officer to ensure a safe school environment for students, faculty, and community; 2) Increase response time for all instances of crime, disorder problems, gangs, and drug activities; and 3) Provide education and guidance in drug and alcohol prevention with DARE program

Report of Success: An officer was trained in Jefferson City, MO. This officer started teaching class October 1, 2011. The SRO/DARE instructor gave notice to terminate his employ and his last day was February 14th, 2012. A part-time DARE instructor was located and employed. During this fiscal year there were 50 students who completed the course of education. There were 27 hours of core curriculum instruction and 46 Students who completed the Junior High Training course education.

Missouri Department of Natural Resources Clandestine Drug Laboratory Collection Station: This continuing project supported the Department of Natural Resources, Environmental Emergency Response Section, Environmental Services Program to expand and enhance an existing project for responding to methamphetamine clandestine laboratory clean up requests. The goal of this project was to increase safety and reduce risk of injury to the staff, the public, and the environment exposed to clandestine laboratories. This goal was achieved by three objectives: 1) Provide proper supplies and reference material to Missouri law enforcement, fire service, and other emergency response officials; 2) Provide supplies for processing and disposal of clandestine drug lab materials to clandestine drug laboratory collection stations; and 3) Provide on-site responses to clandestine methamphetamine laboratory incidents, when requested by law enforcement, fire station, and other emergency officials.

Report of Success: The Missouri Department of Natural Resources' Environmental Emergency Response (EER) was afforded the purchases of proper supplies and reference materials to Missouri law enforcement, fire service and other emergency response officials to help them safely respond to clandestine methamphetamine lab incidents and perform their jobs with reduced risk of injury to themselves, the public, and the environment, supplies to process and dispose of clandestine drug lab materials from the clandestine drug laboratory collection stations (CDLCSs), and on-site response to clandestine methamphetamine lab incidents, if assistance was requested by law enforcement.

Part of the funding from this grant was used to purchase necessary personal protective equipment and supplies for safety, cleanup and air monitoring to help law enforcement and others respond safely and properly manage seized clandestine drug lab materials. The Department provided items such as sample bottles, vials, buckets with lids, air purifying respirator and cartridge, chemical protective coveralls, nitrile gloves, boot covers, trash bags, disposable pipettes, safety glasses, absorbent, duct tape, PH paper, Drager pumps and colorimetric tubes, and over-pack drums to law enforcement agencies. By providing these supplies, the Department helped ensure that these agencies could respond to clandestine methamphetamine lab incidents with reduced risk of injury to themselves, the public and the environment.

The Department established seventeen (17) CDLCSs throughout the State. These CDLCSs accepted drug lab material from various law enforcement and drug task force agencies. The Department provided supplies, operational oversight, and assistance to collection stations. The Department also provided assistance to the CDLCS personnel and helped with the processing of waste materials accepted at the collection stations, ensuring the completing of all required documentation. The Department used a tracking system to account for drug lab materials accepted at the collection stations. The following were processed: reused/recycled material (334 lbs), solid waste (3,031 lbs.), hazardous waste (1,363 lbs.), and hazardous substances (80 lbs.). The EER has staff available to respond on-site to clandestine drug labs and assist law enforcement, drug task forces, fire department, and other agencies within the State of Missouri with the proper management, cleanup and disposal of clandestine drug lab chemicals. From calendar year 2011, the Department estimates that there were 2,096 methamphetamine lab incidents.

PURPOSE AREA: DRUG TREATMENT Number of Sub-grants: 1 Federal Funds Awarded: \$26,331.35 Federal Funds Expended: \$26,095.30

PROBLEM STATEMENT

There is ample documentation of the connection between substance abuse and crime. The impact substance-abusing offenders have on society, the criminal justice system, and themselves are significant. Most notably, the drug-involved offender typically commits many more crimes than the non-involved offenders. They are likely to commit hundreds of crimes including robberies and burglaries each year. We know that large numbers of criminal offenders are active abusers of illicit drugs and alcohol and that a relatively small number of drug involved offenders are responsible for a grossly disproportionate amount of crime. The need to focus on the development of effective strategies for addressing drug and alcohol abuse among juvenile and adult offenders is evident. The growing understanding of the relationship of substance abuse and crime has supported the need for comprehensive and coordinated substance abuse services at all points of the criminal justice system.

PROGRAM DESCRIPTION

A variety of effective programs, such as substance abuse counselors, drug treatment and intervention, and intensive supervision of juveniles have been implemented throughout the state. This is a comprehensive focus on substance abuse services at all levels and includes the following key components: Appropriate assessment and intervention, substance abuse education, a range of treatment modalities to meet offender need levels, after-care services, an emphasis on continuity of care, and an on-going concern for quality assurances. The primary focus of the Intensive Supervision Probation/Parole program will be to provide additional public corrections resources and improve the corrections systems.

GOALS, OBJECTIVES, ACTIVITIES & PERFORMANCE MEASURES (PM)

Goal 1: To address defendant's needs through effective case management, reduce drug use and recidivism, relieve pressures on non-drug caseloads and concentrate drug case expertise in one courtroom.

Objective 1:	Court officials are provided training in alternative sentencing and drug court procedures.
PM:	1 - Attendance of personnel at training
Objective 2:	Implementation of alternative sentencing and drug court procedures.
PM:	1 - Develop standard operating procedures for participant eligibility2 - Develop methodology for participant tracking
Objective 3:	Provide offender based education; job and life skills training that will help them become productive and drug-free citizens.
PM:	 Identify providers in service area Develop working relationship and implement memorandum of understanding with appropriate service providers Assemble baseline data on participants to allow for quantifiable success measurement

Goal 2: To develop, implement and provide prioritized substance abuse treatment services to include assessment education, treatment, interventions, modalities, after care, and support groups.

Objective 1:	A research design component and implementation plan is necessary to provide an assessment of the problems and steps to be taken to address these problems.
PM:	1 - Provide steps taken to assess problems and develop implementation plan
Objective 2:	To develop, as determined appropriate, treatment and intervention plans, drug education services, and self-help groups.

- PM: 1 A copy of the policies and procedures will be provided
 - 2 Specialists will be hired to support treatment, education and group therapy programs

3 - Specialized training will be provided to support treatment, education, aftercare and group therapy programs

PROGRAM ACTIVITIES/COMPONENTS

All projects funded through this program must:

- Provide a need assessment
- Provide assessment instrument
- Provide a detailed action plan for the proposed program
- Provide reports to include recidivism rates of those completing program
- Provide reports including employment rates of those completing program
- Provide semi-annual and annual project progress reports
- Be site monitored to ensure compliance with guidelines
- Be required to submit evaluation data for measuring performance

EVALUATION METHODS

Evaluation methodology utilizes semi-annual and annual reports submitted by the sub-recipient.

EVALUATION RESULTS (ER)

The following evaluation results were obtained from quarterly reports submitted by the program funded under this program area:

Stone County Prosecuting Attorney's Office: This new project supports the Stone County Prosecuting Attorney's office response to offenders and multiple offenders of drug or alcohol related charges. The goal of this project is to address the gap in the current prosecution/treatment model for alcohol/drug offenders. This goal will be achieved by completing three objectives: 1) Provide a drug court to process serious drug offenders; 2) Enhance disposed drug offenders' probation through a combination of probation and parole; and 3) Provide monitoring and supervision through the prosecutor's office.

Report of Success: MOJO has met its goals by drug testing defendants and treatment requirements are being monitored along with helping defendants obtain drivers license and attend GED programs. More intense monitoring has taken place such as drug court as alternatives to revocation. The success of this program has been met by changing the life of the youth by helping them with their addiction to drug and alcohol.

PURPOSE AREA: PLANNING, EVALUATION, AND TECHNOLOGY IMPROVEMENT Number of Sub-grants: 3 Federal Funds Awarded: \$4,258,678.78 Federal Funds Expended: \$3,900,944.93

PROBLEM STATEMENT

In today's society, criminal history records are becoming increasingly relied upon by the criminal justice system to make charge, release, and sentencing decisions. Records are also used as a tool when making decisions regarding licensing and employment purposes, including foster care, schoolteachers and bus drivers, hospital, nursing home, and home health care employees, and in transactions relating to the purchase of firearms. Local criminal justice agencies are required to report criminal history to the Missouri State Highway Patrol's Central Criminal History Records System (CHRS) repository. The paper system of reporting is quickly becoming obsolete and does not allow timely, accurate, and complete criminal histories. Local criminal justice agencies are unable to report in an adequate manner when they have to stretch their budgets and personnel to the limits just to get their core duties accomplished. In order to achieve complete, accurate, and timely criminal history records, cooperative efforts of all the components of the criminal justice system must be implemented.

Illicit drugs impact on society is manifested in many ways. The criminal justice system is negatively impacted by the resources and efforts expended to control both illicit drug use and industries. These drugs also negatively affect the health of Missouri citizens, economic infrastructure, social fabric, and environment. No single data source or information system can directly measure illicit drugs adverse impact on these. The nature, extent, and temporal and geographic trends can only be accessed through analysis of many disparate data systems such as those of criminal laboratories, law enforcement, juvenile and adult courts, hospitals, treatment centers, and corrections.

PROGRAM DESCRIPTION

Given that each component of the criminal justice system is responsible to a different authority (such as the circuit courts to the Office of State Courts Administrator, prosecutors and sheriffs to their constituencies and police to the mayor or city manager), no one agency can effectively support all elements of the criminal history system. This program is designed around a support structure to address each component. Through cooperative efforts, law enforcement, prosecutors, and courts will provide an integrated solution to improve the completeness, accuracy and timeliness of Missouri's criminal history records. The local criminal justice agencies will be provided with equipment, software and training for the automation and integration of systems for the improvement of the criminal history reporting capabilities. The implementation of law enforcement case management, prosecutor case management and courts case management systems will provide statewide access for users. Once local agencies are automated and linked to the state criminal record repository, the federal criminal files, state and federal wanted files and other databases become a substantial tool in fighting crime and protecting our citizens. A totally automated system is being developed where each agency with reporting responsibilities interacts directly with the criminal history system to provide the required information for the record event under their jurisdiction. The CHRS repository would then be responsible for coordinating this effort and controlling the quality and dissemination of the records. They would also be available to assist any element of the system that encounter problems and be responsible for training on an as needed basis.

The purpose of the Justice Assistance Grant Program is to assist states and units of local government in implementing specific programs that offer a high probability of enhancing and improving the efficiency and effectiveness of the criminal justice system. Special emphasis is placed on controlling violent and drug-related crime and serious offenders, and fostering multi-jurisdictional and multi-state efforts to support national drug-control priorities. This is achieved through analysis of the illicit drug problem in Missouri and maintaining several criminal justice data systems.

GOALS, OBJECTIVES, ACTIVITIES & PERFORMANCE MEASURES (PM)

Goal 1: Promote the timely collection of criminal history record information from all criminal justice agencies in Missouri and store these records at Missouri CHRS repository.

Objective 1: Develop a comprehensive information and training program to assist agencies in complying with mandatory criminal history records reporting requirements.

PM:	 Representatives from the courts, law enforcement and prosecution will meet monthly to develop an automation plan. Training plans and curriculums of developed training programs. Number of sites where training and assistance is provided.
Objective 2:	Provide equipment and software systems for automating criminal justice agencies.
PM:	 Counties throughout the state will be scheduled for implementation of systems. Teams will install hardware and software and train criminal justice personnel based upon the implementation schedule. Number of counties automated.

Goal 2: Establish a series of policies, procedures, systems, and reporting recommendations to enable the State of Missouri to effectively manage the JAG Program by analyzing drug and violent crime environment in the State; assessing effectiveness of existing programs; and offering data and interpretive analysis support for development of new programs.

Objective 1:	Ensure administration requirements of Edward Byrne Memorial Justice Assistance Grant are
	adequately met.

PM: 1 - Develop a drug and violent crime strategy as required under the Edward Byrne Memorial Justice Assistance Grant.

2 - Provide research services to Missouri DPS, criminal justice authorities, and other public officials.

- 3 Develop and publish evaluation criteria and information systems for funded programs
- 4 Provide statistical assistance in maintenance of UCR summary based information system

Goal 3: Provide training and support to criminal justice agencies with Missouri required crime reporting, including the Uniform Crime Reporting (UCR) System and Criminal History Records System (CHRS).

Objective 1:	Operate and maintain statewide UCR System
PM:	 Train Missouri law enforcement agencies with reporting requirements Conduct quality assurance reviews and audits
	3 - Assist Missouri law enforcement agencies with reporting procedures
Objective 2:	Support CHRS fingerprint and case disposition requirements
PM:	1 - Train Missouri law enforcement, prosecutor, and court agencies on correct record processing and procedures.
	2 - Conduct seminars and attend conferences to support JAG
	3 -Employ CHRS quality control procedures and programs to monitor CHRS fingerprint and case
	disposition reporting compliance

PROGRAM ACTIVITIES/COMPONENTS

All projects funded through this program must:

- Identify the various criminal justice agencies providing input to the CHRS
- Provide a list of counties that are automated
- Provide a list of counties where training and assistance is provided
- Provide bid specifications on equipment
- Provide reports showing increase of criminal records being reported
- Submit monthly report of expenditures
- Conduct required crime and drug analyses and publish reports
- Submit quarterly progress reports
- Be monitored at least one (1) time during the contract period

EVALUATION METHODS

Evaluations are based on quarterly reports submitted by sub-recipients.

EVALUATION RESULTS (ER)

The following evaluation results were obtained from quarterly reports submitted by the program funded under this program area:

<u>Creve Coeur Police Department Automating Evidence Management to Maintain Evidentiary Integrity</u>: This new project supports the Creve Coeur Police Department's purchase of a new automated evidence management system. The goal of this project is to increase efficiency and reduce time spent on evidence maintenance. This goal will be achieved by completing three objectives: 1) Provide an efficient evidence processing system that saves case prosecution time and money; 2) Maintain a thorough and accountable evidence chain of custody; and 3) Improve the city's prosecution of criminal cases.

Report of Success: The installation and integration of the E Twist evidence management system has been complete. The evidence custodian reported an increase efficiency and effectiveness. The goal of decreasing evidence management times by 25% is an achievable goal. Also there is a better accountability to the evidence that has been "checked out" for the judicial process. There has also been an increase in public confidence since the system was put in place.

Missouri Department of Corrections - Enhancing Safety in DAI: This new project is intended for the acquisition of UHF and VHF base stations, hand-held radios, and desktop consoles for 14 institutions to replace and improve outdated radio systems. The goals of this project include: 1) to improve institutional security, 2) ensure compliance with FCC narrowband regulations, and 3) improve public safety by allowing radio interoperability with outside law enforcement agencies. These goals will be achieved by the following objectives: 1) ensuring the department institutions have radio systems compliant with FCC mandates, 2) decreasing incidents of equipment failure, 3) decreasing dead spots in identified institutions, and 4) ensuring staff have the ability to communicate with other institutions and other law enforcement agencies.

Report of Success: The radio equipment was delivered to the sites that require towers. The radio towers have been received by the vendor and will be delivered to the site at the time of the final installation. The radio installation was complete at KCCRC. The tower foundation has been completed at WERDCC and NECC. A&W crews are in the process of going to the facilities that have received their radios to complete the radio programming. It is anticipated the radio systems at the facilities requiring towers will be installed and operational by late October. This project will be on going into fiscal year 2013.

<u>Missouri State Highway Patrol - Administrative Data Analysis And Problem Identification</u>: This continuing project involves establishing a series of policies, procedures, systems, and reporting recommendations. The State of Missouri will effectively manage the JAG and Recovery-JAG Programs by analyzing drug and violent crime environments in the State; assessing effectiveness of existing programs; and offering data and interpretive analysis support for development of new programs. The MSHP, coordinating their activities with DPS's CJ/LE Program staff, will complete the following project goals: 1) Provide base-line information to properly assess Missouri's illicit drug and violent crime problems; 2) Support successful administration of Missouri's JAG and Recovery-JAG Programs by providing needed research, evaluation, and data processing services; 3) Develop and implement Missouri's UCR data collection application and output report application; and 4) Enhance capabilities of Missouri's criminal justice information systems in supporting statewide illicit drug and violent crime problems and grant administration.

Report of Success: Two reports, *Missouri Statewide Drug* and *Violent Crime Strategy* and *Nature and Extent of Illicit Drug Problems in Missouri* and *Analysis of Multi-Jurisdictional Drug Task Forces* were developed during this grant period. The publication *Missouri Statewide Drug and Violent Crime Strategy* was completed and provided to DPS CJ/LE staff in September, 2011. Analyses were completed from data gathered from Missouri state agencies such as Department of Health and Senior Services and Department of Mental Health. Data analyses included treatment and hospital admissions, juvenile referrals, prison incarcerations, criminal arrests, intravenous AIDS / HIV cases, multi-jurisdictional drug task force seizures, crime laboratory cases, and MJTF survey responses. Results of these analyses were published in the publication entitled *Nature and Extent of the Illicit Drug problem in Missouri, 2012.* An Internet based survey instrument was designed and implemented to capture drug task force officials' perceptions of the drug industry in Missouri. The survey was distributed to the points of contacts of twenty-seven multi-jurisdictional drug task forces. Analyses of survey responses were completed and results were incorporated into the 2012 edition of the publication entitled *Nature and Extent of Illicit Drug Problems in Missouri*.

The publication entitled *Justice Assistance Grant and Recovery Act - JAG Evaluation Plan 2011–2012* was published and provided to DPS CJ / LE in September 2011. In this publication, designs for programs funded in five purpose areas were constructed including prosecution / court programs (1 grants), prevention / education programs (2 grant), planning, evaluation and technology improvement programs (2 grant), law enforcement programs (28 grants), and crime laboratories (14 grants). Each program design included a set of criteria that DPS used to determine success of JAG funded programs.

The FY 2011 Edward Byrne Memorial Justice Assistance Grant Program Annual Report was completed and provided to DPS CJ / LE staff in October 2011. Final reports of success were published in the Annual Report for FY11 funded multijurisdictional drug tasks forces and programs addressing law enforcement and drug task forces, prosecution and court, prevention and education, crime laboratories, internet cyber crime, and planning / evaluation / technology. In addition, summaries were published of quarterly reports submitted by multi-jurisdictional drug task forces and crime laboratories. A strategic plan for implementing FY12 JAG funded programs was included in the Annual Report with evaluation designs and performance measures.

Progress reports and quality control analysis were received and completed for FY11 fourth quarter and FY12 first through third quarter multi-jurisdictional drug task forces, FY12 first through fourth quarter Crime Laboratories and Internet Cyber Crime Grant (ICCG). Progress reports were processed and data entered to their respective databases, and results of these analyzes were provided to DPS CJ/LE program staff.

III. FY13 EVALUATION & ACTIVITIES

EVALUATION DESIGN

The JAG program provides criminal justice authorities with substantial support in their endeavors to address Missouri's illicit drug and violent crime problems. Program evaluation is an essential CJ/LE Program responsibility required by its enabling legislation. To meet this responsibility, BJA has provided states with guidelines, technical training, and support for assessing these projects. In Missouri, the DPS has contracted with the Missouri State Highway Patrol (MSHP), Statistical Analysis Center (SAC) to administer the evaluation component of the JAG and Recovery-JAG Programs.

The following is a description of the 2012/2013 JAG program evaluation designs developed by SAC and approved by DPS. These evaluations are mostly administrative or process in nature.

Law Enforcement Programs

The following programs are funded from the JAG, Recovery-JAG, State Recovery-JAG, and/or MJCCG Program funding opportunities for the 2012/2013 fiscal year:

Jackson County - Drug Abatement Response Team (DART): This project continues support to DART, a multijurisdictional initiative to identify and shut down drug houses and street level narcotics operations in thirteen municipal jurisdictions in Jackson County. DART provides an interagency mechanism through which residents in Jackson County, Missouri, can report illegal narcotics activity within their respective communities. The goal of this program is to eliminate illegal drug activity in the Jackson County community by coordinating and utilizing several sources. Through these efforts, the quality of life in the target area is restored and protected. Suspected drug activity can be anonymously reported to DART members who then communicate the information to law enforcement for investigation. DART also coordinates street level investigations, buy / bust and reverse sting operations, property fire and housing code inspections of suspected drug houses, and notification of drug activity and its consequences to property owners. Property owner seminars, community presentations, and citizen training given on recognition of drug activities are provided by DART members.

EVALUATION DESIGN: The grantee will be evaluated on the following criteria:

- Overall project management and support services employed to implement the project
- Number of citizen reports of drug activity received by DART
- Number of drug houses and drug distribution operations closed
- Number of property owners trained on drug activity recognition
- Number of buy / bust / reverse sting operations coordinated with Patrol officers, community police, and prosecutors
- Number of property fire hazard and building code inspections completed, and number of notifications of drug activity made to property owners
- Number of community organizations given drug awareness presentations or training
- Other major work efforts and activities performed under auspices of this project

The grantee is required to submit quarterly Narrative Status Reports on this project. Status reports should describe work completed and work in progress, as well as any impediments preventing the project from being successfully completed at the end of the contract period.

FUNDING: JAG

Missouri State Highway Patrol - Rural Crimes Investigative Unit: This continued project supports Missouri State Highway Patrol with the employment of ten criminal investigators and two civilian criminal intelligence analysts. The goal of this program is to maximize statewide coverage by dispersing criminal investigators in six regional geographic areas and centrally locating unit's crime analysts in Jefferson City. This project is to investigate rural crime incidents and to provide assistance to other law enforcement agencies with their investigations of these crimes. This goal will be achieved by completing two objectives 1) Increase personnel assigned to the rural crimes investigation unit by five percent; and 2) Increase the number investigations in fiscal year 13 as compared to prior fiscal year.

EVALUATION DESIGN: The grantee will be evaluated on the following criteria:

- Overall project management and support services employed to implement the project
- Number of rural crime incidents handled by unit in fiscal years 11 and 12, and percent change in number of incidents between years
- Number of rural crime incidents worked in conjunction with other law enforcement agencies
- Number of arrests made as a result of rural crime investigations in fiscal years 11 and 12
- Type and value of property recovered as a result of convictions of offenders arrested from rural crime investigations
- Number of criminal investigators and criminal intelligence analysts assigned to rural crime unit before and after project
- Other major work efforts and activities performed under auspices of project

The grantee is required to submit quarterly Narrative Status Reports on this project. Status reports should describe work completed and work in progress, as well as any impediments preventing the project from being successfully completed at the end of the contract period.

FUNDING: STATE RECOVERY-JAG

Missouri State Highway Patrol - State Helicopter Project: This project continued supports Missouri State Highway Patrol's purchase of a new helicopter and helicopter flight simulator to train pilots for normal and emergency situations. This helicopter will be deployed to situations throughout the state and the flight simulator will provide training services to the MSHP and other law enforcement agencies. The goal of this program is to increase the Missouri State Highway Patrol's capability to provide dedicated airborne assets to public safety incidents that threaten life, welfare, and property in Missouri. This goal will be achieved by completing three objectives 1) Provide search and rescue missions upon request within three months of acquisition of helicopter; 2) Enhance citizens and officers safety by providing helicopter pilots' use of live video downlinks and moving maps; 3) Provide helicopter training to law enforcement agencies to ensure pilot safety.

EVALUATION DESIGN: The grantee will be evaluated on the following criteria:

- Overall project management and support services employed to implement the project
- Timely acquisition, installation, and implementation of new Patrol helicopter and helicopter flight simulator
- Number of trainees, agencies, and hours of training provided on helicopter flight simulator
- Number of helicopter flights and flight hours logged to search and rescue operations, criminal investigations, man hunts, and other public safety incidents
- Number of hours of maintenance provided for upkeep of helicopter
- Other major work efforts and activities performed under auspices of project

The grantee is required to submit quarterly Narrative Status Reports on this project. Status reports should describe work completed and work in progress, as well as any impediments preventing the project from being successfully completed at the end of the contract period.

FUNDING: STATE RECOVERY-JAG

Multi-Jurisdictional Drug Task Forces

- Adair County North Missouri (NOMO) Drug Task Force
- Audrain County East Central Drug Task Force (ECDTF)
- Barry County Southwest Missouri Drug Task Force (ECDTF)
- Bridgeton City Municipal Enforcement Group Against Drug Abuse (MEGADA)
- Buchanan County Drug Strike Force
- Camden County Lake Area Narcotics Enforcement Group (LANEG)
- Clay County Clay County Drug Force
- Cole County Mid-Missouri Unified Strike Team and Narcotics Group (MUSTANG)

- Farmington City Mineral Area Drug Task Force (MADTF)
- Franklin County Narcotics Enforcement Unit
- Greene County Combined Ozarks Multi-Jurisdictional Enforcement Team (COMET)
- Grundy County NITRO Task Force
- Jackson County Multi-Jurisdictional Task Force
- Jasper County Drug Task Force
- Jefferson County Municipal Enforcement Group
- Kansas City Multi-Jurisdictional Task Force
- Lafayette County Narcotics Unit
- Monroe City Northeast Missouri (NEMO) Narcotics Task Force
- Morgan County Mid-Missouri Multi-Jurisdictional Drug Task Force
- Pemiscot County Bootheel Drug Task Force
- Platte County Multi-Jurisdictional Enforcement Group (PCMEG)
- Poplar Bluff City Southeast Missouri (SEMO) Drug Task Force
- St. Charles County Regional Drug Task Force (SCCRDTF)
- St. Louis City Metro Multi-Jurisdictional Undercover Drug Program
- St. Louis County Multi-Jurisdictional Drug Task Force
- Vernon County Community Narcotics Enforcement Team (CNET)
- West Plains City South Central Drug Task Force

FUNDING: JAG and RECOVERY-JAG

The above grantees are required to submit quarterly Drug Task Force Status Reports on these projects. The report format is as follows:

Drug Task Force Status Report

Instructions		
	report should correspond to activities occurring within the reporting	a period
Do not duplicate statistical data that has been reported b		
Note: the following sections of the report are formatted a 1) Organization 2) Investigations/Cases 3) Arrest Breakdown 4) Drug Purchases and Free Samples 5) Informant Expenses 6) Search Warrants 7) Methamphetamine Drug Labs The following sections of the report are formatted as dec 1) Free Sample Breakdown 2) Marijuana Eradicated 3) Drug Seizure Breakdown Enter data accordingly. If you receive an error in the form Organization Indicate the total number of law enforcement agencies of period. Number of agencies	s integers and therefore require whole numbers (with the exception imals to allow for fractions of a whole number: natting of a decimal field, just insert a decimal behind the number. comprising the multi-jurisdictional task force as well as any others p	For example, the value of 1 would be entered as 1.0.
	art-time and full-time) comprising the multi-jurisdictional task force	during the reporting period.
Number of officers Part Time	s Full Time	
	- Jen mine	
Investigations/Cases		
Number of active investigations/cases at beginning of the quarter Number of new investigations/cases initiated this quarter		
Number of cases disposed this quarter		
Number cases with evidence submitted		
to a State Crime Lab		
Arrests		
Total number of persons arrested for one or more drug offenses		
Arrest Breakdown		
Based on the total number of arrests indicated above, pr exceed the total number of persons arrested.	ovide the total number of charges associated with each arrest for v	which the individual was picked up. Total charges must equal or
Row	Paraphernalia/Possession	Sales/Manufacture
Marijuana		
Cocaine		
Crack Cocaine		
Methamphetamine		
Heroin/Opiates		
Hallucinogens - LSD		
Hallucinogens - PCP		
Paraphernalia		
Ecstasy		
Psuedoephedrine/Ephedrine		
Anhydrous Ammonia		
Other illicit drugs		

Arrest Breakdown - Other Drug	s					
If you identified an arrest for "other" illicit dr	ugs, please list the type o	f drug for which the arm	est was made. If reporting	multiple "other" arrest	s, provide the arrest count	with each type of drug.
				~		
				~		
Drug Purchases and Free Samp	les					
Number of drug buys ma	de					
Dollar value of drug bu	\$0.00					
Number of reverse drug buys ma	de					
Dollar value of reverse drug bu	\$0.00					
Number of free samples receiv	ed					
Dollar value (estimate) of dru						
received from free samples, based local street value at time receiv						
Drug Purchase and Free Sampl						
Based on the numbers identified above, pro Enter the suspected drug type; do not wait f	vide the quantities and typ or scientific lab examinati	pes of drugs acquired i on results.	hrough drug buys, revers	e drug buys, and free	samples received during th	e reporting period.
Based on the numbers identified above, pro Enter the suspected drug type; do not wait f Row	vide the quantities and typ or scientific lab examinati Kilograms	pes of drugs acquired to on results. Pounds	hrough drug buys, revers Ounces	e drug buys, and free Grams	samples received during th Doses/Pills	e reporting period. Gallons
Enter the suspected drug type; do not wait f	or scientific lab examinati	on results.				
Enter the suspected drug type; do not wait f Row	or scientific lab examinati	on results.				
Enter the suspected drug type; do not wait f Row Marijuana	or scientific lab examinati	on results.				
Enter the suspected drug type; do not wait f Row Marijuana Cocaine	or scientific lab examinati	on results.				
Enter the suspected drug type; do not wait f Row Marijuana Cocaine Crack Cocaine	or scientific lab examinati	on results.				
Enter the suspected drug type; do not wait f Row Marijuana Cocaine Crack Cocaine Methamphetamine	or scientific lab examinati	on results.				
Enter the suspected drug type; do not wait f Row Marijuana Cocaine Crack Cocaine Methamphetamine Heroin/Opiates	or scientific lab examinati	on results.				
Enter the suspected drug type; do not wait f Row Marijuana Cocaine Crack Cocaine Methamphetamine Heroin/Opiates Hallucinogens - LSD	or scientific lab examinati	on results.				
Enter the suspected drug type; do not wait f Row Marijuana Cocaine Crack Cocaine Methamphetamine Heroin/Opiates Hallucinogens - LSD Hallucinogens - PCP	or scientific lab examinati	on results.				
Enter the suspected drug type; do not wait f Row Marijuana Cocaine Crack Cocaine Methamphetamine Heroin/Opiates Hallucinogens - LSD Hallucinogens - PCP Ecstasy	or scientific lab examinati	on results.				
Enter the suspected drug type; do not wait f Row Marijuana Cocaine Crack Cocaine Methamphetamine Heroin/Opiates Hallucinogens - LSD Hallucinogens - PCP Ecstasy Psuedoephedrine/Ephedrine	or scientific lab examinati	on results.				
Enter the suspected drug type; do not wait f Row Marijuana Cocaine Crack Cocaine Methamphetamine Heroin/Opiates Hallucinogens - LSD Hallucinogens - PCP Ecstasy Psuedoephedrine/Ephedrine Anhydrous Ammonia Other Drugs	Scientific lab examination Kilograms Image: Science of the sc	on results.				
Enter the suspected drug type; do not wait f Row Marijuana Cocaine Crack Cocaine Methamphetamine Heroin/Opiates Hallucinogens - LSD Hallucinogens - PCP Ecstasy Psuedoephedrine/Ephedrine Anhydrous Ammonia Other Drugs Free Sample Breakdown - Other	r Drugs	Pounds Pounds	Ounces	Grams	Doses/Pills	
Enter the suspected drug type; do not wait f Row Marijuana Cocaine Crack Cocaine Methamphetamine Heroin/Opiates Hallucinogens - LSD Hallucinogens - PCP Ecstasy Psuedoephedrine/Ephedrine Anhydrous Ammonia Other Drugs	r Drugs	Pounds Pounds	Ounces	Grams	Doses/Pills	
Enter the suspected drug type; do not wait f Row Marijuana Cocaine Crack Cocaine Methamphetamine Heroin/Opiates Hallucinogens - LSD Hallucinogens - PCP Ecstasy Psuedoephedrine/Ephedrine Anhydrous Ammonia Other Drugs Free Sample Breakdown - Other	r Drugs	Pounds Pounds	Ounces	Grams	Doses/Pills	
Enter the suspected drug type; do not wait f Row Marijuana Cocaine Crack Cocaine Methamphetamine Heroin/Opiates Hallucinogens - LSD Hallucinogens - PCP Ecstasy Psuedoephedrine/Ephedrine Anhydrous Ammonia Other Drugs Free Sample Breakdown - Other	r Drugs	Pounds Pounds	Ounces	Grams	Doses/Pills	
Enter the suspected drug type; do not wait f Row Marijuana Cocaine Crack Cocaine Methamphetamine Heroin/Opiates Hallucinogens - LSD Hallucinogens - PCP Ecstasy Psuedoephedrine/Ephedrine Anhydrous Ammonia Other Drugs Free Sample Breakdown - Other	r Drugs	Pounds Pounds	Ounces	Grams	Doses/Pills	
Enter the suspected drug type; do not wait f Row Marijuana Cocaine Crack Cocaine Methamphetamine Heroin/Opiates Hallucinogens - LSD Hallucinogens - PCP Ecstasy Psuedoephedrine/Ephedrine Anhydrous Ammonia Other Drugs Free Sample Breakdown - Other	r Drugs	Pounds Pounds	Ounces	Grams	Doses/Pills	
Enter the suspected drug type; do not wait f Row Marijuana Cocaine Crack Cocaine Methamphetamine Heroin/Opiates Hallucinogens - LSD Hallucinogens - PCP Ecstasy Psuedoephedrine/Ephedrine Anhydrous Ammonia Other Drugs Free Sample Breakdown - Other	r Drugs	Pounds Pounds	Ounces	Grams	Doses/Pills	
Enter the suspected drug type; do not wait f Row Marijuana Cocaine Crack Cocaine Methamphetamine Heroin/Opiates Hallucinogens - LSD Hallucinogens - PCP Ecstasy Psuedoephedrine/Ephedrine Anhydrous Ammonia Other Drugs Free Sample Breakdown - Other	r Drugs	Pounds Pounds	Ounces	Grams	Doses/Pills	
Enter the suspected drug type; do not wait f Row Marijuana Cocaine Crack Cocaine Methamphetamine Heroin/Opiates Hallucinogens - LSD Hallucinogens - PCP Ecstasy Psuedoephedrine/Ephedrine Anhydrous Ammonia Other Drugs Free Sample Breakdown - Other	r Drugs	Pounds Pounds	Ounces	Grams	Doses/Pills	
Enter the suspected drug type; do not wait f Row Marijuana Cocaine Crack Cocaine Methamphetamine Heroin/Opiates Hallucinogens - LSD Hallucinogens - PCP Ecstasy Psuedoephedrine/Ephedrine Anhydrous Ammonia Other Drugs Free Sample Breakdown - Other	r Drugs	Pounds Pounds	Ounces	Grams	Doses/Pills	

Informant Exper	nses				
	ctive informants paid				
Dollar valu	e expended on active				
	informants \$0.00				
earch Warrants	S				
Number of search	warrants applied for				
Number of search	warrants authorized				
Number of se	arch warrants served				
	arch warrants served				
	and/or paraphernalia seizures				
lumber of consent	t searches conducted	7			
licate the number o	f search warrants served in each	county of your jurisdiction:			
		sound of your juniouction.			
Antiinene Fredi				×	
licate the types of m	narijuana destroyed through eradic			×	
licate the types of m Row		ation operations. Pounds	Ounces	Grams	Plants
<i>licate the types of m</i> Row	narijuana destroyed through eradic		Ounces	Grams	Plants
dicate the types of m Row ild ultivated	narijuana destroyed through eradic		Ounces	Grams	Plants
licate the types of m Row Id Itivated	narijuana destroyed through eradic		Ounces	Grams	Plants
licate the types of m Row ild iltivated nsemilla	arijuana destroyed through eradic Kilograms		Ounces	Grams	Plants
licate the types of m Row Id Itivated Insemilla	arijuana destroyed through eradic Kilograms		Ounces	Grams	Plants
icate the types of m Row Id Itivated Isemilla Iethamphetami Number of meth	arijuana destroyed through eradic Kilograms	Pounds		Grams	Plants
licate the types of m Row Id Itivated I	harijuana destroyed through eradic Kilograms	Pounds		Grams	Plants
licate the types of m Row Id iltivated nsemilla Aethamphetami Number of meth	arijuana destroyed through eradic Kilograms	Pounds		Grams	Plants
licate the types of m Row Id iltivated nsemilla Aethamphetami Number of meth	arijuana destroyed through eradic Kilograms	Pounds		Grams	Plants
licate the types of m Row Id iltivated nsemilla Aethamphetami Number of meth	arijuana destroyed through eradic Kilograms	Pounds		Grams	Plants
dicate the types of m Row Ild ultivated nsemilla Methamphetami Number of meth	arijuana destroyed through eradic Kilograms	Pounds		Grams	Plants
dicate the types of m Row Ild ultivated nsemilla Methamphetami Number of meth	arijuana destroyed through eradic Kilograms	Pounds		Grams	Plants
dicate the types of m Row fild ultivated nsemilla Methamphetami Number of meth	arijuana destroyed through eradic Kilograms	Pounds		Grams	Plants
Row /ild ultivated insemilla Methamphetami Number of meth	arijuana destroyed through eradic Kilograms	Pounds		Grams	Plants
dicate the types of m Row fild ultivated nsemilla Methamphetami Number of meth	arijuana destroyed through eradic Kilograms	Pounds		Grams	Plants
dicate the types of m Row ild ultivated nsemilla Methamphetami Number of meth	arijuana destroyed through eradic Kilograms	Pounds			Plants
ticate the types of m Row ild ild iltivated nsemilla Number of meth dicate the number of	arijuana destroyed through eradic Kilograms	Pounds		Crams	Plants
iicate the types of m Row iid iid iitivated nsemilla Methamphetami Number of meth dicate the number of dicate the number of Drug Seizures Estimated do	arijuana destroyed through eradic Kilograms	Pounds		Grams	Plants

	a result of search warrants, co					
Row	Kilograms	Pounds	Ounces	Grams	Doses/Pills	Gallons
arijuana						
ocaine						
rack Cocaine						
ethamphetamine						
eroin/Opiates						
allucinogens - LSD						
Ilucinogens - PCP			6			
stasy						
uedoephedrine/Ephedrine						
hydrous Ammonia						
ther Drugs						
) Drug Seizure Breakdown - C	thor Druge					
				M		
Narrative				M		
larrative	interactionness and see 4-4	in the prior positions				
	e Department of Public Safety ence operation, which has not	to properly review and e yet resulted in arrests o	valuate the program. Fc r significant drug/asset s	or example, it might be seizures. Describe all s	appropriate to describe (wi pecial training programs c	thout confidential ompleted by task

Multi-Jurisdictional Cyber Crime Task Forces

- Boone County Boone County Sheriff's Department Cyber Crimes Task Force
- Clayton City Regional Computer Crime Education and Enforcement Group (RCCEEG)
- Dent County South Central Missouri Crime Task Force
- Independence City NE Jackson County Cyber Crimes Working Group Against Internet Crime
- Joplin City Southwestern Missouri Cyber Crime Task Force
- Kirksville City Regional Computer Crime Unit
- Malden City Tri-County Cyber Crime Task Force Initiative
- Missouri Department of Social Services/STAT Operation Cyber-Safe
- Missouri State Highway Patrol Digital Forensic Investigative Unit
- Platte County Western Missouri Cyber Crimes Task Force
- Poplar Bluff City Southeast Missouri (SEMO) Cyber Crimes Task Force
- Springfield City 2013 Internet Cyber Crime Initiative
- St. Charles County Internet Crimes Against Children
- St. Louis County St. Louis County Special Investigations Unit
- Stone County Tri-Lakes Regional Internet Crimes Task Force

FUNDING: MJCCG

The above grantees are required to submit quarterly Cyber Crime Task Force Status Reports on this project. The report format is as follows:

Cyber Crime Task Force Status Report

Dut-of-State Agencies	Instructions	
Prevention	Unless noted otherwise, all data supplied on this	quarter report should correspond to activities occurring within the reporting period.
picose be total number of law enforcement agencies comprising the multi-jurisdictional task force as well as any others participating in task force work activities during the reporting period. Number of agencies Interference Number of adencies Interference Number of adencies Interference Number of adencies Interference Int	Do not duplicate statistical data that has been re	ported by another agency!
picose be total number of law enforcement agencies comprising the multi-jurisdictional task hore as well as any others participating in task horee work activities during the reporting period. Number of agencies Interference Interference Number of agencies Interference Interference <		
period indicate the total number of has enforcement of loces (just time and hill time) comprising the multi-jurisdictional task force during the reporting period indicate the total number of time enforcement of loces (just time and hill time) comprising the multi-jurisdictional task force during the reporting period indicate the total number of time enforcement of loces (just time and hill time) comprising the multi-jurisdictional task force during the reporting period indicate the total number of time enforcement of loces (just time and hill time) comprising the multi-jurisdictional task force during the reporting period indicate the total number of indicates indicated this quarter indicate the total number of numestigation/cases indicated this quarter indicated the endemoter of numestigation/cases indicated this quarter indicated the comprise of time endemoter of the regords during the quarter indicate the total number of investigation/cases Referred indicate the total number of investigation/cases indicated the comprise of the endemoter of the regords during the quarter indicate the total number of investigation/cases nume the total comprise of the period genery. If you during the indicates the total numestigation/cases hear neterned to an "other" segnery, please tilt the type of agency. If you during the relative tase hear neterned to an "other" segnery, please tilt the type of agency. If you during the relative tase hear neterned to an "other" segnery, please tilt the type of agency. If you during the relative tase hear neterned to an "other" segnery, please tilt the type of agency. If you during the relative tase hear neterned to an "other" segnery, please tilt the type of agency. If you during the relative tase hear neterned to an "other" segnery, please tilt the type of agency. If you during the relative tase hear neterned to an "other" segnery, please tilt the type of agency. If you during the relative tase hear neterned to an "other" segnery, please tilt the type of agency. If you during		
helace the total number of law enforcement of lives (part-line and full-line) comprising the multi-juriadicional task force during the reporting period. Index of utilizes interime Interime <td>period.</td> <td>encies comprising the multi-jurisdictional task force as well as any others participating in task force work activities during the reporting</td>	period.	encies comprising the multi-jurisdictional task force as well as any others participating in task force work activities during the reporting
Number of offices Part-line Funders Statistical periods	Number of agencies	
Investigations/Cases Investigation/Cases Investigation/Cases Investigation/Cases Investigation/Cases Investigation/Cases Investigation/Cases Investigation/Cases <	Indicate the total number of law enforcement offi	cers (part-time and full-time) comprising the multi-jurisdictional task force during the reporting period.
Number of active investigations/cases Number of new investigations/cases Number of new investigations/cases Number of cases disposed this quarter Investigations/Cases Referred Investigations/Cases Referred - Other Investigations/Cases Referred - Other Investigations/Cases Referred - Other Investigations/Cases Referred - Other Invo investigations/Cases was referred to an "other" agency, please fist the type of agency. If you did not stendify an investigation/case being referred to an "other" agency, please fist the type of agency. If you did not stendify an investigation/case being referred to an "other" agency, please fist the type of agency. If you did not stendify an investigation/case being referred to an "other" agency please fist the type of agency. If you did not stendify an investigation/case being referred to an "other" agency please fist the type of agency. If you did not stendify an investigation/case being referred to an "other" agency please fist the type of agency. If you did not stendify an investigation/case being referred to an "other" agency please fist the type of agency field agency in the type of agency field agency f		Part-Time Full-Time
Number of active investigations/cases Number of new investigations/cases Number of new investigations/cases Number of cases disposed this quarter Investigations/Cases Referred Investigations/Cases Referred - Other Investigations/Cases Referred - Other Investigations/Cases Referred - Other Investigations/Cases Referred - Other Invo investigations/Cases was referred to an "other" agency, please kist the type of agency. If your dd not identify an investigation/case being referred to an "other" agency, please kist the type of agency. If your dd not identify an investigation/case being referred to an "other" agency, please kist the type of agency. If your dd not identify an investigation/case being referred to an "other" agency in gency	Investigations/Cases	
Number of cases disposition (cases) Number of cases disposition (cases) TopReports Received from Outside Persons Number of tips or reports received from Investigations/Cases Referred Investigations/Cases Referred to an "other" agency, please list the lype of agency. If you did not identify an investigation/case was referred to an "other" agency, please list the lype of agency. If you did not identify an investigation/case was referred to an "other" agency, please list the lype of agency. If you did not identify an investigation/case was referred to an "other" agency, please list the lype of agency. If you did not identify an investigation/case was referred to an "other" agency, please list the lype of agency. If you did not identify an investigation/case was referred to an "other" agency, please list the lype of agency. If you did not identify an investigation/case was referred to an "other" agency, please list the lype of agency. If you did not identify an investigation/case was referred to an "other" agency identifies a did not identify an investigation/case was referred to an "other" agency identifies advice did not identify an investigation/case was referred to an "other" agency identifies advice did not identify an investigation/case was referred to an "other" agency identifies advice did not identify an investigation/case was referred to an "other" agency i	Number of active investigations/cases	
Induction Total Investigations/Cases Referred Investigations/Cases Referred to an 'other' agency: please list the type of agency. If you ddn not identify an investigation/case being referred to an 'other' agency: please list the type of agency. If you ddn not identify an investigation/case being referred to an 'other' agency: please list the type of agency. If you ddn not identify an investigation/case being referred to an 'other' agency: please list the type of agency. If you ddn not identify an investigation/case being referred to an 'other' agency: please list the type of agency. If you ddn not identify an investigation/case being referred to an 'other' agency: please list the type of agency. If you ddn not identify an investigation/case being referred to an 'other' agency: please list the type of agency. If you ddn not identify an investigation/case being referred to an 'other' agency: please list the type of agency. If you ddn not identify an investigation/case being referred to an 'other' agency: please list the type of agency agency investigation/case being referred to an 'other' agency: please list the type of agency agency investigation/case being referred to an 'other' agency: please list the type of agency agency investigation/case being referred to an 'other' agency investigation/case being referred to an 'other' agency: please list the type	Number of new investigations/cases	
Number of tips or reports received from Investigations/Cases Referred Indexet the number of investigations/cases initiated but referred to other agencies during the quarter Row Total Other In-State Agencies Dut-of-State Agencies Duter Countries ederal Agencies Duter Countries ederal Agencies Duter Countries ederal Agencies Duter Countries Protestigations/Cases Referred - Other From Countries and investigation/case was referred to an "other" agency: please list the type of agency. If you did not identify an investigation/case being referred to an "other" agency: please list the type of agency. If you did not identify an investigation/case being referred to an "other" agency: please list the type of agency. If you did not identify an investigation/case being referred to an "other" agency: please list the type of agency. If you did not identify an investigation/case being referred to an "other" agency: please list the type of agency. If you did not identify an investigation/case being referred to an "other" agency: please list the type of agency. If you did not identify an investigation/case being referred to an "other" agency: please list the type of agency. If you did not identify an investigation/case being referred to an "other" agency: please list the type of agency is		
Number of tips or reports received from Investigations/Cases Referred Indexet the number of investigations/cases initiated but referred to other agencies during the quarter Row Total Other In-State Agencies Dut-of-State Agencies Duter Countries ederal Agencies Duter Countries ederal Agencies Duter Countries ederal Agencies Duter Countries Protestigations/Cases Referred - Other From Countries and investigation/case was referred to an "other" agency: please list the type of agency. If you did not identify an investigation/case being referred to an "other" agency: please list the type of agency. If you did not identify an investigation/case being referred to an "other" agency: please list the type of agency. If you did not identify an investigation/case being referred to an "other" agency: please list the type of agency. If you did not identify an investigation/case being referred to an "other" agency: please list the type of agency. If you did not identify an investigation/case being referred to an "other" agency: please list the type of agency. If you did not identify an investigation/case being referred to an "other" agency: please list the type of agency. If you did not identify an investigation/case being referred to an "other" agency: please list the type of agency is		
outsignations/Cases Referred Investignations/Cases Referred Row Total Other In-State Agencies	Tips/Reports Received from Outsid	le Persons
Indicate the number of investigations/cases initiated but referred to other agencies during the quarter Row Total Other In-State Agencies	Number of tips or reports received from outside persons during reporting period	
Indicate the number of investigations/cases initiated but referred to other agencies during the quarter Row Total Other Other In-State Agencies Out-of-State Agencies Out-of-State Agencies Other Countries Federal Agencies Other Protesticgations/cases Referred - Other Investigation/case Neeferred to an "other" agency, please list the type of agency. If you did not identify an investigation/case being referred to an "other" agency, puese list the type of agency. If you did not identify an investigation/case being referred to an "other" agency, puese list the type of agency. If you did not identify an investigation/case being referred to an "other" agency, puese list the type of agency. If you did not identify an investigation/case being referred to an "other" agency, puese list the type of agency. If you did not identify an investigation/case being referred to an "other" agency, puese list the type of agency. If you did not identify an investigation/case being referred to an "other" agency, puese list the type of agency. If you did not identify an investigation/case being referred to an "other" agency, puese list the type of agency. If you did not identify an investigation/case being referred to an "other" agency, puese list the type of agency. If you did not identify an investigation/case being referred to an "other" agency, puese list the type of agency is a gency agency agenc	Investigations/Cases Referred	
Other In-State Agencies Out-of-State Agencies Other Countries Federal Agencies Other Other Other Investigations/Cases Referred - Other If you identified an investigation/case was referred to an "other" agency, please list the type of agency. If you did not identify an investigation/case being referred to an "other" agency, put NA If you identified an investigation/case was referred to an "other" agency, please list the type of agency. If you did not identify an investigation/case being referred to an "other" agency, put NA If you identified an investigation/case was referred to an "other" agency please list the type of agency. If you did not identify an investigation/case being referred to an "other" agency, put NA If you identified an investigation/case was referred to an "other" agency please list the type of agency. If you did not identify an investigation/case being referred to an "other" agency, put NA If you identified an investigation/case was neferred to an "other" agency please list the type of agency. If you did not identify an investigation/case being referred to an "other" agency please list the type of agency. If you did not identify an investigation/case being referred to an "other" agency please list the type of agency is a set of type of agency age	Indicate the number of investigations/cases initia	ted but referred to other agencies during the quarter
Out-of-State Agencies Other Countries Federal Agencies Other Investigations/Cases Referred - Other Ir you identified an investigation/case was referred to an "other" agency, please list the type of agency. If you did not identify an investigation/case being referred to an "other" agency, put NA For ensise Examinations Each hard drive examined shall count as one exam. All other media regardless of size or type (per case) will count as one additional exam. Number of forensic examinations		Row Total
Other Countries E-ederal Agencies Other Investigations/Cases Referred - Other If you identified an investigation/case was referred to an "other" agency, please list the type of agency. If you did not identify an investigation/case being referred to an "other" agency, put NA. For ensice Examinations Each hard drive examined shall count as one exam. All other media regardless of size or type (per case) will count as one additional exam. Number of forensice examinations	Other In-State Agencies	
Federal Agencies Other Investigations/Cases Referred - Other If you identified an investigation/case was referred to an "other" agency, please list the type of agency. If you did not identify an investigation/case being referred to an "other" agency, put NA. For ensice Examinations Each hard drive examined shall count as one exam. All other media regardless of size or type (per case) will count as one additional exam. Number of forensic examinations		
Other Investigations/Cases Referred - Other If you identified an investigation/case was referred to an "other" agency, please list the type of agency. If you did not identify an investigation/case being referred to an "other" agency, put NA. Image: Comparison of the comparison of		
Investigations/Cases Referred - Other If you identified an investigation/case was referred to an "other" agency, please list the type of agency. If you did not identify an investigation/case being referred to an "other" agency, put NA.		
If you identified an investigation/case was referred to an "other" agency, please list the type of agency. If you did not identify an investigation/case being referred to an "other" agency, put NA.	Other	
NA.	Investigations/Cases Referred - Oth	ner
Forensic Examinations Each hard drive examined shall count as one exam. All other media regardless of size or type (per case) will count as one additional exam. Number of forensic examinations	If you identified an investigation/case was referre	
Forensic Examinations Each hard drive examined shall count as one exam. All other media regardless of size or type (per case) will count as one additional exam. Number of forensic examinations	N/A.	
Each hard drive examined shall count as one exam. All other media regardless of size or type (per case) will count as one additional exam. Number of forensic examinations		
Each hard drive examined shall count as one exam. All other media regardless of size or type (per case) will count as one additional exam. Number of forensic examinations		
Each hard drive examined shall count as one exam. All other media regardless of size or type (per case) will count as one additional exam. Number of forensic examinations		
Each hard drive examined shall count as one exam. All other media regardless of size or type (per case) will count as one additional exam. Number of forensic examinations		
Each hard drive examined shall count as one exam. All other media regardless of size or type (per case) will count as one additional exam. Number of forensic examinations		
Each hard drive examined shall count as one exam. All other media regardless of size or type (per case) will count as one additional exam. Number of forensic examinations		
Each hard drive examined shall count as one exam. All other media regardless of size or type (per case) will count as one additional exam. Number of forensic examinations		
Each hard drive examined shall count as one exam. All other media regardless of size or type (per case) will count as one additional exam. Number of forensic examinations		× ·
Each hard drive examined shall count as one exam. All other media regardless of size or type (per case) will count as one additional exam. Number of forensic examinations		
Number of forensic examinations		
	Forensic Examinations	
		cam. All other media regardless of size or type (per case) will count as one additional exam.

Encode Encoded and Annual A	
Forensic Examinations Breakdown	
Purpose of above mentioned forensic examinations conducted during reporting period. The total purposes of forensic examinations should equal or exc examinations performed. Click the "Help" icon at the top of the webpage for definitions of the following offenses.	eed the total number of forensic
Row	Total
Distribution/Receipt of Child Pornography	
Possession of Child Pornography	
Production of Child Pornography	
Child Solicitation/Enticement	
Sexual Exploitation of a Minor	
Child Trafficking	
Child Prostitution	
Furnishing Pornographic Materials to Minors	
Failure to Register as a Sex Offender	
Child Molestation	
Sexual Abuse of a Child	
Statutory Rape/Sodomy of a Child	
Other	
Forensic Examinations Breakdown - Other	
If you identified a forensic examination as an "other", please identify the purpose of the forensic examination. If you did not identify a forensic examination	ion as an "other", put N/A.
<u>^</u>	
Cell Phone Analysis	
Number of cell phone analyses performed during the quarter	
Arrest Activity	
Number of persons arrested for one or more cyber crime offenses during the	
quarter	
Arrest Activity Breakdown Offenses for which the above mentioned persons were arrested during the quarter. The total type of arrests should equal or exceed the total number of a	arrests indicated above. Click the
"Help" icon at the top of the webpage for definitions of the following offenses.	
Row	Total
Distribution/Receipt of Child Pornography	
Possession of Child Pornography	
Production of Child Pornography	
Child Solicitation/Enticement	
Sexual Exploitation of a Minor	
Child Trafficking	
Child Prostitution	
Furnishing Pornographic Materials to a Minor	
Failure to Register as a Sex Offender	
Child Molestation	
Sexual Abuse of a Child	
Statutory Rape/Sodomy of a Child	
Other	
	·

Arrest Activity Breakdown - Other	
If you identified an arrest as "other", please identify	the reason for the arrest. If you did not identify an arrest as "other", put N/A.
Child Mating	
Child Victims Number of child victims identified during the quarter	
Search Warrants/Visits	
Number of search warrants applied for during the quarter	
Number of search warrants authorized	
during the quarter	
during the quarter	
resulting in cyber crime seizures	
Number of "knock and talks" performed during the quarter	
Court Activity	
Number of subpoenas served during the	
Row Businesses General Public	r of attendees for each category listed below. Click the "Help" icon at the top of the webpage for examples of each category. Number Provided Number of Attendees
Law Enforcement Agencies	
Schools	
Training	
To complete this section, you must first save the fo List all trainings attended during the reporting period Course/Training Name* # of Officers Attended Synopsis of Training	prm. Then scroll down and click the Add button. I as a result of MJCCG grant funding. Do not mention trainings attended as a result of non-grant monies!
Narrative	
Describe all other work activities or areas of interes	st/concern not reported in the sections above.

Prosecution and Court Programs

The following programs are funded from the JAG Program funding opportunity for the 2012/2013 fiscal year:

St. Louis City - Domestic and Sexual Abuse Investigation Project: This project continues support of a domestic and sexual abuse investigator to work with the St. Louis Attorney's Office. The investigator will continue to work with two primary Domestic Violence Attorneys and Victim Advocate Caseworkers. This project focuses on 1) personal service of victims by the investigator who will assure the sharing of resource information and available support thus encouraging participation and subsequently reducing the number of cases dismissed for failure to prosecute, and 2) enhanced investigation, evidence, and trial preparation for prosecution.

EVALUATION DESIGN: The grantee will be evaluated on the following criteria:

- Overall project management, training, and services employed to support the project
- Number of domestic violence cases investigated by the St. Louis City Domestic and Sexual Abuse Investigator and prosecuted by the Circuit Attorney Office's Domestic Violence/Sex Crimes Unit
- Rate of change in domestic violence cases prosecuted compared to a like period prior to the grant project
- Number of non-domestic violence cases investigated and prosecuted by the domestic violence team
- Number of domestic violence victims provided information of support services
- Hours expended on domestic violence investigation, evidence collection, and trial preparation
- Other major work effort and activities performed under auspices of the project

The grantee is required to submit quarterly Narrative Status Reports on this project. Status reports should describe work completed and work in progress, as well as any impediments preventing the project from being successfully completed at the end of the contract period.

FUNDING: JAG

Prevention and Education Programs

The following programs are funded from the JAG Program funding opportunity for the 2012/2013 fiscal year:

Missouri Department of Natural Resources - Clandestine Drug Laboratory Collection Station: This continuing project supports the Department of Natural Resources, Environmental Services Program in responding to methamphetamine clandestine laboratory clean-up requests. The goal of this project is to increase safety and reduce risk of injury to the staff, the public, and the environment exposed to clandestine laboratories. This goal will be achieved by completing three objectives: 1) Provide proper supplies and reference material to Missouri law enforcement, fire service, and other emergency response officials; 2) Provide supplies for processing and disposal of clandestine drug lab materials to clandestine drug laboratory collection stations; and 3) Provide on-site responses to clandestine methamphetamine laboratory incidents, when requested by law enforcement, fire station, and other emergency officials.

EVALUATION DESIGN: The grantee will be evaluated on the following criteria:

- Overall project management, training, and services employed to support the project
- Amount and type of supplies purchased specifically to reduce methamphetamine laboratory related injuries of emergency responders
- Number of injury and non-injury related laboratory incidents responded to
- Amount and type of supplies purchased specifically for processing and disposal of clandestine drug laboratory materials from clandestine drug laboratory collection stations
- Number of requests for on-site assistance to clandestine methamphetamine laboratory incidents by type of requestor (law enforcement, fire service, and other emergency response officials)
- Number of on-site responses to requests for assistance to clandestine methamphetamine laboratory incidents, by type of requestor (law enforcement, fire service, and other emergency response officials)
- Other major work effort and activities performed under auspices of the project

The grantee is required to submit quarterly Narrative Status Reports on this project. Status reports should describe work completed and work in progress, as well as any impediments preventing the project from being successfully completed at the end of the contract period.

FUNDING: JAG

Corrections and Community Corrections Programs

No projects are being funding under this purpose area during the 2012/2013 funding period.

Drug Treatment Programs

The following program is funded from the JAG Program funding opportunity for the 2012/2013 fiscal year:

Stone County Prosecuting Attorney - Drug / Alcohol Offender Program: This new project supports the Stone County Prosecuting Attorney's office response to offenders and multiple offenders of drug or alcohol related charges. The goal of this project is to address the gap in the current prosecution/treatment model for alcohol/drug offenders. This goal will be achieved by completing three objectives: 1) Provide a drug court to process serious drug offenders; 2) Enhance disposed drug offenders' probation through a combination of probation and parole; and 3) Provide monitoring and supervision through the prosecutor's office.

EVALUATION DESIGN: The grantee will be evaluated on the following criteria:

- Overall project management, training, and services employed to support the project
- Timely implementation of Stone County drug court
- Number of drug / alcohol offenders participating in drug court
- Number of offenders successfully completing drug court
- Number of drug test given and percent of positive test results
- Number of cases monitored by prosecutor's office as part of this program
- Other major work efforts and activities performed under auspices of project

The grantee is required to submit quarterly Narrative Status Reports on this project. Status reports should describe work completed and work in progress, as well as any impediments preventing the project from being successfully completed at the end of the contract period.

FUNDING: JAG

Planning, Evaluation, And Technology Improvement Programs

The following programs are funded from the JAG Program funding opportunity for the 2012/2013 fiscal year:

Missouri State Highway Patrol (MSHP) - Administrative Data Analysis & Problem Identification Program: This continuing project involves establishing a series of policies, procedures, systems, and reporting recommendations. The State of Missouri will effectively manage the JAG and Recovery-JAG Programs by analyzing drug and violent crime environments in the State; assessing effectiveness of existing programs; and offering data and interpretive analysis support for development of new programs. The MSHP, coordinating their activities with DPS's CJ/LE Program staff, will complete the following project goals: 1) Provide base-line information to properly assess Missouri's illicit drug and violent crime problems; 2) Support successful administration of Missouri's JAG and Recovery-JAG Programs by providing needed research, evaluation, and data processing services; 3) Develop and implement Missouri's UCR data collection application and output report application; and 4) Enhance capabilities of Missouri's criminal justice information systems in supporting statewide illicit drug and violent crime problems and grant administration.

EVALUATION DESIGN: The grantee will be evaluated on the following criteria:

- Overall project management, training, and support services employed to implement the project.
- Assistance provided in successful development and/or modification of Missouri's drug and violent crime strategy required under the JAG and Recovery-JAG Program including, but not limited to, conducting a statewide illicit drug and violent crime problem analysis and developing an annual grant report
- Number of research services provided to DPS, Missouri criminal justice authorities, and other public officials
- Assistance provided in development and implementation of evaluation criteria and information systems for programs supported under the JAG and Recovery-JAG Programs. Publication of a report describing all approved evaluation designs
- Technical assistance provided in maintenance of UCR summary-based information system input, file maintenance, and output software
- Technical assistance provided for UCR training and report requirements, quality assurance reviews/audits, and assistance to local agencies in reporting procedures
- Number of seminars and conferences attended in support of the JAG and Recovery-JAG Programs
- Other major work effort and activities performed under auspices of this project

The grantee is required to submit quarterly Narrative Status Reports on this project. Status reports should describe work completed and work in progress, as well as any impediments preventing the project from being successfully completed at the end of the contract period.

FUNDING: JAG

Missouri Department of Corrections - Enhancing Safety in DAI: This continued project is intended for the acquisition of UHF and VHF base stations, hand-held radios, and desktop consoles for 14 institutions to replace and improve outdated radio systems. The goals of this project include: 1) to improve institutional security, 2) ensure compliance with FCC narrowband regulations, and 3) improve public safety by allowing radio interoperability with outside law enforcement agencies. These goals will be achieved by the following objectives: 1) ensuring the department institutions have radio systems compliant with FCC mandates, 2) decreasing incidents of equipment failure, 3) decreasing dead spots in identified institutions, and 4) ensuring staff have the ability to communicate with other institutions and other law enforcement agencies.

EVALUATION DESIGN: The grantee will be evaluated on the following criteria:

- Overall project management, training, and services employed to support the project
- Timely acquisition, installation, and implementation of new radio systems
- Number of incidents of equipment failure
- Number of dead spots in department institutions
- Amount and type of equipment / technology installed and training manuals provided
- Number of training hours provided to operators of the radio systems

• Other major work efforts and activities performed under auspices of project

The grantee is required to submit quarterly Narrative Status Reports on this project. Status reports should describe work completed and work in progress, as well as any impediments preventing the project from being successfully completed at the end of the contract period.

FUNDING: STATE RECOVERY-JAG

<u>Crime Victim and Witness Programs</u>

No projects are being funding under this purpose area during the 2012 / 2013 funding period.

Crime Laboratory Projects

Although not funded from the Edward Byrne Memorial Justice Assistance Grant (JAG) program, Missouri crime laboratories are included in this report because analysis of evidence is a key to the successful prosecution of drug offenders. In addition, data collected from crime laboratories can be an invaluable resource for analyzing Missouri's illicit drug problem. Several crime laboratories receive funding from the state-funded Missouri Crime Lab Upgrade Program (MCLUP) grant administered by the DPS - CJ/LE Program. These grants provide state-of-the-art equipment, supplies, and manpower to regional crime labs throughout the state to reduce backlogs and increase turnaround in the analysis of evidence.

A full statistical summary of Crime Laboratory accomplishments from FY12 is provided in attachment B of this report.

A listing of Missouri Crime Laboratories and their funding source follows. The anticipated achievements of crime laboratories receiving MCLUP grant funding are then described in detail.

Independence Police Department: This project supports the purchase of equipment that will be used daily in the Independence Crime Laboratory for drug and other analyses. Purchased equipment includes a Krimesite Imager Master RUVIS Kit, Black Talon Stabilizer, and training certification course. Supply items include one capillary column.

The RUVIS Kit contains both Krimesite Imager and the Cyclops Imager. This technology locates latent fingerprints without touching or altering the latent fingerprint. The Black Talon Stabilizer is used to provide the correct lens-to-subject distance for viewing and photography capture. Last the one eight-hour training certification course is an investment toward getting the most service and benefit from the Krimesite Imager RUVIS kit.

The items mentioned above will improve the Independence Missouri Crime Laboratory's ability to provide quality services to the citizens of the community and will be used for many years.

Kansas City Police Department: This project will support supplies and contractual services funding lost to severe budget shortfalls of the Kansas City Crime Laboratory.

The crime laboratory has identified several areas in personnel and supplies without a funding source that will be removed from the upcoming budget. If these areas are not funded, the productivity, efficiency and the effectiveness of the entire crime laboratory would be affected in a negative manner. For this reason, the Kansas City Crime Laboratory is seeking funding sources to supplement this deficit to maintain the current level of quality service that is provided.

Other items include memberships in professional societies that promote an exchange of information.

Missouri State Highway Patrol (MSHP): This project supports the purchase of new equipment, maintenance and/or consumables utilized during the analysis of evidence. The Missouri State Highway Patrol provides analysis of evidence submitted by law enforcement agencies from all areas of the state. This evidence may be examined at any one of the eight (8) laboratories operated by the Patrol. The MCLUP funds are used to purchase new equipment, maintenance and/or consumables utilized during the analysis of evidence. Missouri State Highway Patrol Crime Laboratory Division provides analysis of evidence submitted by law enforcement agencies from all areas of our state. Lastly, the grant money will be utilized to purchase a vast array of consumable lab supplies used daily by MSHP crime lab personnel (latex gloves, disposable pipettes, chemicals, reagents, culture tubes, vials, etc...) in performance of their duties.

St. Charles County Sheriff's Office: This project is a crime laboratory upgrade program for the employment of a forensic scientist for the overall existing level of forensic services provided by the St. Charles County Sheriff's Department Criminalistics Laboratory.

St. Louis Metropolitan Police Department: This project supports the employment of personnel for the drug chemistry section and purchase and upgrade of laboratory equipment that will increase the analytical capacity of the St. Louis Metropolitan Crime Laboratory. Equipment such as powered mobile shelves to house fingerprint cards is needed for the Latent unit. Also Kardex units are in need of being replaced and will be purchase with the grant money. New computer and software will be purchases to upgrade the computer systems.

The St. Louis Metropolitan Police Department also will purchase computers to replace its old computers. The crime laboratory will purchase new Kardex filing units and will upgrade video surveillance cameras both inside and on the exterior of the laboratory.

St. Louis County Police Department: This project supports the St. Louis County Crime Laboratory that provides forensic services to the over one million citizens of St. Louis County. The laboratory provides support and forensic services to the unincorporated areas of St. Louis County and to the 91 municipalities and 56 law enforcement agencies within St. Louis County. Additionally, the laboratory provides forensic services to any federal law enforcement agency conducting criminal investigations within the Eastern District of Missouri.

The MCLUP Grant funding continues to afford the St. Louis County Police Department the opportunity to enhance personnel at our Police Crime Laboratory by providing funding for one Forensic Scientist position.

Funding from this grant will also assist with the purchase of a equipment and supplies for the Chemistry and DNA Sections. This includes desktop computers, monitors, GC/MS, two stereoscopes, camera, and an EZ1 Advanced XL DNA extraction robot.

Overall, the funding form the MCLUP Grant will be used to reduce the Drug and Fire Debris case backlog and proved services currently unavailable to the Police Crime Laboratory.

The above grantees are required to submit quarterly Crime Lab Status Reports on these projects. The report format is as follows:

Crime Lab Status Report

Instructions			
Unless noted otherwise, all data supplied on this quarter report should correspond to act	ivities occuring within the reporting period.		
Do not duplicate statistical data that has been reported by another agency!			
Cases/Examinations			
Row			Number of Cases
Number of cases in which all requested examinations were completed (sum of A, B, & C)		
A. Number of cases where no tests for illicit drugs were requested	1		
B. Number of cases where illicit drug exams were requested/tested and none were iden	ified		
C. Number of cases where illicit drug exams were requested/tested and one or more dru			
Number of active cases pending at the end of the reporting period	go word toolland		
Cases - Clandestine Laboratory operation related			
Identify the number of cases completed during the reporting period in which the following operation.	illicit drugs and/or precursors were detected v	while being produced in a	Clandestine Laboratory
Row		Numbe	er of Cases
Methamphetamine Final Product only			
Methamphetamine Precursors only			
Methamphetamine Precursors and Final product			
LSD			
PCP			
Other Illicit Drugs			
Cases - Not Clandestine Laboratory operation related			
Identify the number of cases completed during reporting period, that were not directly rel Row		by types of illicit drugs	
Marijuana			
Cocaine Powder			
Crack			
Methamphetamine			
Heroin/Opiates			
LSD			
PCP			
Other Illicit Drugs			
Average Processing Time			
NOTE: Processing time is from the date case was received to date it was considered of	ompleted		
Of all cases completed during the reporting period where illicit drugs were suspected, what was the average processing time (in days)?			
New Drugs			
Were any new illicit drugs identified in the cases completed during the reporting period?			

New Drugs	
If you marked Yes to the above question, list the classification the drug falls into, such as hallucir	e name of the new drug, the number of cases where it was detected, and a description of the new drug. The description should include the
Name*	ogen, innaian, etc.
No. of cases*	
Description*	
Old Drugs	
If yes, please list below	
Did you notice any resurgence of older drugs in the cases completed during the reporting period?	○ Yes ○ No
Old Drugs	
If you marked Yes to the above question, list the classification the drug falls into, such as hallucir	e name of the older drug, the number of cases where it was detected, and a description of the new drug. The description should include the nogen, inhalant, etc.
Name*	
No. of cases*	
Description*	
Equipment	
List the types of laboratory equipment acquired	<u>with grant funds</u> during the reporting period.
Provide as much information as is available dur Operational. Continue to include the item in you	ing the reporting period. If an item has been ordered but not yet received and/or installed, indicate TBA under Date Received or Date quarterly reporting until it is fully operational.
Item*	
Quantity*	
Date Ordered	
Date Received	
Date Operational	
Narrative	
Describe all work activities or areas of interest/ and evaluate your program.	concern not reported in the sections above. Provide any information that can be used by the Department of Public Safety to properly review

Attachment A

Multi-Jurisdictional Drug Task Forces FY12 Summary Report

QTRS 1 - 4, 2012 QUARTER

QTR 1 QTR2 QTR3

TOTAL LETOTAL LETOTAL LEAGENCIESPARTFULLAGENCIESPARTIN TASKTIME LETIME LETOTAL LE IN TASKTIME LETOTAL LE IN TASKFORCEOFFICERSOFFICERSFORCEOFFICERSOFFICERSOFFICERS

DRUG TASK FORCE

MUNICIPAL ENF GRP AGAINST DRUG ABUSE BRIDGETON 3 0 3 3 3 0 3 3 0 0 3 3 0

 BUCHANAN CO DRUG

 STRIKE FORCE
 6
 0
 12
 12
 6
 0

LAKE AREA NARCOTICS ENF GRP 9 1 6 7 9 0 6 6 9 0

COMBINED OZARKS MULTIJUR ENF TEAM-GREENE CO 39 2 12 14 39 2 12 14 39 1

JACKSON CO MULTIJUR DRUG TASK FORCE 14 0 18 18 14 0 17 17 14 0

QTRS 1 - 4, 2012 QUARTER

QTR 1 QTR2 QTR3

 TOTAL LE
 TOTAL LE
 TOTAL LE

 AGENCIES
 PART
 FULL
 AGENCIES
 PART

 IN TASK
 TIME LE
 TIME LE
 TOTAL LE IN TASK
 TIME LE
 TOTAL LE IN TASK

 FORCE
 OFFICERS
 OFFICERS
 FORCE
 OFFICERS
 OFFICERS
 FORCE
 OFFICERS

DRUG TASK FORCE

JASPER CO DRUG TASK FORCE 4 0 5 5 4 0 5 5 4 0 NARC. ACTIVITIES REDCTN. COALTN.-JEFFERSON CO 7 0 10 10 7 0 9 9 7 0

 KC MULTIJUR DRUG

 TASK FORCE
 3
 1
 7
 8
 3
 1
 7
 8
 3
 0

LAFAYETTE CO NARCOTICS UNIT 7 0 4 4 7 0 4 4 7 0

MID-MO UNIFIED STRIKE TEAM/NARC GRP 8 5 6 11 8 5 6 11 8 5

QTRS 1 - 4, 2012 QUARTER

QTR 1 QTR2 QTR3

 TOTAL LE
 TOTAL LE
 TOTAL LE

 AGENCIES
 PART
 FULL
 AGENCIES
 PART

 IN TASK
 TIME LE
 TIME LE
 TOTAL LE IN TASK
 TIME LE
 TOTAL LE IN TASK

 FORCE
 OFFICERS
 OFFICERS
 FORCE
 OFFICERS
 OFFICERS
 FORCE
 OFFICERS

DRUG TASK FORCE

MINERAL AREA DRUG TASK FORCE 10 0 8 8 10 0 8 8 10 0

SW MO DRUG TASK FORCE 14 0 5 5 14 0 5 5 14 5

 CLAY COUNTY DRUG

 TASK FORCE
 13
 1
 5
 6
 2
 1
 5
 6
 21
 1

NE MO NARCOTICS TASK FORCE 9 0 6 6 9 0 5 5 9 0

 BOOTHEEL DRUG TASK

 FORCE
 5
 0
 7
 5
 0
 6
 6
 3
 0

 PLATTE CO MULTIJUR

 ENF GRP
 9
 2
 4
 6
 9
 2

QUARTER

QTR 1 QTR2 QTR3
TOTAL LE TOTAL LE TOTAL LE AGENCIES PART FULL AGENCIES PART FULL AGENCIES PART IN TASK TIME LE TIME LE TOTAL LE IN TASK TIME LE FORCE OFFICERS OFFICERS OFFICERS FORCE OFFICERS OFFICERS OFFICERS FORCE OFFICERS
FREQ FREQ FREQ FREQ FREQ FREQ FREQ FREQ
DRUG TASK FORCE
SE MISSOURI DRUG TASK FORCE 32 0 16 16 32 0 16 16 32 0
ST CHARLES CO REG. DRUG TASK FORCE 7 0 12 12 7 0 12 12 7 12
STL CO MULTIJUR DRUG TASK FORCE 15 0 47 47 15 0 47 47 15 0
METRO MULTIJUR UNDRCVR DRUG PROG. STL CITY 2 0 21 21 2 0 24 24 2 0
N MO DRUG TASK FORCE-ADAIR CO 22 3 4 7 22 3 4 7 22 3

(Continued)

QTRS 1 - 4, 2012

QTRS 1 - 4, 2012 QUARTER QTR 1

QTR2

TOTAL LE TOTAL LE TOTAL LE AGENCIES PART FULL AGENCIES PART FULL AGENCIES PART IN TASK TIME LE TIME LE TOTAL LE IN TASK TIME LE TIME LE TOTAL LE IN TASK TIME LE FORCE OFFICERS OFFICERS OFFICERS FORCE OFFICERS OFFICERS FORCE OFFICERS

QTR3

DRUG TASK FORCE

S CENTRAL DRUG TASK FORCE-WEST PLAINS CITY 31 0 11 11 31 1 11 12 31 1 EAST CENTRAL DRUG TASK FORCE 10 0 4 4 10 0 4 4 5 0 MID-MO MULTIJUR DRUG TASK FORCE 7 0 6 6 7 0 6 6 7 0 NITRO-GRUNDY TF 7 1 6 7 7 6 1 7 7 1 FRANKLIN UNION TF 7 7 7 14 7 7 7 14 7 9 CNET - BATES CO SHERIFF 5 3 3 6 5 3 2 5 5 2

QTRS 1 - 4, 2012 QUARTER

QTR 1 QTR2 QTR3

TOTAL LETOTAL LETOTAL LEAGENCIESPARTFULLAGENCIESPARTIN TASKTIME LETIME LETOTAL LE IN TASKTIME LETOTAL LE IN TASKFORCEOFFICERSOFFICERSFORCEOFFICERSOFFICERSOFFICERS

STATEWIDE TOTAL 305 26 255 281 294 31 248 279 306 42

(Continued)

TABLE 2 PROCESSING STATUS OF DRUG CASES/INVESTIGATIONS BY MULTI-JURISDICTIONAL DRUG TASK FORCE

QTRS 1 - 4, 2012 ACTIVE INITATED TOTAL CASES CARRY-IN NEW ACTIVE CARRIED CASES CASES CASES CASES DISPOSED OUT

FREQ FREQ FREQ FREQ % FREQ

DRUG TASK FORCE

MUNICIPAL ENF GRP AGAINST DRUG ABUSE BRIDGETON 0 531 531 531 100.0 0

 BUCHANAN CO DRUG

 STRIKE FORCE
 329
 536
 865
 632
 73.1
 233

LAKE AREA NARCOTICS ENF GRP 446 411 857 582 67.9 275

COMBINED OZARKS

MULTIJUR ENF TEAM-GREENE CO 574 498 1,072 476 44.4 596

JACKSON CO

MULTIJUR DRUG TASK

FORCE 4,840 123 4,963 64 1.3 4,899

 JASPER CO DRUG

 TASK FORCE
 81
 327
 408
 255
 62.5
 153

NARC. ACTIVITIES

 REDCTN. COALTN.

 JEFFERSON CO
 0
 417
 417
 387
 92.8
 30

TABLE 2 PROCESSING STATUS OF DRUG CASES/INVESTIGATIONS BY MULTI-JURISDICTIONAL DRUG TASK FORCE

QTRS 1 - 4, 2012 ACTIVE INITATED TOTAL CASES CARRY-IN NEW ACTIVE CARRIED CASES CASES CASES DISPOSED OUT

FREQ FREQ FREQ FREQ % FREQ

DRUG TASK FORCE

 KC MULTIJUR DRUG

 TASK FORCE
 0
 203
 203
 100.0
 0

LAFAYETTE CO NARCOTICS UNIT 0 143 143 143 100.0 0

 MID-MO UNIFIED

 STRIKE TEAM/NARC

 GRP
 207
 488
 695
 519
 74.7
 176

 MINERAL AREA DRUG

 TASK FORCE
 11
 279
 290
 281
 96.9
 9

 SW MO DRUG TASK

 FORCE
 117
 193
 310
 104
 33.5
 206

 CLAY COUNTY DRUG

 TASK FORCE
 39
 187
 226
 68
 30.1
 158

 NE MO NARCOTICS

 TASK FORCE
 84
 238
 322
 123
 38.2
 199

TABLE 2 PROCESSING STATUS OF DRUG CASES/INVESTIGATIONS BY MULTI-JURISDICTIONAL DRUG TASK FORCE

QTRS 1 - 4, 2012 ACTIVE INITATED TOTAL CASES CARRY-IN NEW ACTIVE CARRIED CASES CASES CASES CASES DISPOSED OUT FREQ FREQ FREQ FREQ % FREQ

DRUG TASK FORCE

 BOOTHEEL DRUG TASK

 FORCE
 5
 232
 237
 226
 95.4
 11

 PLATTE CO MULTIJUR

 ENF GRP
 97
 147
 244
 52
 21.3
 192

 SE MISSOURI DRUG

 TASK FORCE
 176
 633
 809
 145
 17.9
 664

 ST CHARLES CO REG.

 DRUG TASK FORCE
 207
 661
 868
 733
 84.4
 135

 STL CO MULTIJUR

 DRUG TASK FORCE
 53
 1,496
 1,549
 1,444
 93.2
 105

METRO MULTIJUR UNDRCVR DRUG PROG. STL CITY 2 202 204 194 95.1 3

N MO DRUG TASK FORCE-ADAIR CO 2,518 482 3,000 251 8.4 2,749

TABLE 2 PROCESSING STATUS OF DRUG CASES/INVESTIGATIONS BY MULTI-JURISDICTIONAL DRUG TASK FORCE

QTRS 1 - 4, 2012 ACTIVE INITATED TOTAL CASES CARRY-IN NEW ACTIVE CARRIED CASES CASES CASES CASES DISPOSED OUT

FREQ FREQ FREQ FREQ % FREQ

DRUG TASK FORCE

S CENTRAL DRUG TASK FORCE-WEST PLAINS CITY 1,776 358 2,134 438 20.5 1,696

EAST CENTRAL DRUG

 TASK FORCE
 55
 168
 223
 96
 43.0
 127

MID-MO MULTIJUR

DRUG TASK FORCE 65 448 513 406 79.1 107

NITRO-GRUNDY TF 45 29 74 32 43.2 42

FRANKLIN UNION TF 268 170 438 262 59.8 176

CNET - BATES CO

SHERIFF 15 118 133 109 82.0 24

STATEWIDE TOTAL 12,010 9,718 21,728 8,756 40.3 12,965

QTRS 1 - 4, 2012 TOTAL ARRESTEES WITH ONE OR MORE DRUG CHARGES

FREQ ROW %

DRUG TASK FORCE

MUNICIPAL ENF GRP AGAINST DRUG ABUSE BRIDGETON 321 100.0

BUCHANAN CO DRUG STRIKE FORCE 295 100.0

LAKE AREA NARCOTICS ENF GRP 420 100.0

COMBINED OZARKS MULTIJUR ENF TEAM-GREENE CO 816 100.0

JACKSON CO MULTIJUR DRUG TASK FORCE 115 100.0

JASPER CO DRUGTASK FORCE272100.0

QTRS 1 - 4, 2012 TOTAL ARRESTEES WITH ONE OR MORE DRUG CHARGES

FREQ ROW %

DRUG TASK FORCE

NARC. ACTIVITIES REDCTN. COALTN.-JEFFERSON CO 528 100.0

KC MULTIJUR DRUG TASK FORCE 219 100.0

LAFAYETTE CO NARCOTICS UNIT 88 100.0

MID-MO UNIFIED STRIKE TEAM/NARC GRP 212 100.0

MINERAL AREA DRUG TASK FORCE 590 100.0

SW MO DRUG TASK FORCE 90 100.0

QTRS 1 - 4, 2012 TOTAL ARRESTEES WITH ONE OR MORE DRUG CHARGES

FREQ ROW %

DRUG TASK FORCE

CLAY COUNTY DRUG TASK FORCE 79 100.0

NE MO NARCOTICS TASK FORCE 93 100.0

BOOTHEEL DRUG TASKFORCE311100.0

PLATTE CO MULTIJUR ENF GRP 117 100.0

SE MISSOURI DRUG TASK FORCE 381 100.0

ST CHARLES CO REG. DRUG TASK FORCE 430 100.0

STL CO MULTIJUR DRUG TASK FORCE 750 100.0

QTRS 1 - 4, 2012 TOTAL ARRESTEES WITH ONE OR MORE DRUG CHARGES

FREQ ROW %

DRUG TASK FORCE

METRO MULTIJUR UNDRCVR DRUG PROG. STL CITY 219 100.0

N MO DRUG TASK FORCE-ADAIR CO 238 100.0

S CENTRAL DRUG TASK FORCE-WEST PLAINS CITY 108 100.0

EAST CENTRAL DRUG TASK FORCE 67 100.0

MID-MO MULTIJUR DRUG TASK FORCE 481 100.0

NITRO-GRUNDY TF 44 100.0

FRANKLIN UNION TF 378 100.0

QTRS 1 - 4, 2012 TOTAL ARRESTEES WITH ONE OR MORE DRUG CHARGES

FREQ ROW %

DRUG TASK FORCE

CNET - BATES CO SHERIFF 130 100.0

STATEWIDE TOTAL 7792 100.0

TABLE 4 DRUG OFFENSE STATUS OF CHARGES IN TASK FORCE ARRESTS BY MULTI-JURISDICTIONAL DRUG TASK FORCE

QTRS 1 - 4, 2012 POSSESSION DRUG SALE/MANUFCT CHARGES DRUG CHARGES TOTAL CHARGES

FREQ ROW % FREQ ROW % FREQ ROW %

DRUG TASK FORCE

MUNICIPAL ENF GRP AGAINST DRUG ABUSE BRIDGETON 330 95.1 17 4.9 347 100.0

 BUCHANAN CO DRUG

 STRIKE FORCE
 249
 84.7
 45
 15.3
 294
 100.0

LAKE AREA NARCOTICS ENF GRP 518 71.6 205 28.4 723 100.0

COMBINED OZARKS MULTIJUR ENF TEAM-GREENE CO 370 45.3 446 54.7 816 100.0

JACKSON CO MULTIJUR DRUG TASK FORCE 73 63.5 42 36.5 115 100.0

JASPER CO DRUG TASK FORCE 98 34.8 184 65.2 282 100.0

NARC. ACTIVITIES REDCTN. COALTN.-JEFFERSON CO 485 58.2 349 41.8 834 100.0

TABLE 4 DRUG OFFENSE STATUS OF CHARGES IN TASK FORCE ARRESTS BY MULTI-JURISDICTIONAL DRUG TASK FORCE

QTRS 1 - 4, 2012 POSSESSION DRUG SALE/MANUFCT CHARGES DRUG CHARGES TOTAL CHARGES

FREQ ROW % FREQ ROW % FREQ ROW %

DRUG TASK FORCE

MUNICIPAL ENF GRP AGAINST DRUG ABUSE BRIDGETON 330 95.1 17 4.9 347 100.0

 BUCHANAN CO DRUG

 STRIKE FORCE
 249
 84.7
 45
 15.3
 294
 100.0

LAKE AREA NARCOTICS ENF GRP 518 71.6 205 28.4 723 100.0

COMBINED OZARKS MULTIJUR ENF TEAM-GREENE CO 370 45.3 446 54.7 816 100.0

JACKSON CO MULTIJUR DRUG TASK FORCE 73 63.5 42 36.5 115 100.0

JASPER CO DRUG TASK FORCE 98 34.8 184 65.2 282 100.0

NARC. ACTIVITIES REDCTN. COALTN.-JEFFERSON CO 485 58.2 349 41.8 834 100.0

TABLE 4

DRUG OFFENSE STATUS OF CHARGES IN TASK FORCE ARRESTS BY MULTI-JURISDICTIONAL DRUG TASK FORCE

QTRS 1 - 4, 2012 POSSESSION DRUG SALE/MANUFCT CHARGES DRUG CHARGES TOTAL CHARGES

FREQ ROW % FREQ ROW % FREQ ROW %

DRUG TASK FORCE

 BOOTHEEL DRUG TASK

 FORCE
 91
 29.1
 222
 70.9
 313
 100.0

PLATTE CO MULTIJUR ENF GRP 207 90.8 21 9.2 228 100.0

SE MISSOURI DRUG TASK FORCE 229 60.1 152 39.9 381 100.0

 ST CHARLES CO REG.

 DRUG TASK FORCE
 250
 52.1
 230
 47.9
 480
 100.0

 STL CO MULTIJUR

 DRUG TASK FORCE
 581
 59.9
 389
 40.1
 970
 100.0

METRO MULTIJUR UNDRCVR DRUG PROG. STL CITY 204 54.5 170 45.5 374 100.0

N MO DRUG TASK FORCE-ADAIR CO 94 39.0 147 61.0 241 100.0

TABLE 4 DRUG OFFENSE STATUS OF CHARGES IN TASK FORCE ARRESTS BY MULTI-JURISDICTIONAL DRUG TASK FORCE

QTRS 1 - 4, 2012 POSSESSION DRUG SALE/MANUFCT CHARGES DRUG CHARGES TOTAL CHARGES

FREQ ROW % FREQ ROW % FREQ ROW %

DRUG TASK FORCE

 EAST CENTRAL DRUG

 TASK FORCE
 95
 66.0
 49
 34.0
 144
 100.0

MID-MO MULTIJUR DRUG TASK FORCE 318 66.1 163 33.9 481 100.0

NITRO-GRUNDY TF 22 26.8 60 73.2 82 100.0

FRANKLIN UNION TF 123 33.7 242 66.3 365 100.0

CNET - BATES CO

SHERIFF 76 58.5 54 41.5 130 100.0

STATEWIDE TOTAL 5465 59.2 3769 40.8 9234 100.0

TABLE 5 STATEWIDE DRUG AND NON DRUG ARREST CHARGES TOTAL ARRESTS = 7792 QTRS 1 - 4, 2012

The FREQ Procedure

CHARGE TYPE

Cumulative Cumulative DRUG Frequency Percent Frequency Percent ***** 1940 21.01 1940 21.01 SALE -METH 3573 38.69 POSS -MARIJUANA 1633 17.68 POSS -METH 1496 16.20 5069 54.89 POSS -PARAPHERNALIA 1033 11.19 6102 66.08 SALE -MARIJUANA 981 10.62 7083 76.71 83.34 POSS -OTHER 613 6.64 7696 POSS -HEROIN 317 3.43 8013 86.78 SALE -CRACK 276 2.99 8289 89.77 92.07 POSS -PSUEDOEPHEDRINE 213 2.31 8502 SALE -HEROIN 200 2.17 8702 94.24 POSS -CRACK 174 1.88 8876 96.12 POSS -COCAINE 105 1.14 8981 97.26 SALE -COCAINE 86 0.93 9067 98.19 POSS -ANHYDROUS AMMONIA 53 0.57 9120 98.77 0.39 POSS -ECSTASY 9156 36 99.16 POSS -PCP 23 0.25 9179 99.40 SALE -ECSTASY 20 0.22 9199 99.62 99.79 POSS -LSD 16 0.17 9215 SALE -LSD 0.14 9228 99.94 13 SALE -PCP 0.06 9234 100.00 6

TABLE 5

STATEWIDE DRUG AND NON DRUG ARREST CHARGES TOTAL ARRESTS = 7792 QTRS 1 - 4, 2012

The FREQ Procedure

CHARGE TYPE

Cumulative Cumulative DRUG Frequency Percent Frequency Percent SALE -METH 1940 21.01 1940 21.01 POSS -MARIJUANA 1633 17.68 3573 38.69 POSS -METH 1496 16.20 5069 54.89 11.19 6102 POSS -PARAPHERNALIA 1033 66.08 SALE -MARIJUANA 981 10.62 7083 76.71 POSS -OTHER 613 6.64 7696 83.34 POSS -HEROIN 317 3.43 8013 86.78 SALE -CRACK 276 2.99 8289 89.77 POSS -PSUEDOEPHEDRINE 213 2.31 8502 92.07 SALE -HEROIN 200 2.17 8702 94.24 POSS -CRACK 174 1.88 8876 96.12 POSS -COCAINE 105 1.14 8981 97.26 0.93 SALE -COCAINE 9067 98.19 86 POSS -ANHYDROUS AMMONIA 53 0.57 9120 98.77 9156 POSS -ECSTASY 36 0.39 99.16 POSS -PCP 23 0.25 9179 99.40 SALE -ECSTASY 9199 99.62 0.22 20 POSS -LSD 16 0.17 9215 99.79 SALE -LSD 13 0.14 9228 99.94 SALE -PCP 6 0.06 9234 100.00

QTRS 1 - 4, 2012 QUARTER

QTR 1 QTR2 QTR3

 TOTAL LE
 TOTAL LE

 AGENCIES
 PART

 FULL
 AGENCIES

 FULL
 AGENCIES

 PART
 FULL

 AGENCIES
 PART

 FULL
 AGENCIES

 PART
 FULL

 AGENCIES
 PART

 FORCE
 OFFICERS

 OFFICERS
 OFFICERS

 FORCE
 OFFICERS

 FORCE
 OFFICERS

DRUG TASK FORCE

MUNICIPAL ENF GRP AGAINST DRUG ABUSE BRIDGETON 3 0 3 3 3 0 3 3 0 0

 BUCHANAN CO DRUG

 STRIKE FORCE
 6
 0
 12
 12
 6
 0
 12
 12
 6
 0

LAKE AREA NARCOTICS ENF GRP 9 1 6 7 9 0 6 6 9 0

COMBINED OZARKS

MULTIJUR ENF TEAM-GREENE CO 39 2 12 14 39 2 12 14 39 1

JACKSON CO

MULTIJUR DRUG TASK FORCE 14 0 18 18 14 0 17 17 14 0

QTRS 1 - 4, 2012 QUARTER

QTR 1 QTR2 QTR3

 TOTAL LE
 TOTAL LE
 TOTAL LE

 AGENCIES
 PART
 FULL
 AGENCIES
 PART

 IN TASK
 TIME LE
 TIME LE
 TOTAL LE IN TASK
 TIME LE
 TOTAL LE IN TASK

 FORCE
 OFFICERS
 OFFICERS
 FORCE
 OFFICERS
 OFFICERS
 FORCE
 OFFICERS

DRUG TASK FORCE

JASPER CO DRUG TASK FORCE 4 0 5 5 4 0 5 5 4 0 NARC. ACTIVITIES REDCTN. COALTN.-JEFFERSON CO 7 0 10 10 7 0 9 9 7 0

 KC MULTIJUR DRUG

 TASK FORCE
 3
 1
 7
 8
 3
 1
 7
 8
 3
 0

LAFAYETTE CO NARCOTICS UNIT 7 0 4 4 7 0 4 4 7 0

MID-MO UNIFIED STRIKE TEAM/NARC GRP 8 5 6 11 8 5 6 11 8 5

QTRS 1 - 4, 2012 QUARTER

QTR 1 QTR2 QTR3

 TOTAL LE
 TOTAL LE
 TOTAL LE

 AGENCIES
 PART
 FULL
 AGENCIES
 PART

 IN TASK
 TIME LE
 TIME LE
 TOTAL LE IN TASK
 TIME LE
 TOTAL LE IN TASK

 FORCE
 OFFICERS
 OFFICERS
 FORCE
 OFFICERS
 OFFICERS
 FORCE
 OFFICERS

DRUG TASK FORCE

MINERAL AREA DRUG TASK FORCE 10 0 8 8 10 0 8 8 10 0

SW MO DRUG TASK FORCE 14 0 5 5 14 0 5 5 14 5

 CLAY COUNTY DRUG

 TASK FORCE
 13
 1
 5
 6
 2
 1
 5
 6
 21
 1

NE MO NARCOTICS TASK FORCE 9 0 6 6 9 0 5 5 9 0

 BOOTHEEL DRUG TASK

 FORCE
 5
 0
 7
 5
 0
 6
 6
 3
 0

 PLATTE CO MULTIJUR

 ENF GRP
 9
 2
 4
 6
 9
 2

QUARTER

QTR 1 QTR2 QTR3
TOTAL LE TOTAL LE TOTAL LE AGENCIES PART FULL AGENCIES PART FULL AGENCIES PART IN TASK TIME LE TIME LE TOTAL LE IN TASK TIME LE FORCE OFFICERS OFFICERS OFFICERS FORCE OFFICERS OFFICERS OFFICERS FORCE OFFICERS
FREQ FREQ FREQ FREQ FREQ FREQ FREQ FREQ
DRUG TASK FORCE
SE MISSOURI DRUG TASK FORCE 32 0 16 16 32 0 16 16 32 0
ST CHARLES CO REG. DRUG TASK FORCE 7 0 12 12 7 0 12 12 7 12
STL CO MULTIJUR DRUG TASK FORCE 15 0 47 47 15 0 47 47 15 0
METRO MULTIJUR UNDRCVR DRUG PROG. STL CITY 2 0 21 21 2 0 24 24 2 0
N MO DRUG TASK FORCE-ADAIR CO 22 3 4 7 22 3 4 7 22 3

(Continued)

QTRS 1 - 4, 2012

QTRS 1 - 4, 2012 QUARTER QTR 1

QTR2

TOTAL LE TOTAL LE TOTAL LE AGENCIES PART FULL AGENCIES PART FULL AGENCIES PART IN TASK TIME LE TIME LE TOTAL LE IN TASK TIME LE TIME LE TOTAL LE IN TASK TIME LE FORCE OFFICERS OFFICERS OFFICERS FORCE OFFICERS OFFICERS FORCE OFFICERS

QTR3

DRUG TASK FORCE

S CENTRAL DRUG TASK FORCE-WEST PLAINS CITY 31 0 11 11 31 1 11 12 31 1 EAST CENTRAL DRUG TASK FORCE 10 0 4 4 10 0 4 4 5 0 MID-MO MULTIJUR DRUG TASK FORCE 7 0 6 67 0 6 6 7 0 NITRO-GRUNDY TF 7 1 6 7 7 6 1 7 7 1 FRANKLIN UNION TF 7 7 7 14 7 7 7 14 7 9 CNET - BATES CO SHERIFF 5 3 3 6 5 3 2 5 5 2

QTRS 1 - 4, 2012 QUARTER

QTR 1 QTR2 QTR3

 TOTAL LE
 TOTAL LE

 AGENCIES
 PART

 FULL
 AGENCIES

 PART
 FULL

 AGENCIES
 PART

 FULL
 AGENCIES

 PART
 FULL

 AGENCIES
 PART

 IN TASK
 TIME LE

 TIME LE
 TIME LE

 FORCE
 OFFICERS

 OFFICERS
 OFFICERS

 FORCE
 OFFICERS

STATEWIDE TOTAL 305 26 255 281 294 31 248 279 306 42

QTRS 1 - 4, 2012 ACTIVE INITATED TOTAL CASES CARRY-IN NEW ACTIVE CARRIED CASES CASES CASES CASES DISPOSED OUT

FREQ FREQ FREQ FREQ % FREQ

DRUG TASK FORCE

MUNICIPAL ENF GRP AGAINST DRUG ABUSE BRIDGETON 0 531 531 100.0 0

 BUCHANAN CO DRUG

 STRIKE FORCE
 329
 536
 865
 632
 73.1
 233

LAKE AREA NARCOTICS ENF GRP 446 411 857 582 67.9 275

COMBINED OZARKS MULTIJUR ENF TEAM-GREENE CO 574 498 1,072 476 44.4 596

JACKSON CO MULTIJUR DRUG TASK FORCE 4,840 123 4,963 64 1.3 4,899

JASPER CO DRUG TASK FORCE 81 327 408 255 62.5 153

NARC. ACTIVITIES REDCTN. COALTN.-JEFFERSON CO 0 417 417 387 92.8 30

QTRS 1 - 4, 2012 ACTIVE INITATED TOTAL CASES CARRY-IN NEW ACTIVE CARRIED CASES CASES CASES CASES DISPOSED OUT

FREQ FREQ FREQ FREQ % FREQ

DRUG TASK FORCE

 KC MULTIJUR DRUG

 TASK FORCE
 0
 203
 203
 100.0
 0

LAFAYETTE CO NARCOTICS UNIT 0 143 143 143 100.0 0

 MID-MO UNIFIED

 STRIKE TEAM/NARC

 GRP
 207
 488
 695
 519
 74.7
 176

 MINERAL AREA DRUG

 TASK FORCE
 11
 279
 290
 281
 96.9
 9

 SW MO DRUG TASK

 FORCE
 117
 193
 310
 104
 33.5
 206

CLAY COUNTY DRUG TASK FORCE 39 187 226 68 30.1 158

 NE MO NARCOTICS

 TASK FORCE
 84
 238
 322
 123
 38.2
 199

QTRS 1 - 4, 2012 ACTIVE INITATED TOTAL CASES CARRY-IN NEW ACTIVE CARRIED CASES CASES CASES CASES DISPOSED OUT FREQ FREQ FREQ FREQ % FREQ

DRUG TASK FORCE

 BOOTHEEL DRUG TASK

 FORCE
 5
 232
 237
 226
 95.4
 11

 PLATTE CO MULTIJUR

 ENF GRP
 97
 147
 244
 52
 21.3
 192

 SE MISSOURI DRUG

 TASK FORCE
 176
 633
 809
 145
 17.9
 664

 ST CHARLES CO REG.

 DRUG TASK FORCE
 207
 661
 868
 733
 84.4
 135

 STL CO MULTIJUR

 DRUG TASK FORCE
 53
 1,496
 1,549
 1,444
 93.2
 105

METRO MULTIJUR UNDRCVR DRUG PROG. STL CITY 2 202 204 194 95.1 3

N MO DRUG TASK FORCE-ADAIR CO 2,518 482 3,000 251 8.4 2,749

QTRS 1 - 4, 2012 ACTIVE INITATED TOTAL CASES CARRY-IN NEW ACTIVE CARRIED CASES CASES CASES CASES DISPOSED OUT

FREQ FREQ FREQ FREQ % FREQ

DRUG TASK FORCE

S CENTRAL DRUG TASK FORCE-WEST PLAINS CITY 1,776 358 2,134 438 20.5 1,696

EAST CENTRAL DRUG

 TASK FORCE
 55
 168
 223
 96
 43.0
 127

MID-MO MULTIJUR

DRUG TASK FORCE 65 448 513 406 79.1 107

NITRO-GRUNDY TF 45 29 74 32 43.2 42

FRANKLIN UNION TF 268 170 438 262 59.8 176

CNET - BATES CO

SHERIFF 15 118 133 109 82.0 24

STATEWIDE TOTAL 12,010 9,718 21,728 8,756 40.3 12,965

QTRS 1 - 4, 2012 TOTAL ARRESTEES WITH ONE OR MORE DRUG CHARGES

FREQ ROW %

DRUG TASK FORCE

MUNICIPAL ENF GRP AGAINST DRUG ABUSE BRIDGETON 321 100.0

BUCHANAN CO DRUG STRIKE FORCE 295 100.0

LAKE AREA NARCOTICS ENF GRP 420 100.0

COMBINED OZARKS MULTIJUR ENF TEAM-GREENE CO 816 100.0

JACKSON CO MULTIJUR DRUG TASK FORCE 115 100.0

JASPER CO DRUGTASK FORCE272100.0

QTRS 1 - 4, 2012 TOTAL ARRESTEES WITH ONE OR MORE DRUG CHARGES

FREQ ROW %

DRUG TASK FORCE

NARC. ACTIVITIES REDCTN. COALTN.-JEFFERSON CO 528 100.0

KC MULTIJUR DRUG TASK FORCE 219 100.0

LAFAYETTE CO NARCOTICS UNIT 88 100.0

MID-MO UNIFIED STRIKE TEAM/NARC GRP 212 100.0

MINERAL AREA DRUG TASK FORCE 590 100.0

SW MO DRUG TASK FORCE 90 100.0

QTRS 1 - 4, 2012 TOTAL ARRESTEES WITH ONE OR MORE DRUG CHARGES

FREQ ROW %

DRUG TASK FORCE

CLAY COUNTY DRUG TASK FORCE 79 100.0

NE MO NARCOTICS TASK FORCE 93 100.0

BOOTHEEL DRUG TASKFORCE311100.0

PLATTE CO MULTIJUR ENF GRP 117 100.0

SE MISSOURI DRUG TASK FORCE 381 100.0

ST CHARLES CO REG. DRUG TASK FORCE 430 100.0

STL CO MULTIJUR DRUG TASK FORCE 750 100.0

QTRS 1 - 4, 2012 TOTAL ARRESTEES WITH ONE OR MORE DRUG CHARGES

FREQ ROW %

DRUG TASK FORCE

METRO MULTIJUR UNDRCVR DRUG PROG. STL CITY 219 100.0

N MO DRUG TASK FORCE-ADAIR CO 238 100.0

S CENTRAL DRUG TASK FORCE-WEST PLAINS CITY 108 100.0

EAST CENTRAL DRUG TASK FORCE 67 100.0

MID-MO MULTIJUR DRUG TASK FORCE 481 100.0

NITRO-GRUNDY TF 44 100.0

FRANKLIN UNION TF 378 100.0

QTRS 1 - 4, 2012 TOTAL ARRESTEES WITH ONE OR MORE DRUG CHARGES

FREQ ROW %

DRUG TASK FORCE

CNET - BATES CO SHERIFF 130 100.0

STATEWIDE TOTAL 7792 100.0

QTRS 1 - 4, 2012 POSSESSION DRUG SALE/MANUFCT CHARGES DRUG CHARGES TOTAL CHARGES

FREQ ROW % FREQ ROW % FREQ ROW %

DRUG TASK FORCE

MUNICIPAL ENF GRP AGAINST DRUG ABUSE BRIDGETON 330 95.1 17 4.9 347 100.0

 BUCHANAN CO DRUG

 STRIKE FORCE
 249
 84.7
 45
 15.3
 294
 100.0

LAKE AREA NARCOTICS ENF GRP 518 71.6 205 28.4 723 100.0

COMBINED OZARKS MULTIJUR ENF TEAM-GREENE CO 370 45.3 446 54.7 816 100.0

JACKSON CO MULTIJUR DRUG TASK FORCE 73 63.5 42 36.5 115 100.0

JASPER CO DRUG TASK FORCE 98 34.8 184 65.2 282 100.0

NARC. ACTIVITIES REDCTN. COALTN.-JEFFERSON CO 485 58.2 349 41.8 834 100.0

QTRS 1 - 4, 2012 POSSESSION DRUG SALE/MANUFCT CHARGES DRUG CHARGES TOTAL CHARGES

FREQ ROW % FREQ ROW % FREQ ROW %

DRUG TASK FORCE

 KC MULTIJUR DRUG

 TASK FORCE
 208
 100.0
 0
 0.0
 208
 100.0

LAFAYETTE CO NARCOTICS UNIT 70 72.9 26 27.1 96 100.0

 MID-MO UNIFIED

 STRIKE TEAM/NARC

 GRP
 50
 25.0
 150
 75.0
 200
 100.0

MINERAL AREA DRUG TASK FORCE 401 68.0 189 32.0 590 100.0

SW MO DRUG TASK FORCE 45 43.7 58 56.3 103 100.0

 CLAY COUNTY DRUG

 TASK FORCE
 74
 69.2
 33
 30.8
 107
 100.0

NE MO NARCOTICS TASK FORCE 148 78.3 41 21.7 189 100.0

QTRS 1 - 4, 2012 POSSESSION DRUG SALE/MANUFCT CHARGES DRUG CHARGES TOTAL CHARGES

FREQ ROW % FREQ ROW % FREQ ROW %

DRUG TASK FORCE

 BOOTHEEL DRUG TASK

 FORCE
 91
 29.1
 222
 70.9
 313
 100.0

PLATTE CO MULTIJUR

 ENF GRP
 207
 90.8
 21
 9.2
 228
 100.0

SE MISSOURI DRUG TASK FORCE 229 60.1 152 39.9 381 100.0

ST CHARLES CO REG. DRUG TASK FORCE 250 52.1 230 47.9 480 100.0

STL CO MULTIJUR DRUG TASK FORCE 581 59.9 389 40.1 970 100.0

METRO MULTIJUR UNDRCVR DRUG PROG. STL CITY 204 54.5 170 45.5 374 100.0

N MO DRUG TASK FORCE-ADAIR CO 94 39.0 147 61.0 241 100.0

QTRS 1 - 4, 2012 POSSESSION DRUG SALE/MANUFCT CHARGES DRUG CHARGES TOTAL CHARGES

FREQ ROW % FREQ ROW % FREQ ROW %

DRUG TASK FORCE

EAST CENTRAL DRUG TASK FORCE 95 66.0 49 34.0 144 100.0

MID-MO MULTIJUR DRUG TASK FORCE 318 66.1 163 33.9 481 100.0

NITRO-GRUNDY TF 22 26.8 60 73.2 82 100.0

FRANKLIN UNION TF 123 33.7 242 66.3 365 100.0

CNET - BATES CO

SHERIFF 76 58.5 54 41.5 130 100.0

STATEWIDE TOTAL 5465 59.2 3769 40.8 9234 100.0

TABLE 5 STATEWIDE DRUG AND NON DRUG ARREST CHARGES TOTAL ARRESTS = 7792 QTRS 1 - 4, 2012

The FREQ Procedure

CHARGE TYPE

Cumulative Cumulative DRUG Frequency Percent Frequency Percent 1940 21.01 1940 21.01 SALE -METH POSS -MARIJUANA 1633 17.68 3573 38.69 POSS -METH 1496 16.20 5069 54.89 POSS -PARAPHERNALIA 1033 11.19 6102 66.08 SALE -MARIJUANA 981 10.62 7083 76.71 83.34 POSS -OTHER 613 6.64 7696 POSS -HEROIN 317 3.43 8013 86.78 SALE -CRACK 276 2.99 8289 89.77 92.07 POSS -PSUEDOEPHEDRINE 213 2.31 8502 SALE -HEROIN 200 2.17 8702 94.24 POSS -CRACK 174 1.88 8876 96.12 POSS -COCAINE 105 1.14 8981 97.26 SALE -COCAINE 86 0.93 9067 98.19 POSS -ANHYDROUS AMMONIA 53 0.57 9120 98.77 0.39 POSS -ECSTASY 9156 36 99.16 POSS -PCP 23 0.25 9179 99.40 SALE -ECSTASY 20 0.22 9199 99.62 99.79 POSS -LSD 16 0.17 9215 SALE -LSD 0.14 9228 99.94 13 SALE -PCP 0.06 9234 100.00 6

TABLE 6 N COUNTY MUNICPAL ENF GRP-BRIDGETON DRUG AND NON DRUG ARREST CHARGES TOTAL ARRESTS = 321 QTRS 1 - 4, 2012

The FREQ Procedure

CHARGE TYPE

Cumulative Cumulative DRUG Frequency Percent Frequency Percent ****** POSS -MARIJUANA 92 26.51 92 26.51 POSS -HEROIN 73 21.04 165 47.55 POSS -PARAPHERNALIA 59 17.00 224 64.55 POSS -CRACK 47 13.54 271 78.10 23 POSS -OTHER 6.63 294 84.73 POSS -METH 18 5.19 312 89.91 SALE -METH 12 3.46 324 93.37 9 2.59 333 POSS -COCAINE 95.97 POSS -PSUEDOEPHEDRINE 5 1.44 338 97.41 3 0.86 POSS -ECSTASY 341 98.27 SALE -MARIJUANA 3 0.86 344 99.14 2 0.58 SALE -HEROIN 346 99.71 POSS -LSD 1 0.29 347 100.00

TABLE 7 BUCHANAN CO DRUG STRIKE FORCE DRUG AND NON DRUG ARREST CHARGES TOTAL ARRESTS = 295 QTRS 1 - 4, 2012

The FREQ Procedure

CHARGE TYPE

Cumulative Cumulative Frequency Percent Frequency Percent DRUG ****** POSS -METH 109 37.07 109 37.07 POSS -MARIJUANA 53 18.03 162 55.10 SALE -METH 38 12.93 200 68.03 POSS -PARAPHERNALIA 30 10.20 230 78.23 POSS -OTHER 21 251 7.14 85.37 POSS -HEROIN 20 6.80 271 92.18 POSS -COCAINE 9 3.06 280 95.24 POSS -CRACK 9 3.06 289 98.30 3 1.02 292 POSS -ECSTASY 99.32 SALE -CRACK 2 0.68 100.00 294

TABLE 8 LAKE AREA NARCOTICS ENF GRP DRUG AND NON DRUG ARREST CHARGES TOTAL ARRESTS = 420 QTRS 1 - 4, 2012

The FREQ Procedure

CHARGE TYPE

Cumulative Cumulative Frequency Percent Frequency Percent DRUG ****** 204 28.22 POSS -PARAPHERNALIA 204 28.22 POSS -METH 132 18.26 336 46.47 SALE -METH 130 17.98 466 64.45 POSS -OTHER 100 13.83 566 78.28 81 11.20 647 89.49 POSS -MARIJUANA SALE -MARIJUANA 49 6.78 696 96.27 97.93 POSS -HEROIN 12 1.66 708 POSS -PSUEDOEPHEDRINE 10 718 99.31 1.38 2 0.28 SALE -HEROIN 720 99.59 SALE -PCP 2 0.28 722 99.86 SALE -COCAINE 1 0.14 723 100.00

TABLE 9 COMBINED OZARKS MULTIJUR ENF TEAM-GREENE CO DRUG AND NON DRUG ARREST CHARGES TOTAL ARRESTS = 816 QTRS 1 - 4, 2012

The FREQ Procedure

CHARGE TYPE

Cumulative Cumulative DRUG Frequency Percent Frequency Percent SALE -METH 205 25.12 205 25.12 POSS -MARIJUANA 116 14.22 321 39.34 POSS -OTHER 113 13.85 434 53.19 SALE -MARIJUANA 112 13.73 546 66.91 POSS -PARAPHERNALIA 105 12.87 651 79.78 POSS -METH 89 10.91 740 90.69 SALE -HEROIN 26 3.19 766 93.87 POSS -HEROIN 777 11 1.35 95.22 POSS -LSD 9 1.10 786 96.32 SALE -COCAINE 1.10 795 97.43 9 POSS -ECSTASY 7 0.86 802 98.28 POSS -PSUEDOEPHEDRINE 4 0.49 806 98.77 SALE -ECSTASY 3 0.37 809 99.14 SALE -LSD 3 0.37 812 99.51 POSS -COCAINE 2 0.25 814 99.75 0.25 816 SALE -CRACK 2 100.00

TABLE 10 JACKSON CO MULTIJUR DRUG TASK FORCE DRUG AND NON DRUG ARREST CHARGES TOTAL ARRESTS = 115 QTRS 1 - 4, 2012

The FREQ Procedure

CHARGE TYPE

Cumulative Cumulative Frequency Percent Frequency Percent DRUG ****** SALE -METH 36 31.30 36 31.30 POSS -METH 30 26.09 66 57.39 POSS -PARAPHERNALIA 20 17.39 86 74.78 105 91.30 POSS -MARIJUANA 19 16.52 5 4.35 SALE -MARIJUANA 110 95.65 POSS -CRACK 2 1.74 112 97.39 113 98.26 POSS -COCAINE 1 0.87 POSS -PCP 1 0.87 114 99.13 SALE -COCAINE 1 0.87 115 100.00

TABLE 11 JASPER CO DRUG TASK FORCE DRUG AND NON DRUG ARREST CHARGES TOTAL ARRESTS = 272 QTRS 1 - 4, 2012

The FREQ Procedure

CHARGE TYPE

Cumulative Cumulative Frequency Percent Frequency Percent DRUG ****** SALE -METH 119 42.20 119 42.20 POSS -METH 56 19.86 175 62.06 SALE -MARIJUANA 34 12.06 209 74.11 POSS -PSUEDOEPHEDRINE 33 11.70 242 85.82 20 7.09 92.91 SALE -CRACK 262 POSS -PARAPHERNALIA 8 2.84 270 95.74 275 97.52 POSS -MARIJUANA 5 1.77 POSS -CRACK 4 1.42 279 98.94 2 0.71 SALE -HEROIN 281 99.65 POSS -OTHER 1 0.35 282 100.00

TABLE 12 NARC. ACTIVITIES REDCTN. COALTN.-JEFFERSON CO DRUG AND NON DRUG ARREST CHARGES TOTAL ARRESTS = 528 QTRS 1 - 4, 2012

The FREQ Procedure

CHARGE TYPE

Cumulative Cumulative Frequency Percent Frequency Percent DRUG 279 33.45 SALE -METH 279 33.45 POSS -METH 174 20.86 453 54.32 POSS -PARAPHERNALIA 121 14.51 574 68.82 POSS -MARIJUANA 96 11.51 670 80.34 POSS -PSUEDOEPHEDRINE 49 5.88 719 86.21 SALE -MARIJUANA 45 5.40 764 91.61 POSS -ANHYDROUS AMMONIA 21 2.52 785 94.12 POSS -HEROIN 19 2.28 804 96.40 18 2.16 822 SALE -HEROIN 98.56 POSS -OTHER 828 6 0.72 99.28 POSS -COCAINE 4 0.48 832 99.76 0.24 100.00 SALE -COCAINE 2 834

TABLE 13 KC MULTIJUR DRUG TASK FORCE DRUG AND NON DRUG ARREST CHARGES TOTAL ARRESTS = 219 QTRS 1 - 4, 2012

The FREQ Procedure

CHARGE TYPE

Cumulative Cumulative DRUG Frequency Percent Frequency Percent 155 74.52 155 74.52 POSS -MARIJUANA POSS -METH 27 12.98 182 87.50 13 6.25 POSS -COCAINE 195 93.75 5 2.40 POSS -OTHER 200 96.15 3 1.44 POSS -PCP 203 97.60 2 0.96 POSS -HEROIN 205 98.56 POSS -CRACK 1 0.48 206 99.04 207 99.52 POSS -ECSTASY 1 0.48 POSS -LSD 1 0.48 208 100.00

TABLE 14 LAFAYETTE CO NARC UNIT DRUG AND NON DRUG ARREST CHARGES TOTAL ARRESTS = 88 QTRS 1 - 4, 2012

The FREQ Procedure

CHARGE TYPE

Cumulative Cumulative Frequency Percent Frequency Percent DRUG POSS -METH 33 34.38 33 34.38 POSS -MARIJUANA 19 19.79 52 54.17 SALE -METH 17 17.71 69 71.88 POSS -CRACK 9 9.38 78 81.25 8 8.33 86 POSS -OTHER 89.58 SALE -MARIJUANA 4 4.17 90 93.75 POSS -ANHYDROUS AMMONIA 2 2.08 92 95.83 POSS -COCAINE 2 2.08 94 97.92 POSS -PARAPHERNALIA 1 1.04 95 98.96 SALE -COCAINE 1 1.04 96 100.00

TABLE 15 MID-MO UNIFIED STRIKE TEAM/NARC GRP DRUG AND NON DRUG ARREST CHARGES TOTAL ARRESTS = 212 QTRS 1 - 4, 2012

The FREQ Procedure

CHARGE TYPE

Cumulative Cumulative DRUG Frequency Percent Frequency Percent ****** SALE -MARIJUANA 70 35.00 70 35.00 SALE -CRACK 29 14.50 99 49.50 SALE -METH 23 11.50 122 61.00 POSS -MARIJUANA 20 10.00 142 71.00 159 79.50 SALE -HEROIN 17 8.50 POSS -OTHER 16 8.00 175 87.50 POSS -CRACK 6 3.00 181 90.50 5 186 93.00 POSS -PARAPHERNALIA 2.50 POSS -METH 4 2.00 190 95.00 POSS -PSUEDOEPHEDRINE 3 193 96.50 1.50 SALE -COCAINE 3 1.50 196 98.00 POSS -HEROIN 2 1.00 198 99.00 SALE -ECSTASY 1 0.50 199 99.50 SALE -LSD 1 0.50 200 100.00

TABLE 16 MINERAL AREA DRUG TASK FORCE DRUG AND NON DRUG ARREST CHARGES TOTAL ARRESTS = 590 QTRS 1 - 4, 2012

The FREQ Procedure

CHARGE TYPE

Cumulative Cumulative Frequency Percent Frequency Percent DRUG ****** POSS -METH 158 26.78 158 26.78 SALE -METH 154 26.10 312 52.88 POSS -PARAPHERNALIA 135 22.88 447 75.76 POSS -MARIJUANA 58 9.83 505 85.59 POSS -PSUEDOEPHEDRINE 31 5.25 536 90.85 POSS -ANHYDROUS AMMONIA 21 3.56 557 94.41 SALE -MARIJUANA 18 3.05 575 97.46 POSS -OTHER 6 1.02 581 98.47 POSS -HEROIN 3 0.51 584 98.98 2 0.34 586 99.32 POSS -COCAINE SALE -COCAINE 2 0.34 588 99.66 SALE -CRACK 2 0.34 590 100.00

TABLE 17 SW MO DRUG TASK FORCE DRUG AND NON DRUG ARREST CHARGES TOTAL ARRESTS = 90 QTRS 1 - 4, 2012

The FREQ Procedure

CHARGE TYPE

Cumulative Cumulative Frequency Percent Frequency Percent DRUG ****** SALE -METH 41 39.81 41 39.81 POSS -METH 25 24.27 66 64.08 SALE -MARIJUANA 13 12.62 79 76.70 POSS -PSUEDOEPHEDRINE 8 7.77 87 84.47 7 6.80 94 91.26 POSS -MARIJUANA POSS -OTHER 5 4.85 99 96.12 SALE -ECSTASY 2 1.94 101 98.06 POSS -HEROIN 0.97 102 99.03 1 POSS -PARAPHERNALIA 1 0.97 103 100.00

TABLE 18 CLAY COUNTY DRUG TASK FORCE DRUG AND NON DRUG ARREST CHARGES TOTAL ARRESTS = 79 QTRS 1 - 4, 2012

The FREQ Procedure

CHARGE TYPE

Cumulative Cumulative Frequency Percent Frequency Percent DRUG POSS -METH 34 31.78 34 31.78 POSS -MARIJUANA 21 19.63 55 51.40 76 71.03 SALE -MARIJUANA 21 19.63 87 81.31 POSS -OTHER 11 10.28 94 SALE -HEROIN 7 6.54 87.85 POSS -PARAPHERNALIA 5 4.67 99 92.52 SALE -METH 3 2.80 102 95.33 2 1.87 POSS -COCAINE 104 97.20 2 1.87 99.07 POSS -HEROIN 106 SALE -COCAINE 1 0.93 107 100.00

TABLE 19 NE MO NARCOTICS TASK FORCE DRUG AND NON DRUG ARREST CHARGES TOTAL ARRESTS = 93 QTRS 1 - 4, 2012

The FREQ Procedure

CHARGE TYPE

Cumulative Cumulative Frequency Percent Frequency Percent DRUG ****** POSS -PARAPHERNALIA 63 33.33 63 33.33 POSS -METH 36 19.05 99 52.38 POSS -MARIJUANA 33 17.46 132 69.84 SALE -METH 33 17.46 165 87.30 POSS -HEROIN 6 3.17 171 90.48 POSS -OTHER 6 3.17 177 93.65 SALE -MARIJUANA 5 2.65 182 96.30 4 2.12 POSS -CRACK 186 98.41 POSS -COCAINE 1 0.53 187 98.94 POSS -PSUEDOEPHEDRINE 1 0.53 188 99.47 SALE -CRACK 1 0.53 189 100.00

TABLE 20 BOOTHEEL DRUG TASK FORCE DRUG AND NON DRUG ARREST CHARGES TOTAL ARRESTS = 311 QTRS 1 - 4, 2012

The FREQ Procedure

CHARGE TYPE

Cumulative Cumulative Frequency Percent Frequency Percent DRUG SALE -METH 68 21.73 68 21.73 SALE -COCAINE 46 14.70 114 36.42 POSS -OTHER 42 13.42 156 49.84 SALE -CRACK 42 13.42 198 63.26 38 12.14 236 75.40 SALE -MARIJUANA 23 7.35 POSS -MARIJUANA 259 82.75 POSS -METH 23 7.35 282 90.10 POSS -PSUEDOEPHEDRINE 13 4.15 295 94.25 6 POSS -COCAINE 1.92 301 96.17 POSS -CRACK 6 1.92 307 98.08 SALE -ECSTASY 6 1.92 313 100.00

TABLE 21 PLATTE CO MULTIJUR ENF GRP DRUG AND NON DRUG ARREST CHARGES TOTAL ARRESTS = 117 QTRS 1 - 4, 2012

The FREQ Procedure

CHARGE TYPE

Cumulative Cumulative DRUG Frequency Percent Frequency Percent 80 35.09 80 35.09 POSS -MARIJUANA POSS -PARAPHERNALIA 69 30.26 149 65.35 POSS -OTHER 30 13.16 179 78.51 POSS -PCP 19 8.33 198 86.84 SALE -MARIJUANA 13 5.70 211 92.54 POSS -METH 11 4.82 222 97.37 SALE -METH 3 1.32 225 98.68 POSS -COCAINE 1 0.44 226 99.12 1 0.44 227 POSS -CRACK 99.56 SALE -COCAINE 228 100.00 1 0.44

TABLE 22 SE MISSOURI DRUG TASK FORCE DRUG AND NON DRUG ARREST CHARGES TOTAL ARRESTS = 381 QTRS 1 - 4, 2012

The FREQ Procedure

CHARGE TYPE

Cumulative Cumulative DRUG Frequency Percent Frequency Percent SALE -METH 131 34.38 131 34.38 POSS -METH 87 22.83 218 57.22 285 74.80 POSS -MARIJUANA 67 17.59 POSS -OTHER 21 5.51 306 80.31 320 83.99 POSS -PSUEDOEPHEDRINE 14 3.67 POSS -COCAINE 13 3.41 333 87.40 SALE -MARIJUANA 12 3.15 345 90.55 POSS -HEROIN 2.89 356 93.44 11 2.36 365 95.80 POSS -PARAPHERNALIA 9 POSS -CRACK 1.57 371 97.38 6 SALE -CRACK 4 1.05 375 98.43 2 0.52 377 POSS -ECSTASY 98.95 SALE -COCAINE 2 0.52 379 99.48 POSS -LSD 1 0.26 380 99.74 SALE -HEROIN 1 0.26 381 100.00

TABLE 23 ST CHARLES CO REG. DRUG TASK FORCE DRUG AND NON DRUG ARREST CHARGES TOTAL ARRESTS = 430 QTRS 1 - 4, 2012

The FREQ Procedure

CHARGE TYPE

Cumulative Cumulative DRUG Frequency Percent Frequency Percent SALE -MARIJUANA 133 27.71 133 27.71 POSS -MARIJUANA 76 15.83 209 43.54 POSS -PARAPHERNALIA 50 10.42 259 53.96 POSS -HEROIN 34 7.08 293 61.04 33 SALE -HEROIN 6.88 326 67.92 POSS -OTHER 30 6.25 356 74.17 POSS -PSUEDOEPHEDRINE 28 5.83 384 80.00 POSS -METH 23 4.79 407 84.79 SALE -METH 16 3.33 423 88.13 3.13 POSS -CRACK 15 438 91.25 SALE -CRACK 12 2.50 450 93.75 1.88 SALE -COCAINE 9 459 95.63 POSS -ECSTASY 7 1.46 466 97.08 POSS -COCAINE 1.25 472 98.33 6 POSS -LSD 3 0.63 475 98.96 SALE -ECSTASY 3 0.63 478 99.58 2 SALE -LSD 0.42 480 100.00

TABLE 24 STL CO MULTIJUR DRUG TASK FORCE DRUG AND NON DRUG ARREST CHARGES TOTAL ARRESTS = 750 QTRS 1 - 4, 2012

The FREQ Procedure

CHARGE TYPE

Cumulative Cumulative DRUG Frequency Percent Frequency Percent POSS -MARIJUANA 310 31.96 310 31.96 SALE -MARIJUANA 168 17.32 478 49.28 SALE -METH 107 11.03 585 60.31 POSS -HEROIN 66 6.80 651 67.11 SALE -CRACK 51 5.26 702 72.37 POSS -CRACK 50 5.15 752 77.53 SALE -HEROIN 47 4.85 799 82.37 38 3.92 POSS -OTHER 837 86.29 875 90.21 POSS -PARAPHERNALIA 38 3.92 POSS -METH 37 3.81 94.02 912 POSS -COCAINE 24 2.47 936 96.49 8 0.82 944 POSS -ECSTASY 97.32 SALE -LSD 7 0.72 951 98.04 POSS -ANHYDROUS AMMONIA 6 0.62 957 98.66 POSS -PSUEDOEPHEDRINE 5 0.52 962 99.18 99.59 SALE -PCP 4 0.41 966 2 0.21 SALE -COCAINE 968 99.79 2 100.00 SALE -ECSTASY 0.21 970

TABLE 25 METRO MULTIJUR UNDRCVR DRUG PROG.-STL CITY DRUG AND NON DRUG ARREST CHARGES TOTAL ARRESTS = 219 QTRS 1 - 4, 2012

The FREQ Procedure

CHARGE TYPE

Cumulative Cumulative Frequency Percent Frequency Percent DRUG SALE -MARIJUANA 91 24.33 91 24.33 POSS -MARIJUANA 75 20.05 166 44.39 POSS -PARAPHERNALIA 49 13.10 215 57.49 SALE -CRACK 38 10.16 253 67.65 POSS -OTHER 34 9.09 287 76.74 POSS -HEROIN 33 8.82 320 85.56 SALE -HEROIN 32 8.56 352 94.12 POSS -CRACK 9 2.41 361 96.52 5 POSS -COCAINE 1.34 366 97.86 POSS -ECSTASY 4 1.07 370 98.93 SALE -METH 2 0.53 372 99.47 POSS -METH 0.27 373 99.73 1 SALE -ECSTASY 1 0.27 374 100.00

TABLE 26 N MO DRUG TASK FORCE-ADAIR CO DRUG AND NON DRUG ARREST CHARGES TOTAL ARRESTS = 238 QTRS 1 - 4, 2012

The FREQ Procedure

CHARGE TYPE

Cumulative Cumulative DRUG Frequency Percent Frequency Percent ****** 72 29.88 SALE -CRACK 72 29.88 SALE -METH 37 15.35 109 45.23 POSS -MARIJUANA 34 14.11 143 59.34 POSS -METH 27 11.20 170 70.54 24 9.96 194 80.50 SALE -MARIJUANA POSS -PARAPHERNALIA 21 8.71 215 89.21 POSS -OTHER 13 5.39 228 94.61 SALE -COCAINE 5 2.07 233 96.68 97.93 POSS -CRACK 3 1.24 236 POSS -COCAINE 2 0.83 238 98.76 SALE -HEROIN 2 0.83 240 99.59 POSS -HEROIN 1 0.41 241 100.00

TABLE 27 S CENTRAL DRUG TASK FORCE-WEST PLAINS CITY DRUG AND NON DRUG ARREST CHARGES TOTAL ARRESTS = 108 QTRS 1 - 4, 2012

The FREQ Procedure

CHARGE TYPE

Cumulative Cumulative DRUG Frequency Percent Frequency Percent ****** 67 47.52 SALE -METH 67 47.52 POSS -METH 33 23.40 100 70.92 POSS -OTHER 13 9.22 113 80.14 9 6.38 POSS -MARIJUANA 122 86.52 POSS -PARAPHERNALIA 9 6.38 131 92.91 SALE -HEROIN 4 2.84 135 95.74 SALE -MARIJUANA 4 2.84 139 98.58 SALE -ECSTASY 2 1.42 141 100.00

TABLE 28 E CENTRAL DRUG TASK FORCE DRUG AND NON DRUG ARREST CHARGES TOTAL ARRESTS = 67 QTRS 1 - 4, 2012

The FREQ Procedure

CHARGE TYPE

Cumulative Cumulative Frequency Percent Frequency Percent DRUG ****** POSS -METH 30 20.83 30 20.83 POSS -MARIJUANA 25 17.36 55 38.19 POSS -PARAPHERNALIA 24 16.67 79 54.86 SALE -METH 24 16.67 103 71.53 20 13.89 123 85.42 SALE -MARIJUANA POSS -OTHER 10 6.94 133 92.36 POSS -ANHYDROUS AMMONIA 3 2.08 136 94.44 POSS -HEROIN 3 2.08 139 96.53 POSS -PSUEDOEPHEDRINE 2 1.39 141 97.92 POSS -COCAINE 0.69 98.61 1 142 POSS -CRACK 1 0.69 143 99.31 100.00 SALE -COCAINE 1 0.69 144

TABLE 29 MID-MO MULTIJUR DRUG TASK FORCE DRUG AND NON DRUG ARREST CHARGES TOTAL ARRESTS = 481 QTRS 1 - 4, 2012

The FREQ Procedure

CHARGE TYPE

Cumulative Cumulative Frequency Percent Frequency Percent DRUG ****** POSS -METH 185 38.46 185 38.46 SALE -METH 97 20.17 282 58.63 POSS -MARIJUANA 96 19.96 378 78.59 SALE -MARIJUANA 52 10.81 430 89.40 31 6.44 461 95.84 POSS -OTHER POSS -PSUEDOEPHEDRINE 7 1.46 468 97.30 POSS -HEROIN 5 1.04 473 98.34 POSS -PARAPHERNALIA 5 1.04 478 99.38 2 0.42 480 99.79 SALE -HEROIN POSS -LSD 481 100.00 1 0.21

TABLE 30 NITRO-GRUNDY TASK FORCE DRUG AND NON DRUG ARREST CHARGES TOTAL ARRESTS = 44 QTRS 1 - 4, 2012

The FREQ Procedure

CHARGE TYPE

Cumulative Cumulative DRUG Frequency Percent Frequency Percent 54 65.85 SALE -METH 54 65.85 POSS -METH 9 10.98 63 76.83 POSS -OTHER 5 6.10 68 82.93 SALE -HEROIN 4 4.88 72 87.80 3 3.66 75 91.46 POSS -MARIJUANA 2 2.44 POSS -COCAINE 77 93.90 POSS -PARAPHERNALIA 2 2.44 79 96.34 2 2.44 81 98.78 SALE -MARIJUANA POSS -ECSTASY 1 1.22 82 100.00

TABLE 31 FRANKLIN UNION DRUG TASK FORCE DRUG AND NON DRUG ARREST CHARGES TOTAL ARRESTS = 378 QTRS 1 - 4, 2012

The FREQ Procedure

CHARGE TYPE

Cumulative Cumulative Frequency Percent Frequency Percent DRUG 219 60.00 219 60.00 SALE -METH POSS -METH 76 20.82 295 80.82 POSS -MARIJUANA 20 5.48 315 86.30 SALE -MARIJUANA 18 4.93 333 91.23 POSS -OTHER 16 4.38 349 95.62 POSS -HEROIN 13 3.56 362 99.18 POSS -CRACK 1 0.27 363 99.45 SALE -CRACK 0.27 99.73 1 364 0.27 365 100.00 SALE -HEROIN 1

TABLE 32 CNET - BATES CO SHERIFF DRUG AND NON DRUG ARREST CHARGES TOTAL ARRESTS = 130 QTRS 1 - 4, 2012

The FREQ Procedure

CHARGE TYPE

QTRS 1 - 4, 2012 NO. NO. REVERSE NO. VALUE OF DRUG DRUG FREE VALUE OF REVERSE TOTAL VALUE VALUE OF BUYS BUYS SAMPLES DRUGS BOUGHT DRUGS BOUGHT OF BUYS FREE SAMPLES

Sum Sum Sum Sum Sum Sum Sum

DRUG TASK FORCE

MUNICIPAL ENF GRP AGAINST DRUG ABUSE BRIDGETON 9 0 0 \$1,240 0 \$1,240 0

 BUCHANAN CO DRUG

 STRIKE FORCE
 218
 0
 \$13,677
 0
 \$13,677
 0

LAKE AREA NARCOTICS ENF GRP 107 0 1 \$13,980 0 \$13,980 \$20

COMBINED OZARKS MULTIJUR ENF TEAM-GREENE CO 151 0 0 \$14,769 0 \$14,769 0

JACKSON CO MULTIJUR DRUG TASK FORCE 139 0 0 \$169,225 0 \$169,225 0

JASPER CO DRUG TASK FORCE 61 0 0 \$24,000 0 \$24,000 0

QTRS 1 - 4, 2012 NO. NO. REVERSE NO. VALUE OF DRUG DRUG FREE VALUE OF REVERSE TOTAL VALUE VALUE OF BUYS BUYS SAMPLES DRUGS BOUGHT DRUGS BOUGHT OF BUYS FREE SAMPLES

Sum Sum Sum Sum Sum Sum Sum

DRUG TASK FORCE

NARC. ACTIVITIES REDCTN. COALTN.-JEFFERSON CO 30 2 0 \$2,840 \$50 \$2,890 0

KC MULTIJUR DRUG TASK FORCE 0 0 0 0 0 0 0

LAFAYETTE CO NARCOTICS UNIT 12 0 0 \$1,395 0 \$1,395 0

MID-MO UNIFIED STRIKE TEAM/NARC GRP 271 1 0 \$41,669 \$20,000 \$61,669 0

MINERAL AREA DRUG TASK FORCE 12 0 0 \$1,030 0 \$1,030 0

 SW MO DRUG TASK

 FORCE
 6
 0
 \$540
 0
 \$540
 0

QTRS 1 - 4, 2012 NO. NO. REVERSE NO. VALUE OF DRUG DRUG FREE VALUE OF REVERSE TOTAL VALUE VALUE OF BUYS BUYS SAMPLES DRUGS BOUGHT DRUGS BOUGHT OF BUYS FREE SAMPLES

Sum Sum Sum Sum Sum Sum Sum

DRUG TASK FORCE

 CLAY COUNTY DRUG

 TASK FORCE
 94
 0
 \$22,472
 0
 \$22,472
 0

NE MO NARCOTICS TASK FORCE 48 2 1 \$3,460 \$390 \$3,850 \$15

 BOOTHEEL DRUG TASK

 FORCE
 180
 0
 \$26,429
 0
 \$26,429
 0

 PLATTE CO MULTIJUR

 ENF GRP
 4
 0
 \$1,431
 0
 \$1,431
 0

SE MISSOURI DRUG TASK FORCE 357 0 0 \$39,595 0 \$39,595 0

 ST CHARLES CO REG.

 DRUG TASK FORCE
 263
 0
 \$34,134
 0
 \$34,134
 \$8,240

STL CO MULTIJUR

DRUG TASK FORCE 203 7 0 \$38,940 \$1,700 \$40,640 0

QTRS 1 - 4, 2012 NO. NO. REVERSE NO. VALUE OF DRUG DRUG FREE VALUE OF REVERSE TOTAL VALUE VALUE OF BUYS BUYS SAMPLES DRUGS BOUGHT DRUGS BOUGHT OF BUYS FREE SAMPLES

Sum Sum Sum Sum Sum Sum

DRUG TASK FORCE

METRO MULTIJUR UNDRCVR DRUG PROG.											
STL CITY	CITY 168		0	\$9,9	\$9,902		\$9,902		0		
N MO DRUG TAS FORCE-ADAIR C		35	0	1	\$2.782		0	\$2,782	\$50		
rokel fibriik e	0	55	Ū		<i>\$2,762</i>		0	<i>42,702</i>	φ50		
S CENTRAL DRUG											
TASK FORCE-WEST											
PLAINS CITY	146	0	2	\$2	1,661	0	\$2	21,661	\$53		
EAST CENTRAL DRUG											
TASK FORCE 80		0	0	0 \$12,107			\$1	2,107	0		
MID-MO MULTIJ	UR										
DRUG TASK FOR	CE	0	0	0	0	()	0	0		
NITRO-GRUNDY	TF	37	0	0	\$60,73	0	0	\$60,73	80 0		
FRANKLIN UNIO	N TF	5	0	1	\$6,050)	0	\$6,050	\$100		

QTRS 1 - 4, 2012 NO.

NO. REVERSE NO. VALUE OF DRUG DRUG FREE VALUE OF REVERSE TOTAL VALUE VALUE OF BUYS BUYS SAMPLES DRUGS BOUGHT DRUGS BOUGHT OF BUYS FREE SAMPLES

Sum Sum Sum Sum Sum Sum Sum

DRUG TASK FORCE

 CNET - BATES CO

 SHERIFF
 23
 0
 \$1,615
 0
 \$1,615
 0

STATEWIDE TOTAL 2659 12 6 \$565,673 \$22,140 \$587,813 \$8,478

QTRS 1 - 4, 2012 DOLLARS NO. ACTIVE EXPENDED ON INFORMANTS INFORMANTS

Sum Sum

DRUG TASK FORCE

MUNICIPAL ENF GRP AGAINST DRUG ABUSE BRIDGETON 0 \$0

BUCHANAN CO DRUG STRIKE FORCE 45 \$10,088

LAKE AREA NARCOTICS ENF GRP 55 \$10,939

COMBINED OZARKS MULTIJUR ENF TEAM-GREENE CO 24 \$1,685

JACKSON CO MULTIJUR DRUG TASK FORCE 29 \$4,697

JASPER CO DRUG TASK FORCE 21 \$11,300

NARC. ACTIVITIES REDCTN. COALTN.-JEFFERSON CO 0 \$0

QTRS 1 - 4, 2012 DOLLARS NO. ACTIVE EXPENDED ON INFORMANTS INFORMANTS

Sum Sum

DRUG TASK FORCE

KC MULTIJUR DRUG TASK FORCE 1 \$200

LAFAYETTE CO NARCOTICS UNIT 0 \$0

MID-MO UNIFIED STRIKE TEAM/NARC GRP 26 \$7,699

MINERAL AREA DRUG TASK FORCE 0 \$0

SW MO DRUG TASK FORCE 1 \$200

CLAY COUNTY DRUG TASK FORCE 4 \$2,631

NE MO NARCOTICS TASK FORCE 5 \$475

QTRS 1 - 4, 2012 DOLLARS NO. ACTIVE EXPENDED ON INFORMANTS INFORMANTS

Sum Sum

DRUG TASK FORCE

BOOTHEEL DRUG TASK FORCE 27 \$2,440

PLATTE CO MULTIJUR ENF GRP 0 \$0

SE MISSOURI DRUG TASK FORCE 107 \$7,900

ST CHARLES CO REG. DRUG TASK FORCE 17 \$1,935

STL CO MULTIJUR DRUG TASK FORCE 176 \$12,650

METRO MULTIJUR UNDRCVR DRUG PROG. STL CITY 17 \$6,615

N MO DRUG TASK

FORCE-ADAIR CO 4 \$290

QTRS 1 - 4, 2012 DOLLARS NO. ACTIVE EXPENDED ON INFORMANTS INFORMANTS

Sum Sum

DRUG TASK FORCE

S CENTRAL DRUG TASK FORCE-WEST PLAINS CITY	28	\$5,7	767
EAST CENTRAL DRU TASK FORCE	IG 22	\$1,	864
MID-MO MULTIJUR DRUG TASK FORCE		0	\$0
NITRO-GRUNDY TF		1	\$2,000
FRANKLIN UNION T	F	6	\$2,900
CNET - BATES CO SHERIFF 9)	\$775	
STATEWIDE TOTAL		625	\$95,050

QTRS 1 - 4, 2012 PSUEDO- ANHYDR-/EPHED- OUS OTHER MARIJUANA COCAINE CRACK METH HEROIN LSD PCP ECSTASY RINE AMMONIA DRUGS

OUNCES OUNCES OUNCES OUNCES OUNCES OUNCES OUNCES OUNCES OUNCES OUNCES

DRUG TASK FORCE

MUNICIPAL ENF GRP AGAINST DRUG ABUSE BRIDGETON 0.31 0 0.02 0 0.17 0 0 0 0 0 0 BUCHANAN CO DRUG STRIKE FORCE 28.09 9.03 6.12 1.66 0.13 0 0 2.02 0 0 4.76 LAKE AREA NARCOTICS ENF GRP 104.19 0 1.37 0.32 0.32 0 0 0 0 0 0.08 COMBINED OZARKS MULTIJUR ENF TEAM-GREENE CO 51.47 0.45 0 1.43 0.07 0 0 0 0 0 2.88 JACKSON CO MULTIJUR DRUG TASK FORCE 32.38 16.80 13.22 103.92 4.57 0 4.32 0 0 0 34.28 JASPER CO DRUG TASK FORCE 11.00 0.14 1.25 2.13 0 0 0 0 0 0 0.28 NARC. ACTIVITIES REDCTN. COALTN.-

0 0 0 0.35 0 0 0 0 0 0 0.11

(Continued)

JEFFERSON CO

QTRS 1 - 4, 2012 PSUEDO- ANHYDR-/EPHED- OUS OTHER MARIJUANA COCAINE CRACK METH HEROIN LSD PCP ECSTASY RINE AMMONIA DRUGS

OUNCES OUNCES OUNCES OUNCES OUNCES OUNCES OUNCES OUNCES OUNCES OUNCES

DRUG TASK FORCE

KC MULTIJUR DRUG

 TASK FORCE
 0
 0
 0
 0
 0
 0
 0
 0
 0
 0
 0
 0
 0
 0
 0
 0
 0
 0
 0
 0
 0
 0
 0
 0
 0
 0
 0
 0
 0
 0
 0
 0
 0
 0
 0
 0
 0
 0
 0
 0
 0
 0
 0
 0
 0
 0
 0
 0
 0
 0
 0
 0
 0
 0
 0
 0
 0
 0
 0
 0
 0
 0
 0
 0
 0
 0
 0
 0
 0
 0
 0
 0
 0
 0
 0
 0
 0
 0
 0
 0
 0
 0
 0
 0
 0
 0
 0
 0
 0
 0
 0
 0
 0
 0
 0
 0
 0
 0
 0
 0
 0
 0
 0
 0
 0

LAFAYETTE CO NARCOTICS UNIT 1.52 0 0.07 0.57 0 0 0 0 0 0 0.17

MID-MO UNIFIED

 STRIKE TEAM/NARC

 GRP
 25.29
 1.16
 7.28
 5.07
 2.05
 0
 0
 0
 0
 0.07

 MINERAL AREA DRUG

 TASK FORCE
 0.17
 0
 0.09
 0.07
 0
 0
 0
 0.21

 SW MO DRUG TASK

 FORCE
 0.19
 0
 0
 0
 0
 0
 0
 0
 0
 0
 0
 0
 0
 0
 0
 0
 0
 0
 0
 0
 0
 0
 0
 0
 0
 0
 0
 0
 0
 0
 0
 0
 0
 0
 0
 0
 0
 0
 0
 0
 0
 0
 0
 0
 0
 0
 0
 0
 0
 0
 0
 0
 0
 0
 0
 0
 0
 0
 0
 0
 0
 0
 0
 0
 0
 0
 0
 0
 0
 0
 0
 0
 0
 0
 0
 0
 0
 0
 0
 0
 0
 0
 0
 0
 0
 0
 0
 0
 0
 0
 0
 0
 0
 0
 0
 0
 0
 0
 0
 0
 0
 0
 0

CLAY COUNTY DRUG

 TASK FORCE
 18.96
 0
 0
 5.60
 0
 0
 0
 0
 2.32

NE MO NARCOTICS

 TASK FORCE
 21.74
 0.25
 0.02
 0.25
 0.20
 0
 0
 0
 0
 0
 0
 0
 0
 0
 0
 0
 0
 0
 0
 0
 0
 0
 0
 0
 0
 0
 0
 0
 0
 0
 0
 0
 0
 0
 0
 0
 0
 0
 0
 0
 0
 0
 0
 0
 0
 0
 0
 0
 0
 0
 0
 0
 0
 0
 0
 0
 0
 0
 0
 0
 0
 0
 0
 0
 0
 0
 0
 0
 0
 0
 0
 0
 0
 0
 0
 0
 0
 0
 0
 0
 0
 0
 0
 0
 0
 0
 0
 0
 0
 0
 0
 0
 0
 0
 0
 0
 0
 0
 0
 0
 0
 0
 0
 0
 0</

QTRS 1 - 4, 2012 PSUEDO- ANHYDR-/EPHED- OUS OTHER MARIJUANA COCAINE CRACK METH HEROIN LSD PCP ECSTASY RINE AMMONIA DRUGS

OUNCES OUNCES OUNCES OUNCES OUNCES OUNCES OUNCES OUNCES OUNCES OUNCES

DRUG TASK FORCE

 BOOTHEEL DRUG TASK

 FORCE
 6.86
 53.86
 6.03
 1.41
 1.25
 0
 0
 0
 0
 0.01

 PLATTE CO MULTIJUR

 ENF GRP
 0
 0.94
 0
 0
 0
 0
 0
 0
 0
 0
 0
 0
 0
 0
 0
 0
 0
 0
 0
 0
 0
 0
 0
 0
 0
 0
 0
 0
 0
 0
 0
 0
 0
 0
 0
 0
 0
 0
 0
 0
 0
 0
 0
 0
 0
 0
 0
 0
 0
 0
 0
 0
 0
 0
 0
 0
 0
 0
 0
 0
 0
 0
 0
 0
 0
 0
 0
 0
 0
 0
 0
 0
 0
 0
 0
 0
 0
 0
 0
 0
 0
 0
 0
 0
 0
 0
 0
 0
 0
 0
 0
 0
 0
 0
 0
 0
 0
 0
 0
 0
 0
 0
 0<

SE MISSOURI DRUG TASK FORCE 47.09 2.93 9.46 3.42 0.35 0 0 0 0 1.41

 ST CHARLES CO REG.

 DRUG TASK FORCE
 39.52
 1.07
 4.44
 0.32
 3.43
 0
 0
 0.16
 0
 0

 STL CO MULTIJUR

 DRUG TASK FORCE
 61.48
 0.03
 0.99
 0.06
 11.56
 0
 0
 0
 0
 0
 0
 0
 0
 0
 0
 0
 0
 0
 0
 0
 0
 0
 0
 0
 0
 0
 0
 0
 0
 0
 0
 0
 0
 0
 0
 0
 0
 0
 0
 0
 0
 0
 0
 0
 0
 0
 0
 0
 0
 0
 0
 0
 0
 0
 0
 0
 0
 0
 0
 0
 0
 0
 0
 0
 0
 0
 0
 0
 0
 0
 0
 0
 0
 0
 0
 0
 0
 0
 0
 0
 0
 0
 0
 0
 0
 0
 0
 0
 0
 0
 0
 0
 0
 0
 0
 0
 0
 0
 0
 0
 0
 0<

METRO MULTIJUR UNDRCVR DRUG PROG.

STL CITY 12.25 0 2.57 0.02 2.03 0 0 0.03 0 0 0.38

N MO DRUG TASK

FORCE-ADAIR CO 15.51 0 0.07 0.05 0 0 0 0.10 0 0 0.12

QTRS 1 - 4, 2012 PSUEDO- ANHYDR-/EPHED- OUS OTHER MARIJUANA COCAINE CRACK METH HEROIN LSD PCP ECSTASY RINE AMMONIA DRUGS

OUNCES OUNCES

DRUG TASK FORCE

S CENTRAL DRUG TASK FORCE-WEST PLAINS CITY 19.76 0.02 0 5.83 0.03 0 0 0 0.20 0 1.74 EAST CENTRAL DRUG TASK FORCE 4.90 4.86 0.41 0.19 0.07 0 0 0 0 0 0 MID-MO MULTIJUR DRUG TASK FORCE 0 0 0 0 0 0 0 0 0 0 0 NITRO-GRUNDY TF 11.85 1.49 3.11 34.67 0 0 1.69 1.00 0 0 0 FRANKLIN UNION TF 1.50 0 0 0 0 0 0 0 211.62 0 0 CNET - BATES CO SHERIFF 8.25 0 0 0.32 0 0 0 0 0 0 0 STATEWIDE TOTAL 524.28 93.03 56.44 167.68 26.30 0 6.01 3.31 211.82 0 48.89

QTRS 1 - 4, 2012 ANHYDR-PSUEDO- OUS /EPHED- AMMONI- OTHER MARIJUANA COCAINE CRACK METH HEROIN LSD PCP ECSTASY RINE A* DRUGS

DOSES DOSES DOSES DOSES DOSES DOSES DOSES DOSES DOSES DOSES

DRUG TASK FORCE

MUNICIPAL ENF GRP AGAINST DRUG ABUSE BRIDGETON 0 0 0 0 69 0 0 0 0 0 0 BUCHANAN CO DRUG STRIKE FORCE 0 0 0 0 30 0 0 33 0 0 122 LAKE AREA NARCOTICS ENF GRP 0 0 0 0 320 0 0 0 0 0 0 COMBINED OZARKS MULTIJUR ENF TEAM-GREENE CO 0 0 0 0 65 10 136 0 0 0 187 JACKSON CO MULTIJUR DRUG TASK 0 0 0 0 0 0 0 FORCE 0 0 0 33 JASPER CO DRUG

0 0 0 0 0 0 0 0 0 0 0

(Continued)

TASK FORCE

QTRS 1 - 4, 2012 ANHYDR-PSUEDO- OUS /EPHED- AMMONI- OTHER MARIJUANA COCAINE CRACK METH HEROIN LSD PCP ECSTASY RINE A* DRUGS

DOSES DOSES DOSES DOSES DOSES DOSES DOSES DOSES DOSES DOSES

DRUG TASK FORCE

NARC. ACTIVITIES REDCTN. COALTN.-JEFFERSON CO 1 0 0 0 19 0 0 0 0 0 0 KC MULTIJUR DRUG TASK FORCE 0 0 0 0 0 0 0 0 0 0 0 LAFAYETTE CO NARCOTICS UNIT 0 0 0 0 0 0 0 4 0 0 0 MID-MO UNIFIED STRIKE TEAM/NARC 0 0 0 0 0 0 GRP 0 0 152 0 0 MINERAL AREA DRUG TASK FORCE 0 0 0 0 0 0 0 0 0 0 0 SW MO DRUG TASK FORCE 0 0 0 0 4 0 0 0 0 0 3

(Continued)

QTRS 1 - 4, 2012 ANHYDR-PSUEDO- OUS /EPHED- AMMONI- OTHER MARIJUANA COCAINE CRACK METH HEROIN LSD PCP ECSTASY RINE A* DRUGS

DOSES DOSES DOSES DOSES DOSES DOSES DOSES DOSES DOSES DOSES

DRUG TASK FORCE

CLAY COUNTY DRUG TASK FORCE 0 0 0 0 93 0 3 0 0 0 333 NE MO NARCOTICS TASK FORCE 0 0 0 0 36 0 0 0 0 0 103 BOOTHEEL DRUG TASK FORCE 0 0 0 0 0 0 0 0 0 0 215 PLATTE CO MULTIJUR ENF GRP 0 0 0 0 0 0 0 0 0 0 60 SE MISSOURI DRUG TASK FORCE 0 0 0 0 0 0 0 0 100 0 74 ST CHARLES CO REG. DRUG TASK FORCE 0 0 0 0 564 38 0 8 0 0 605

(Continued)

QTRS 1 - 4, 2012 ANHYDR-PSUEDO- OUS /EPHED- AMMONI- OTHER MARIJUANA COCAINE CRACK METH HEROIN LSD PCP ECSTASY RINE A* DRUGS

DOSES DOSES DOSES DOSES DOSES DOSES DOSES DOSES DOSES DOSES

DRUG TASK FORCE

STL CO MULTIJUR DRUG TASK FORCE	1	0	0	0	0	0	0	0	0	0	0	0	
METRO MULTIJUR UNDRCVR DRUG PI STL CITY	ROG. 0	0	0	0	108	0	0	0	0	0	103		
N MO DRUG TASK FORCE-ADAIR CO		0	0	0	0	0	0	0	0	0	0	8	
S CENTRAL DRUG TASK FORCE-WEST PLAINS CITY	0	0	0	0	0	0	0	0	45	0	625		
EAST CENTRAL DR TASK FORCE	UG 0	0	0	0	0	0	0	0	0	5	192		
MID-MO MULTIJUR DRUG TASK FORCE		0	0	0	0	0	0	0	0	0	0	0	

(Continued)

QTRS 1 - 4, 2012 ANHYDR-PSUEDO- OUS /EPHED- AMMONI- OTHER MARIJUANA COCAINE CRACK METH HEROIN LSD PCP ECSTASY RINE A* DRUGS

DOSES DOSES DOSES DOSES DOSES DOSES DOSES DOSES DOSES DOSES

DRUG TASK FORCE

NITRO-GRUNDY T	F	0	0	0	0	0	0	0	0	0	0	30	
FRANKLIN UNION	TF	0	0	0	0	0	0	0	0	0	0	0	
CNET - BATES CO SHERIFF	0	0	0	0	0	0	0 0) 0	0	2	6		
STATEWIDE TOTA	L	1	0	0	0	988	48	139	41	1	45	5	3195

QTRS 1 - 4, 2012 WARRANTS WARRANTS APPLIED WARRANTS WARRANTS SERVED/ARREST CONSENT FOR AUTHORIZED SERVED MADE SEARCHES FREQ FREQ FREQ % FREQ DRUG TASK FORCE MUNICIPAL ENF GRP AGAINST DRUG ABUSE BRIDGETON 5 5 5 5 100.0 44 BUCHANAN CO DRUG STRIKE FORCE 36 36 36 36 100.0 68 LAKE AREA NARCOTICS ENF GRP 87 87 87 87 100.0 109 COMBINED OZARKS MULTIJUR ENF TEAM-GREENE CO 111 111 111 111 100.0 123

JACKSON CO MULTIJUR DRUG TASK FORCE 36 36 36 34 94.4 59

 JASPER CO DRUG

 TASK FORCE
 83
 83
 75
 74
 98.7
 37

NARC. ACTIVITIES REDCTN. COALTN.-JEFFERSON CO 45 45 43 39 90.7 178

QTRS 1 - 4, 2012 WARRANTS WARRANTS APPLIED WARRANTS WARRANTS SERVED/ARREST CONSENT FOR AUTHORIZED SERVED MADE SEARCHES FREQ FREQ FREQ FREQ % FREQ DRUG TASK FORCE KC MULTIJUR DRUG
 TASK FORCE
 70
 70
 70
 68
 97.1
 1370
 LAFAYETTE CO NARCOTICS UNIT 25 25 25 22 88.0 20 MID-MO UNIFIED STRIKE TEAM/NARC 29 29 29 29 100.0 12 GRP MINERAL AREA DRUG TASK FORCE 16 16 16 16 100.0 133 SW MO DRUG TASK FORCE 17 17 17 17 100.0 77 CLAY COUNTY DRUG TASK FORCE 12 12 11 9 81.8 7 NE MO NARCOTICS TASK FORCE 24 24 23 23 100.0 76

QTRS 1 - 4, 2012 WARRANTS WARRANTS APPLIED WARRANTS WARRANTS SERVED/ARREST CONSENT FOR AUTHORIZED SERVED MADE SEARCHES FREQ FREQ FREQ FREQ % FREQ DRUG TASK FORCE BOOTHEEL DRUG TASK FORCE 29 29 29 29 100.0 162 PLATTE CO MULTIJUR ENF GRP 13 12 12 12 100.0 46 SE MISSOURI DRUG
 TASK FORCE
 120
 121
 120
 105
 87.5
 128
 ST CHARLES CO REG. DRUG TASK FORCE 85 85 83 83 100.0 154 STL CO MULTIJUR DRUG TASK FORCE 49 48 43 34 79.1 324 METRO MULTIJUR UNDRCVR DRUG PROG. STL CITY 44 44 44 34 77.3 3 N MO DRUG TASK FORCE-ADAIR CO 58 58 58 47 81.0 21

QTRS 1 - 4, 2012 WARRANTS WARRANTS APPLIED WARRANTS WARRANTS SERVED/ARREST CONSENT FOR AUTHORIZED SERVED MADE SEARCHES FREQ FREQ FREQ FREQ % FREQ DRUG TASK FORCE S CENTRAL DRUG TASK FORCE-WEST PLAINS CITY 37 37 37 30 81.1 28 EAST CENTRAL DRUG TASK FORCE 32 32 32 31 96.9 27 MID-MO MULTIJUR DRUG TASK FORCE 72 72 72 72 100.0 121 NITRO-GRUNDY TF 23 22 22 9 40.9 30 FRANKLIN UNION TF 38 38 38 28 73.7 55 CNET - BATES CO SHERIFF 14 14 14 14 100.0 68 STATEWIDE TOTAL 1210 1208 1188 1098 92.4 3480

TABLE 38 ERADICATED MARIJUANA OUNCES BY MULTI-JURISDICTIONAL DRUG TASK FORCE

QTRS 1 - 4, 2012 OUNCES OUNCES OUNCES CULT SINS PLANTS PLANTS WILD MARIJU- MARIJU- PLANTS WILD CULT SINS MARIJUANA ANA ANA MARIJUANA MARIJUANA

TOTAL TOTAL TOTAL TOTAL TOTAL TOTAL

DRUG TASK FORCE

MUNICIPAL ENF GRP AGAINST DRUG ABUSE BRIDGETON 0 0 0 128 0

BUCHANAN CO DRUG STRIKE FORCE 32000.00 0 0 0 0 0

LAKE AREA NARCOTICS ENF GRP 0 0 0 3 190 0

COMBINED OZARKS MULTIJUR ENF TEAM-GREENE CO 0 0 0 122 0

JACKSON CO MULTIJUR DRUG TASK FORCE 0 0.38 0 0 44 0

JASPER CO DRUG TASK FORCE 0 0 0 0 0 0

QTRS 1 - 4, 2012 OUNCES OUNCES OUNCES CULT SINS PLANTS PLANTS WILD MARIJU- MARIJU- PLANTS WILD CULT SINS MARIJUANA ANA ANA MARIJUANA MARIJUANA

TOTAL TOTAL TOTAL TOTAL TOTAL TOTAL

DRUG TASK FORCE

NARC. ACTIVITIES REDCTN. COALTN.-JEFFERSON CO 0 0 0 5 0

KC MULTIJUR DRUG TASK FORCE 0 0 0 0 20 39

LAFAYETTE CO NARCOTICS UNIT 0 0 0 0 0 0

MID-MO UNIFIED STRIKE TEAM/NARC GRP 0 0 0 0 2 0

MINERAL AREA DRUG TASK FORCE 0 0 0 809 0

 SW MO DRUG TASK

 FORCE
 85.44
 3.52
 0
 0
 93
 0

QTRS 1 - 4, 2012 OUNCES OUNCES OUNCES CULT SINS PLANTS PLANTS WILD MARIJU- MARIJU- PLANTS WILD CULT SINS MARIJUANA ANA ANA MARIJUANA MARIJUANA

TOTAL TOTAL TOTAL TOTAL TOTAL TOTAL

DRUG TASK FORCE

CLAY COUNTY DRUG TASK FORCE 0 0 0 0 0 0

 NE MO NARCOTICS

 TASK FORCE
 0
 0
 60
 56
 0

BOOTHEEL DRUG TASKFORCE00070

 PLATTE CO MULTIJUR

 ENF GRP
 0
 0
 0
 5,006
 0

SE MISSOURI DRUG TASK FORCE 0 0 0 11 68 0

ST CHARLES CO REG. DRUG TASK FORCE 0 0 0 32 0 0

 STL CO MULTIJUR

 DRUG TASK FORCE
 32.48 3124.48
 0
 100
 10
 0

QTRS 1 - 4, 2012 OUNCES OUNCES OUNCES CULT SINS PLANTS PLANTS WILD MARIJU- MARIJU- PLANTS WILD CULT SINS MARIJUANA ANA ANA MARIJUANA MARIJUANA MARIJUANA

TOTAL TOTAL TOTAL TOTAL TOTAL TOTAL

DRUG TASK FORCE

METRO MULTIJUR UNDRCVR DRUG PROG. STL CITY 0 0 0 0 0 0

N MO DRUG TASK FORCE-ADAIR CO 0 0 0 531 0

S CENTRAL DRUG TASK FORCE-WEST PLAINS CITY 0 0 0 0 43 0

EAST CENTRAL DRUG

 TASK FORCE
 0
 0
 0
 1
 26
 0

MID-MO MULTIJUR

DRUG TASK FORCE 0 0 0 0 3,401 0

NITRO-GRUNDY TF 0 0 0 0 0 0

FRANKLIN UNION TF 0 0 0 5 125 0

QTRS 1 - 4, 2012 OUNCES OUNCES OUNCES CULT SINS PLANTS PLANTS WILD MARIJU- MARIJU- PLANTS WILD CULT SINS MARIJUANA ANA ANA MARIJUANA MARIJUANA MARIJUANA

TOTAL TOTAL TOTAL TOTAL TOTAL TOTAL

DRUG TASK FORCE

 CNET - BATES CO

 SHERIFF
 11.00
 0
 0
 2,286
 0

STATEWIDE TOTAL 320128.92 3128.38 0 212 12,972 39

QTRS 1 - 4, 2012 METH LABS

TOTAL

DRUG TASK FORCE

MUNICIPAL ENF GRP AGAINST DRUG ABUSE BRIDGETON 20

BUCHANAN CO DRUG STRIKE FORCE 4

LAKE AREA NARCOTICS ENF GRP 108

COMBINED OZARKS MULTIJUR ENF TEAM-GREENE CO 108

JACKSON CO MULTIJUR DRUG TASK FORCE 1

JASPER CO DRUGTASK FORCE76

NARC. ACTIVITIES REDCTN. COALTN.-JEFFERSON CO 295

QTRS 1 - 4, 2012 METH LABS

TOTAL

DRUG TASK FORCE

KC MULTIJUR DRUG TASK FORCE 0

LAFAYETTE CO NARCOTICS UNIT 3

MID-MO UNIFIED STRIKE TEAM/NARC GRP 13

MINERAL AREA DRUG TASK FORCE 176

SW MO DRUG TASK FORCE 86

CLAY COUNTY DRUG TASK FORCE 2

NE MO NARCOTICS

TASK FORCE93

QTRS 1 - 4, 2012 METH LABS

TOTAL

DRUG TASK FORCE

BOOTHEEL DRUG TASK FORCE 13

PLATTE CO MULTIJUR ENF GRP 1

SE MISSOURI DRUG TASK FORCE 121

ST CHARLES CO REG. DRUG TASK FORCE 150

STL CO MULTIJUR DRUG TASK FORCE 84

METRO MULTIJUR

UNDRCVR DRUG PROG. STL CITY 38

N MO DRUG TASK

FORCE-ADAIR CO 45

QTRS 1 - 4, 2012 METH LABS

TOTAL

DRUG TASK FORCE

S CENTRAL DRUG TASK FORCE-WEST PLAINS CITY 62

EAST CENTRAL DRUG TASK FORCE 43

MID-MO MULTIJUR DRUG TASK FORCE 48

NITRO-GRUNDY TF 3

FRANKLIN UNION TF 111

CNET - BATES CO SHERIFF 5

STATEWIDE TOTAL 1709

QTRS 1 - 4, 2012

PSUEDO-

/EPHED-VALUE OF DRUGS MARIJUANA COCAINE CRACK METH HEROIN LSD PCP ECSTASY RINE SEIZED OUNCES OUNCES OUNCES OUNCES OUNCES OUNCES OUNCES OUNCES

TOTAL TOTAL TOTAL TOTAL TOTAL TOTAL TOTAL TOTAL TOTAL TOTAL

DRUG TASK FORCE

MUNICIPAL ENF GRP AGAINST DRUG ABUSE

BRIDGETON \$412,125 1,817.20 13.36 4.78 39.88 23.41 16.00 0 0 2.02

BUCHANAN CO DRUG

STRIKE FORCE \$721,140 144.53 1.22 2.34 8.27 0.59 0 0 0.91 1.76

LAKE AREA

NARCOTICS ENF GRP \$374,130 430.16 0.27 0.01 118.36 0.16 0 0 0

COMBINED OZARKS

MULTIJUR ENF TEAM-

GREENE CO \$2,172,110 29,030.34 0.66 1.00 56.36 0.17 0.17 0 0.64 0

JACKSON CO

MULTIJUR DRUG TASK FORCE \$5,747,604 2,812.77 396.05 3.34 32219.3 0 0 0.98 0 0

JASPER CO DRUG

 TASK FORCE
 \$95,500
 647.81
 0.73
 3.21
 11.87
 0
 0
 0
 0
 0
 0
 0
 0
 0
 0
 0
 0
 0
 0
 0
 0
 0
 0
 0
 0
 0
 0
 0
 0
 0
 0
 0
 0
 0
 0
 0
 0
 0
 0
 0
 0
 0
 0
 0
 0
 0
 0
 0
 0
 0
 0
 0
 0
 0
 0
 0
 0
 0
 0
 0
 0
 0
 0
 0
 0
 0
 0
 0
 0
 0
 0
 0
 0
 0
 0
 0
 0
 0
 0
 0
 0
 0
 0
 0
 0
 0
 0
 0
 0
 0
 0
 0
 0
 0
 0
 0
 0
 0
 0
 0
 0
 0
 0
 0
 <t

QTRS 1 - 4, 2012 VALUE OF DRUGS MARIJUANA COCAINE CRACK METH HEROIN LSD PCP ECSTASY RINE SEIZED OUNCES OUNCES OUNCES OUNCES OUNCES OUNCES OUNCES OUNCES

TOTAL TOTAL TOTAL TOTAL TOTAL TOTAL TOTAL TOTAL TOTAL TOTAL

DRUG TASK FORCE

NARC. ACTIVITIES

 REDCTN. COALTN.

 JEFFERSON CO
 \$209,390
 2,262.79
 0.87
 0
 10.76
 1.02
 0
 0
 11.24

KC MULTIJUR DRUG

 TASK FORCE
 \$30,582,042
 70,904.97
 1341.29
 0
 3925.82
 205.74
 0
 193.72
 0
 0

LAFAYETTE CO

NARCOTICS UNIT \$107,777 689.34 1.69 0 6.60 0 0 0 0 0

MID-MO UNIFIED

STRIKE TEAM/NARC

GRP \$420,650 552.49 1.16 3.47 85.29 1.24 0.03 0 0.04 7.05

MINERAL AREA DRUG

 TASK FORCE
 \$227,320
 266.82
 0.11
 0
 204.72
 0
 0
 0
 13.81

SW MO DRUG TASK

FORCE \$186,956 116.16 0 0 0.95 0 0 0 0

QTRS 1 - 4, 2012 PSUEDO-/EPHED-VALUE OF DRUGS MARIJUANA COCAINE CRACK METH HEROIN LSD PCP ECSTASY RINE SEIZED OUNCES OUNCES OUNCES OUNCES OUNCES OUNCES OUNCES OUNCES OUNCES

TOTAL TOTAL TOTAL TOTAL TOTAL TOTAL TOTAL TOTAL TOTAL TOTAL

DRUG TASK FORCE

CLAY COUNTY DRUG

 TASK FORCE
 \$159,839
 107.41
 0.07
 3.57
 0.73
 0
 0
 0
 0
 0
 0
 0
 0
 0
 0
 0
 0
 0
 0
 0
 0
 0
 0
 0
 0
 0
 0
 0
 0
 0
 0
 0
 0
 0
 0
 0
 0
 0
 0
 0
 0
 0
 0
 0
 0
 0
 0
 0
 0
 0
 0
 0
 0
 0
 0
 0
 0
 0
 0
 0
 0
 0
 0
 0
 0
 0
 0
 0
 0
 0
 0
 0
 0
 0
 0
 0
 0
 0
 0
 0
 0
 0
 0
 0
 0
 0
 0
 0
 0
 0
 0
 0
 0
 0
 0
 0
 0
 0
 0
 0
 0
 0
 0
 0
 <t

NE MO NARCOTICS

 TASK FORCE
 \$26,890
 11.16
 0.03
 0.03
 2.48
 0.10
 0
 0
 0
 0
 0
 0
 0
 0
 0
 0
 0
 0
 0
 0
 0
 0
 0
 0
 0
 0
 0
 0
 0
 0
 0
 0
 0
 0
 0
 0
 0
 0
 0
 0
 0
 0
 0
 0
 0
 0
 0
 0
 0
 0
 0
 0
 0
 0
 0
 0
 0
 0
 0
 0
 0
 0
 0
 0
 0
 0
 0
 0
 0
 0
 0
 0
 0
 0
 0
 0
 0
 0
 0
 0
 0
 0
 0
 0
 0
 0
 0
 0
 0
 0
 0
 0
 0
 0
 0
 0
 0
 0
 0
 0
 0
 0
 0
 0
 <

 BOOTHEEL DRUG TASK

 FORCE
 \$19,690
 199.06
 18.05
 0.89
 3.14
 0
 0
 0
 0.75

 PLATTE CO MULTIJUR

 ENF GRP
 \$142,951
 1,140.15
 3.23
 1.53
 6.32
 0
 0
 0
 0

SE MISSOURI DRUG TASK FORCE \$2,557,989 878.01 708.27 3.81 16.94 0.50 0 0.04 2.05

ST CHARLES CO REG.

DRUG TASK FORCE \$2,866,033 15,087.74 181.36 4.70 54.44 1.63 7.00 0 0.35 0

STL CO MULTIJUR

DRUG TASK FORCE \$1,339,520 51,866.66 1190.67 13.90 138.12 12.37 0 300.00 16.27 2.64

QTRS 1 - 4, 2012 PSUEDO-/EPHED-VALUE OF DRUGS MARIJUANA COCAINE CRACK METH HEROIN LSD PCP ECSTASY RINE SEIZED OUNCES OUNCES OUNCES OUNCES OUNCES OUNCES OUNCES OUNCES OUNCES

TOTAL TOTAL TOTAL TOTAL TOTAL TOTAL TOTAL TOTAL TOTAL TOTAL

DRUG TASK FORCE

METRO MULTIJUR

UNDRCVR DRUG PROG. STL CITY \$298,859 932.71 0.74 7.93 5.82 7.69 0 0 0 0

N MO DRUG TASK

FORCE-ADAIR CO \$157,600 2,560.92 0.91 0.28 5.12 0 4.00 0 0 0

S CENTRAL DRUG

 TASK FORCE-WEST

 PLAINS CITY
 \$171,584
 130.94
 0
 0
 83.54
 0.08
 0
 0
 0.04

EAST CENTRAL DRUG

 TASK FORCE
 \$115,590
 1,644.77
 0
 0.05
 1.15
 0.17
 0
 0
 0.35

MID-MO MULTIJUR

DRUG TASK FORCE \$4,618,000 2,887.87 0 0 225.00 0.20 0.21 0 0 0

NITRO-GRUNDY TF \$90,700 2,401.29 0 0 10.61 0 0 0 0 0

FRANKLIN UNION TF \$440,106 347.56 705.43 0 9.71 0.31 0 0 7.46

QTRS 1 - 4, 2012

PSUEDO-

/EPHED-VALUE OF DRUGS MARIJUANA COCAINE CRACK METH HEROIN LSD PCP ECSTASY RINE SEIZED OUNCES OUNCES OUNCES OUNCES OUNCES OUNCES OUNCES OUNCES

TOTAL TOTAL TOTAL TOTAL TOTAL TOTAL TOTAL TOTAL TOTAL TOTAL

DRUG TASK FORCE

CNET - BATES CO

SHERIFF \$381,264 730.11 0 0 43.52 0 0 0 0 0

STATEWIDE TOTAL \$54,643,359 190,601.74 4566.17 54.84 37294.8 255.38 27.41 494.70 18.25 49.17

QTRS 1 - 4, 2012 ANHYDR-OUS OTHER AMM. DRUGS OUNCES OUNCES

TOTAL TOTAL

DRUG TASK FORCE

MUNICIPAL ENF GRP AGAINST DRUG ABUSE BRIDGETON 0 0

BUCHANAN CO DRUG STRIKE FORCE 0 27.91

LAKE AREA NARCOTICS ENF GRP 0 5.04

COMBINED OZARKS MULTIJUR ENF TEAM-GREENE CO 0 130.38

JACKSON CO MULTIJUR DRUG TASK FORCE 0 10.58

JASPER CO DRUG TASK FORCE 0 160.00

QTRS 1 - 4, 2012 ANHYDR-OUS OTHER AMM. DRUGS OUNCES OUNCES

TOTAL TOTAL

DRUG TASK FORCE

NARC. ACTIVITIES REDCTN. COALTN.-JEFFERSON CO 4368.00 0

KC MULTIJUR DRUG

 TASK FORCE
 0 3422.38

LAFAYETTE CO

NARCOTICS UNIT 0 0

MID-MO UNIFIED STRIKE TEAM/NARC GRP 0 17.26

MINERAL AREA DRUG TASK FORCE 0 0

SW MO DRUG TASK FORCE 0 0.08

QTRS 1 - 4, 2012 ANHYDR-OUS OTHER AMM. DRUGS OUNCES OUNCES

TOTAL TOTAL

DRUG TASK FORCE

CLAY COUNTY DRUG TASK FORCE 0 31.90

NE MO NARCOTICS

TASK FORCE029.79

BOOTHEEL DRUG TASK FORCE 0 1.44

PLATTE CO MULTIJUR ENF GRP 0 3.53

SE MISSOURI DRUG TASK FORCE 0 19.38

ST CHARLES CO REG. DRUG TASK FORCE 0 437.00

STL CO MULTIJUR

DRUG TASK FORCE 0 327.75

QTRS 1 - 4, 2012 ANHYDR-OUS OTHER AMM. DRUGS OUNCES OUNCES

TOTAL TOTAL

DRUG TASK FORCE

METRO MULTIJUR UNDRCVR DRUG PROG.

STL CITY 0 19.14

N MO DRUG TASK FORCE-ADAIR CO 0 0

S CENTRAL DRUG TASK FORCE-WEST PLAINS CITY 0 1792.82

EAST CENTRAL DRUG TASK FORCE 0 2.00

MID-MO MULTIJUR DRUG TASK FORCE 1280.00 14.63

NITRO-GRUNDY TF 0 0

FRANKLIN UNION TF 0 161.05

QTRS 1 - 4, 2012 ANHYDR-OUS OTHER AMM. DRUGS OUNCES OUNCES

TOTAL TOTAL

DRUG TASK FORCE

CNET - BATES CO SHERIFF 0 0

STATEWIDE TOTAL 5648.00 6614.06

QTRS 1 - 4, 2012 ANHYDR-PSUEDO- OUS /EPHED- AMMONI- OTHER MARIJUANA COCAINE CRACK METH HEROIN LSD PCP ECSTASY RINE A* DRUG

DOSES DOSES DOSES DOSES DOSES DOSES DOSES DOSES DOSES DOSES

DRUG TASK FORCE

MUNICIPAL ENF GR AGAINST DRUG ABI	-										
BRIDGETON	0	0	0	0	315	0	0	8	290	0	358
BUCHANAN CO DRU STRIKE FORCE	IG 0	2	0	0	103	0	0	11	0	0	677
LAKE AREA											
NARCOTICS ENF GR	Р	0	0	0	0	0	0	0	0 4	96	0 694
COMBINED OZARKS MULTIJUR ENF TEA											
GREENE CO	0	0	0	0	200	439	3	6	541	0	2863
JACKSON CO MULTIJUR DRUG TA	SK										
FORCE 0		0	0	0	0	0	0	0	0	28	
JASPER CO DRUG TASK FORCE	0	0	0	0	0	0	0	0	262	0	23
TASKTORCE	0	0	0	0	0	U	0	U	202	0	23

(Continued)

QTRS 1 - 4, 2012 ANHYDR-PSUEDO- OUS /EPHED- AMMONI- OTHER MARIJUANA COCAINE CRACK METH HEROIN LSD PCP ECSTASY RINE A* DRUG

DOSES DOSES DOSES DOSES DOSES DOSES DOSES DOSES DOSES DOSES

DRUG TASK FORCE

NARC. ACTIVITIES REDCTN. COALTN.-JEFFERSON CO 0 0 0 176 0 0 8 1394 0 3900

KC MULTIJUR DRUG

 TASK FORCE
 0
 0
 0
 0
 2
 0
 1293
 20
 0
 268

LAFAYETTE CO NARCOTICS UNIT 0 0 0 0 0 0 0 0 0 0 63

MID-MO UNIFIED

 STRIKE TEAM/NARC

 GRP
 0
 0
 0
 0
 10
 0
 0

 MINERAL AREA DRUG

 TASK FORCE
 0
 0
 0
 0
 0
 15
 113

SW MO DRUG TASK FORCE 0 0 0 0 1004 0 0 50 108 0 3667

(Continued)

QTRS 1 - 4, 2012 ANHYDR-PSUEDO- OUS /EPHED- AMMONI- OTHER MARIJUANA COCAINE CRACK METH HEROIN LSD PCP ECSTASY RINE A* DRUG

DOSES DOSES DOSES DOSES DOSES DOSES DOSES DOSES DOSES DOSES

DRUG TASK FORCE

 CLAY COUNTY DRUG

 TASK FORCE
 0
 0
 0
 0
 0
 0
 0
 24

NE MO NARCOTICS TASK FORCE 0 0 0 0 0 0 0 0 0 0 22

 BOOTHEEL DRUG TASK

 FORCE
 0
 0
 0
 0
 0
 0
 613

 PLATTE CO MULTIJUR

 ENF GRP
 0
 0
 0
 0
 0
 0
 1663

SE MISSOURI DRUG TASK FORCE 0 0 0 0 14 6 0 1 0 0 15674

 ST CHARLES CO REG.

 DRUG TASK FORCE
 0
 0
 0
 915
 14
 0
 25
 0
 1
 234

(Continued)

QTRS 1 - 4, 2012 ANHYDR-PSUEDO- OUS /EPHED- AMMONI- OTHER MARIJUANA COCAINE CRACK METH HEROIN LSD PCP ECSTASY RINE A* DRUG

DOSES DOSES DOSES DOSES DOSES DOSES DOSES DOSES DOSES DOSES

DRUG TASK FORCE

STL CO MULTIJUR DRUG TASK FORCE		0	0	0	0	0	0	0	27	24	0	54	
METRO MULTIJUR UNDRCVR DRUG PF STL CITY	ROG. 0	0	0	0	488	0	0	1022	0	0	523		
N MO DRUG TASK FORCE-ADAIR CO		0	0	0	0	0	0	0	0	0	0 50	08	
S CENTRAL DRUG TASK FORCE-WEST PLAINS CITY	0	0	0	0	0	0	0	0	1074	0	149		
EAST CENTRAL DR TASK FORCE	UG 0	0	0	() 0	0	0	0	0	0	257		
MID-MO MULTIJUR DRUG TASK FORCE		0	0	0	0	216	0	0	0	65	0	123	

(Continued)

QTRS 1 - 4, 2012 ANHYDR-PSUEDO- OUS /EPHED- AMMONI- OTHER MARIJUANA COCAINE CRACK METH HEROIN LSD PCP ECSTASY RINE A* DRUG

DOSES DOSES DOSES DOSES DOSES DOSES DOSES DOSES DOSES DOSES

DRUG TASK FORCE

NITRO-GRUNDY TI	7	0	0	0	0	0	0	0	0	0	0	18	
FRANKLIN UNION	TF	0	0	0	0	0	0	0	0	200	0	432	
CNET - BATES CO SHERIFF	0	1	0 () 7	7	0	0	0	0	0 5	93		
STATEWIDE TOTA	L	0	3	0	0	3508	46	13	3 24	61 4	4474	15 3	33539

Attachment B

Criminal Laboratories State-Funded MCLUP Projects FY12 Summary Report

TABLE 1 COMPLETION STATUS OF CASES DURING REPORTING PERIOD BY CRIME LABORATORY

QTRS 1 - 4, FY 2012 CASES COMPLETED (Cumulative TOTAL ACTIVE Totals) QTRS 1- CASES PENDING CASES 4 (4th Quarter) (4th Quarter)

CASES ROW % CASES ROW % CASES ROW %

CRIME LABORATORY

KCPD LAB RESPONSE 8277 60	0.6 5387 39.4	13664 100.0
ST. LOUIS CO CRIME LAB 7758	55.0 4170 35.0	11928 100.0
ST. LOUIS METRO POLICE LAB 1194	7 71.0 4886	29.0 16833 100.0
MSHP TECHNICAL LAB 9307	78.7 2520 21.3	11827 100.0
MSHP TROOP B SATELLITE LAB 155	51 75.0 518	25.0 2069 100.0
MSHP TROOP C SATELLITE LAB 233	32 83.7 454	16.3 2786 100.0
MSHP TROOP D SATELLITE LAB 79	14 81.7 1771	18.3 9685 100.0
MSHP TROOP D CARTHAGE LAB 23	506 84.9 444	15.1 2950 100.0
MSHP TROOP E SATELLITE LAB 463	35 74.5 1589	25.5 6224 100.0

TABLE 1 COMPLETION STATUS OF CASES DURING REPORTING PERIOD BY CRIME LABORATORY

QTRS 1 - 4, FY 2012 CASES COMPLETED (Cumulative TOTAL ACTIVE Totals) QTRS 1- CASES PENDING CASES 4 (4th Quarter) (4th Quarter)

CASES ROW % CASES ROW % CASES ROW %

CRIME LABORATORY

 MSHP TROOP G SATELLITE LAB
 1081
 85.9
 178
 14.1
 1259
 100.0

 MSHP TROOP H SATELLITE LAB
 1844
 77.8
 525
 22.2
 2369
 100.0

 ST. CHARLES COUNTY CRIME LAB
 1961
 75.6
 632
 24.4
 2593
 100.0

 INDEPENDENCE REG. CRIME LAB
 1601
 87.1
 237
 12.9
 1838
 100.0

 STATEWIDE TOTAL
 62714
 72.9
 23311
 27.1
 86025
 100.0

TABLE 2 DRUG TEST STATUS OF CASE EXAMINATIONS BY CRIME LABORATORY

QTRS 1 - 4, FY DRUG TESTS NOT DRUGS NOT DRUGS 2012 COMPLETED EXAMS REQUESTED IDENTIFIED IDENTIFIED

CASES ROW % CASES ROW % CASES ROW % CASES ROW %

CRIME LABORATORY

KCPD LAB RESPONSE 8277 100.0 6648 80.3 46 0.6 1583 19.1

ST. LOUIS CO CRIME

LAB 7758 100.0 4532 58.4 234 3.0 2945 38.0

ST. LOUIS METRO

POLICE LAB 11947 100.0 7650 64.0 214 1.8 4083 34.2

MSHP TECHNICAL LAB 9307 100.0 5585 60.0 290 3.1 3432 36.9

MSHP TROOP B

SATELLITE LAB 1551 100.0 130 8.4 148 9.5 1273 82.1

MSHP TROOP C

SATELLITE LAB 2332 100.0 10 0.4 177 7.6 2185 93.7

MSHP TROOP D

SATELLITE LAB 7914 100.0 4079 51.5 385 4.9 3450 43.6

TABLE 2 DRUG TEST STATUS OF CASE EXAMINATIONS BY CRIME LABORATORY

QTRS 1 - 4, FY DRUG TESTS NOT DRUGS NOT DRUGS 2012 COMPLETED EXAMS REQUESTED IDENTIFIED IDENTIFIED

CASES ROW % CASES ROW % CASES ROW % CASES ROW %

CRIME LABORATORY

 MSHP TROOP D
CARTHAGE LAB
 2506
 100.0
 783
 31.2
 137
 5.5
 1586
 63.3

 MSHP TROOP E
SATELLITE LAB
 4635
 100.0
 2584
 55.7
 155
 3.3
 1896
 40.9

 MSHP TROOP G
SATELLITE LAB
 1081
 100.0
 0
 0.0
 96
 8.9
 985
 91.1

 MSHP TROOP H
SATELLITE LAB
 1844
 100.0
 504
 27.3
 142
 7.7
 1198
 65.0

 ST. CHARLES COUNTY
CRIME LAB
 1961
 100.0
 509
 26.0
 127
 6.5
 1325
 67.6

INDEPENDENCE REG.

CRIME LAB 1601 100.0 741 46.3 16 1.0 844 52.7

TABLE 2 DRUG TEST STATUS OF CASE EXAMINATIONS BY CRIME LABORATORY

QTRS 1 - 4, FY DRUG TESTS NOT DRUGS NOT DRUGS 2012 COMPLETED EXAMS REQUESTED IDENTIFIED IDENTIFIED

CASES ROW % CASES ROW % CASES ROW % CASES ROW %

STATEWIDE TOTAL 62714 100.0 33755 53.8 2167 3.5 26785 42.7

QTRS 1 - 4, FY OTHER 2012 METH FINAL METH PRODUCT & CLAN PRODUCT METH PRECURSORS PRECURSORS LSD PCP LAB CASES COL % CASES COL % CASES COL % CASES COL % CASES CRIME LABORATORY KCPD LAB RESPONSE 1 0.2 1 1.2 6 1.6 0 * 0 0.0 0 ST. LOUIS CO CRIME LAB 30 6.7 14 17.1 15 4.0 0 * 1 100.0 0 ST. LOUIS METRO POLICE LAB 0 0.0 0 0.0 0 0.0 0 * 0 0.0 0 MSHP TECHNICAL LAB 82 18.3 18 22.0 81 21.7 0 * 0 0.0 0 MSHP TROOP B SATELLITE LAB 3 0.7 1 1.2 17 4.5 0 * 0 0.0 0 MSHP TROOP C SATELLITE LAB 146 32.7 15 18.3 82 21.9 0 * 0 0.0 0 MSHP TROOP D 55 12.3 8 9.8 57 15.2 0 * 0 0.0 0 SATELLITE LAB

QTRS 1 - 4, FY OTHER 2012 METH FINAL METH PRODUCT & CLAN PRODUCT METH PRECURSORS PRECURSORS LSD PCP LAB CASES COL % CASES CRIME LABORATORY MSHP TROOP D CARTHAGE LAB 33 7.4 8 9.8 59 15.8 0 * 0 0.0 0 MSHP TROOP E SATELLITE LAB 33 7.4 8 9.8 10 2.7 0 * 0 0.0 0 MSHP TROOP G 29 6.5 6 7.3 14 3.7 0 * 0 0.0 0 SATELLITE LAB MSHP TROOP H SATELLITE LAB 0 0.0 0 0.0 1 0.3 0 * 0 0.0 0 ST. CHARLES COUNTY CRIME LAB 34 7.6 1 1.2 30 8.0 0 * 0 0.0 0

QTRS 1 - 4, FY OTHER 2012 METH FINAL METH PRODUCT & CLAN PRODUCT METH PRECURSORS PRECURSORS LSD PCP LAB CASES COL % CASES COL % CASES COL % CASES COL % CASES

CRIME LABORATORY

INDEPENDENCE REG.

CRIME LAB 1 0.2 2 2.4 2 0.5 0 * 0 0.0 1

STATEWIDE TOTAL 447 100.0 82 100.0 374 100.0 0 * 1 100.0 1

QTRS 1 - 4, FY OTHER 2012 CLAN LAB

COL %

CRIME LABORATORY

KCPD LAB RESPONSE 0.0

ST. LOUIS CO CRIME LAB 0.0

ST. LOUIS METRO POLICE LAB 0.0

MSHP TECHNICAL LAB 0.0

MSHP TROOP B SATELLITE LAB 0.0

MSHP TROOP C

SATELLITE LAB 0.0

MSHP TROOP D SATELLITE LAB 0.0

QTRS 1 - 4, FY OTHER 2012 CLAN LAB

COL %

CRIME LABORATORY

MSHP TROOP D CARTHAGE LAB 0.0

MSHP TROOP E

SATELLITE LAB 0.0

MSHP TROOP G SATELLITE LAB 0.0

MSHP TROOP H

SATELLITE LAB 0.0

ST. CHARLES COUNTY CRIME LAB 0.0

QTRS 1 - 4, FY OTHER 2012 CLAN LAB

COL %

CRIME LABORATORY

INDEPENDENCE REG. CRIME LAB 100.0

STATEWIDE TOTAL 100.0

TABLE 4 DRUGS IDENTIFIED IN CASES NOT INVOLVING CLAN LABS BY CRIME LABORATORY

QTRS 1 - 4, FY MARIJUANA COCAINE CRACK METH HEROIN/OPIATE LSD PCP 2012 CASES COL % CASES CRIME LABORATORY KCPD LAB RESPONSE 425 4.3 158 15.5 480 19.3 382 6.5 80 1.3 0 0.0 113 ST. LOUIS CO CRIME LAB 1067 10.7 80 7.8 268 10.8 138 2.4 610 10.0 19 34.5 6 ST. LOUIS METRO POLICE LAB 1694 16.9 140 13.7 901 36.3 67 1.1 1613 26.5 0 0.0 41 MSHP TECHNICAL LAB 1227 12.3 159 15.6 174 7.0 1089 18.6 725 11.9 7 12.7 8 MSHP TROOP B SATELLITE LAB 639 6.4 95 9.3 106 4.3 242 4.1 202 3.3 2 3.6 6 MSHP TROOP C SATELLITE LAB 732 7.3 41 4.0 26 1.0 400 6.8 706 11.6 6 10.9 0 MSHP TROOP D 1061 10.6 62 6.1 82 3.3 1537 26.2 725 11.9 0 0.0 0 SATELLITE LAB MSHP TROOP D $620 \quad 6.2 \quad 33 \quad 3.2 \quad 45 \quad 1.8 \quad 559 \quad 9.5 \quad 243 \quad 4.0 \quad 1 \quad 1.8 \quad 2$ CARTHAGE LAB

TABLE 4 DRUGS IDENTIFIED IN CASES NOT INVOLVING CLAN LABS BY CRIME LABORATORY

QTRS 1 - 4, FY MARIJUANA COCAINE CRACK METH HEROIN/OPIATE LSD PCP 2012 CASES COL % CASES CRIME LABORATORY MSHP TROOP E SATELLITE LAB 906 9.1 101 9.9 243 9.8 353 6.0 285 4.7 2 3.6 0 MSHP TROOP G SATELLITE LAB 465 4.7 7 0.7 3 0.1 161 2.7 260 4.3 6 10.9 0 MSHP TROOP H SATELLITE LAB 471 4.7 50 4.9 59 2.4 389 6.6 209 3.4 0 0.0 8 ST. CHARLES COUNTY CRIME LAB 533 5.3 58 5.7 52 2.1 78 1.3 385 6.3 11 20.0 2 INDEPENDENCE REG. CRIME LAB $156 \quad 1.6 \quad 36 \quad 3.5 \quad 44 \quad 1.8 \quad 464 \quad 7.9 \quad 54 \quad 0.9 \quad 1 \quad 1.8 \quad 5$ STATEWIDE TOTAL 9996 100.0 1020 100.0 2483 100.0 5859 100.0 6097 100.0 55 100.0 191

TABLE 4 DRUGS IDENTIFIED IN CASES NOT INVOLVING CLAN LABS BY CRIME LABORATORY QTRS 1 - 4, FY PCP OTHER DRUGS 2012 COL % CASES COL % CRIME LABORATORY KCPD LAB RESPONSE 59.2 286 2.1 ST. LOUIS CO CRIME LAB 3.1 788 5.7 ST. LOUIS METRO POLICE LAB 21.5 8699 63.1 MSHP TECHNICAL LAB 4.2 694 5.0 MSHP TROOP B SATELLITE LAB 3.1 242 1.8 MSHP TROOP C SATELLITE LAB 0.0 512 3.7 MSHP TROOP D 0.0 824 6.0 SATELLITE LAB MSHP TROOP D CARTHAGE LAB 1.0 251 1.8

TABLE 4 DRUGS IDENTIFIED IN CASES NOT INVOLVING CLAN LABS BY CRIME LABORATORY QTRS 1 - 4, FY PCP OTHER DRUGS 2012 COL % CASES COL % CRIME LABORATORY MSHP TROOP E SATELLITE LAB 0.0 292 2.1 MSHP TROOP G SATELLITE LAB 0.0 327 2.4 MSHP TROOP H SATELLITE LAB 4.2 194 1.4 ST. CHARLES COUNTY CRIME LAB 1.0 562 4.1 INDEPENDENCE REG. 2.6 124 0.9 CRIME LAB

STATEWIDE TOTAL 100.0 13795 100.0

TABLE 5 AVERAGE DRUG CASE PROCESSING TIME BY CRIME LABORATORY QTRS 1 - 4, FY 2012 STATEWIDE AVERAGE IS WEIGHTED BY THE NUMBER OF CASES OF EACH LABORATORY

AVERAGE PROCESSING

LABID TIME - DAYS

KCPD LAB RESPONSE 67.3

ST. LOUIS CO CRIME LAB 257.7

ST. LOUIS METRO POLICE LAB 7.3

MSHP TECHNICAL LAB 130.6

MSHP TROOP B SATELLITE LAB 119.9

MSHP TROOP C SATELLITE LAB 144.8

MSHP TROOP D SATELLITE LAB 54.0

MSHP TROOP D CARTHAGE LAB 59.9

MSHP TROOP E SATELLITE LAB 160.2

MSHP TROOP E SATELLITE LAB 106.6

MSHP TROOP G SATELLITE LAB 134.5

MSHP TROOP H SATELLITE LAB 124.3

ST. CHARLES COUNTY CRIME LAB 54.5

TABLE 5 AVERAGE DRUG CASE PROCESSING TIME BY CRIME LABORATORY QTRS 1 - 4, FY 2012 STATEWIDE AVERAGE IS WEIGHTED BY THE NUMBER OF CASES OF EACH LABORATORY

AVERAGE PROCESSING LABID TIME - DAYS

INDEPENDENCE REG. CRIME LAB 114.7

TABLE 6 IDENTIFICATION OF NEW ILLICIT DRUGS BY CRIME LABORATORY

QTRS 1 - 4, FY TOTAL NEW 2012 ILLICIT DRUG CASES

TOTAL COL %

LABID

KCPD LAB RESPONSE 9 14.8

ST. LOUIS CO CRIME

LAB 12 19.7

ST. LOUIS METRO POLICE LAB 0 0.0

MSHP TECHNICAL LAB 0 0.0

MSHP TROOP B SATELLITE LAB 0 0.0

MSHP TROOP C

SATELLITE LAB 0 0.0

MSHP TROOP D

SATELLITE LAB 0 0.0

(Continued)

TABLE 6 IDENTIFICATION OF NEW ILLICIT DRUGS BY CRIME LABORATORY QTRS 1 - 4, FY TOTAL NEW 2012 ILLICIT DRUG CASES

TOTAL COL %

LABID

MSHP TROOP D CARTHAGE LAB 0 0.0

MSHP TROOP E SATELLITE LAB 0 0.0

MSHP TROOP G SATELLITE LAB 0 0.0

MSHP TROOP H SATELLITE LAB 0 0.0

ST. CHARLES COUNTY CRIME LAB 29 47.5

INDEPENDENCE REG. CRIME LAB 11 18.0

TABLE 6 IDENTIFICATION OF NEW ILLICIT DRUGS BY CRIME LABORATORY

QTRS 1 - 4, FY TOTAL NEW 2012 ILLICIT DRUG CASES

TOTAL COL %

STATEWIDE TOTAL 61 100.0

TABLE 7

IDENTIFICATION OF RESURGENT ILLICIT DRUGS BY CRIME LABORATORY

QTRS 1 - 4, FY TOTAL RESURGENT 2012 ILLICIT DRUG CASES

TOTAL COL %

LABID

KCPD LAB RESPONSE 0 0.0

ST. LOUIS CO CRIME LAB 0 0.0

ST. LOUIS METRO POLICE LAB 0 0.0

MSHP TECHNICAL LAB 0 0.0

MSHP TROOP B

SATELLITE LAB 0 0.0

MSHP TROOP C SATELLITE LAB 0 0.0

MSHP TROOP D SATELLITE LAB 0 0.0

(Continued)

TABLE 7

IDENTIFICATION OF RESURGENT ILLICIT DRUGS BY CRIME LABORATORY

QTRS 1 - 4, FY TOTAL RESURGENT 2012 ILLICIT DRUG CASES

TOTAL COL %

LABID

MSHP TROOP D CARTHAGE LAB 0 0.0

MSHP TROOP E SATELLITE LAB 0 0.0

MSHP TROOP G SATELLITE LAB 0 0.0

MSHP TROOP H SATELLITE LAB 0 0.0

ST. CHARLES COUNTY CRIME LAB 48 100.0

INDEPENDENCE REG.

CRIME LAB 0 0.0

TABLE 7 IDENTIFICATION OF RESURGENT ILLICIT DRUGS BY CRIME LABORATORY

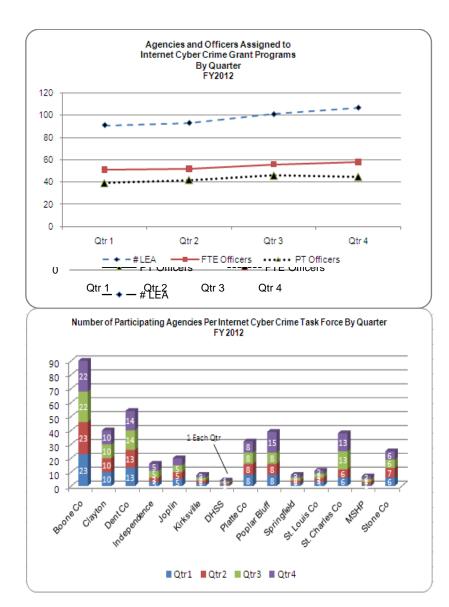
QTRS 1 - 4, FY TOTAL RESURGENT 2012 ILLICIT DRUG CASES

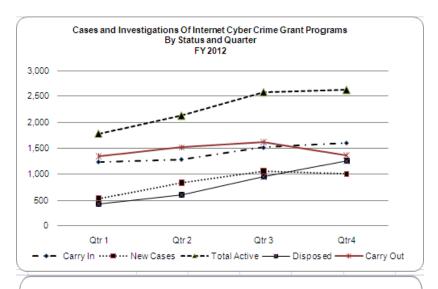
TOTAL COL %

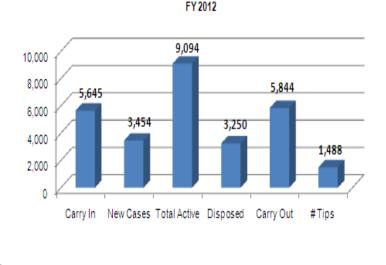
STATEWIDE TOTAL 48 100.0

Attachment C

Multi-Jurisdictional Cyber Crime Task Forces FY12 Summary Report







Cases and Investigations Of Internet Cyber Crime Grant Programs By Status FY 2012

